2011 HOUSE APPROPRIATIONS

HB 1009

2011 HOUSE STANDING COMMITTEE MINUTES

House Appropriations Education and Environment Division Sakakawea Room, State Capitol

HB 1009 1/26/11 13417

Conference Committee

Committee Clerk Signature Mucht Trackelt

Explanation or reason for introduction of bill/resolution:

A BILL for an Act to provide an appropriation for defraying the expenses of the state fair association.

Minutes:

You may make reference to "attached testimony."

Chairman Skarphol: Called the committee to order to hear HB 1009. Rep. Dosch and Rep. Monson are in other committee hearings.

Roxanne Woeste, Legislative Council: See attachment 1, vacant FTE report. This is all positions for government agencies, not just general fund positions, excluding higher education institutions.

Gary Knell, Chairman, State Fair Board: We had a very successful fair, thanks in no small part to our new grandstand, unveiled this past summer. Introduced board members present.

Renae Korslien, General Manager of the State Fair: See attachment 2.

Chairman Skarphol: What is the split on the bathrooms?

Korslien: 100 for women and 60 for men.

Chairman Skarphol: \$105,000 per year, for \$210,000 total bond payment this biennium?

Korslien: Yes. Continued testimony from attachment 2.

Chairman Skarphol: Are you referring to asphalt on the fairgrounds itself or on the parking

lots?

Korslien: No, not the parking lot, that is gravel, and we don't want to asphalt that.

Rep. Williams: Previously you got \$487,000 and now you are asking for \$520,000 for premiums. Why the increase?

House Appropriations Education and Environment Division HB 1009 1/26/11 Page 2

Korslien: The number of exhibits. If you increased every exhibit \$1, that is \$44,000 right there. But what's one dollar? So it's higher to keep the incentive there and get those high numbers in the exhibits.

Chairman Skarphol: Further questions? We'll invite other testimony.

Wyatt Bachmeier, FFA member: Offered testimony in support, see attachment 3.

Kristi Tonnessen, FFA member: Offered testimony in support, see attachment 4.

Morgan Costa, 4H member: Offered testimony in support, see attachment 5.

Representative Wayne Trottier, District 19: Spoke in support. The state fair is a family event where the youth of ND can display their talents and hard work. As in the 4H pledge, they are dedicating their hands, hearts, heads, health, and lives.

Chairman Skarphol: Any further testimony?

Rep. Williams: We spent a lot of time on this grandstand last session, we threw in 15 million roughly, where did the extra \$3 million in funds come from?

Chairman Skarphol: That was a local match, if they could raise it.

Rep. Williams: Did you raise the 3?

Korslien: We did not raise it, we took some out of our operating funds and did a lot of cutting to build the grandstand with what we got. The \$200,000 bonding was for adding an extra room to the State Fair Center. The legislature said in the past they wouldn't appropriate the money for the addition, but if State Fair borrowed it they would help with the payments. Today it is named 4H Hall. The total due is now about \$300,000 per year, and we're asking for help with \$105,000 a year. December 2011 is the final payment.

Additional written testimony from L. John MacMartin, not present, was handed out, see attachment 6.

Chairman Skarphol: Does anyone else wish to comment on 1009? We'll close the hearing on HB 1009.

2011 HOUSE STANDING COMMITTEE MINUTES

House Appropriations Education and Environment Division Sakakawea Room, State Capitol

HB 1009 January 28, 2011 **13598, 13601**

Conference Committee

	5 00mm			
Committee Clerk Signature	frile			
Explanation or reason for introduction of bill/resolution:				
Discussion of State Fair appropriations				
Minutes:	Attachment # 1			

Chairman Skarphol: All members are present confirmed by clerk. Called the committee to order to discuss HB 1009, State Fair to discuss questions committee has regarding the reserve.

Ranae Korslien, General Manager: Provided testimony regarding the money in reserve, See Attachment # 1 and referring to the folder from the Jan. 26 testimony, Attachment 1. The question is why would we be carrying \$2.8M and asking for more money. In order for us to book about \$2M in acts, if you go to any other place, you have to pay for those acts when you sign then and we usually try to sign them in December or January and because we have had money in reserves, we honestly don't pay them until the day of the show. However, we have got to have the money and even last year there was another venue that tried to put on a concert in our area, none of those bands got paid. It makes tough for our reputation. So we need to have that money in reserve to go ahead and do that. Regarding the second part on attachment #1, we have room for lots of new repair and asphalt, but we're not asphalting our big parking lot.

Rep. Monson: you are going to put this new asphalt in the area where the rides are? **Korslien:** in our machinery row, every spring it boils up different places and we have to cut out big chunks of asphalt and relay it. We also have some down behind the carnival line (referred to pictures from Jan. 26 testimony). It's not a long road of asphalt; it's pieces we have to cut out and fix.

Rep. Monson: sometimes there are tents out there where the machinery go and they just pound their stakes into the asphalt. Is that where you are looking at replacing some of this asphalt?

Korslien: it is, but it really isn't in the tent area. The asphalt has been there since the 70s and with all the driving over the years, it is boiling up in some areas. Each year after the fair, we go in the tent area and fill the holes to save on our asphalt.

Chairman Skarphol: is it the same area or does it move?

House Appropriations Education and Environment Division HB 1009 1/28/11 Page 2

Korslien: it's all over. Hopefully we can do some behind the carnival area, back in the camping area and closer to the handicap area. Emphasizes the list of capital improvements on attachment # 1

Rep. Martinson: Explained the legislative process in appropriations where the department's budget is overviewed and an informal discussion takes place about the numbers. Then later the department head or representative is asked to come back and amendments are discussed. We were having a hard time yesterday. You do have \$2.8M in the bank. Do you expect to be at some where you are just self sustaining; that you will be able to operate the fair and you'll have some reserves and you might come down here once in awhile if you have a bad year, but eventually the State Fair will have a revolving fund and you'll be able to fund your fair.

Korslien: Yes, if we are really that rich but like most we will have a vision to fix something up. There are a few that are knocking at our door to be building a new barn and we're not there yet.

Rep. Martinson: \$2.8M seems like a lot of money

Korslien: you don't guarantee somebody \$2M to come and sing for you for 90 minutes.

Chairman Skarphol: You are up by \$1.1M over the year before. Do you attribute the cash flow to the new Grandstand and should you anticipate that kind of revenue continuing?

Korslien: Yes, we hope so. The expenses have also gone up and I will be putting a few more dollars into the acts alone. In addition to the acts, it's the sound and lights. It's like \$42,000 for the guys to hang up lights for the performers to sing in. Our total budget fir fair is \$6.9M.

Chairman Skarphol: So the capital improvements that you have on this sheet for 663, that's the total of the five items below?

Korslien: Yes. A correction I need to make is that the other day I said the bond payment would be paid off in December 2011. At the time we had \$2.8M, we also had a bond due of \$638,000 (pg 17 in the yellow).

Rep. Martinson: Do you have rain insurance? When you insure a concert, like KISS, and you paid them a lot of money, are you just insuring for what you guaranteed them or do you get loss of profit?

Korslien: We get rain insurance on only what we pay that performer. I don't' buy rain insurance on all the acts, because I can't afford it. Rain insurance is 10% of whatever the act is. I only insure from 3 pm to 9 pm for 20 hundreds and it's \$70,000.

Rep. Martinson: so really, your KISS was not 714, it was 784.

Korslien: Yeah, it's more than that because if I put their portion of the sound and lights, ticket sellers, ushers, it's a lot more than that dollar amount.

Rep. Martinson: is that the only thing you are insuring for, you don't insure for the gate or for the concessions...is that possible?

Korslien: I would imagine for that high rate.

Rep. Monson: You mentioned it takes \$45,000 to hang up the lights and microphones and you have to take them down. Is that the labor? Is that to buy the lights so they're yours? **Korslien:** that's to get to use the lights. It's a sound and light company that will bring those fixtures in for the 9 days of fair. Each artist sends us a rider about this about the kind of light they want, they kind of sound they want.

House Appropriations Education and Environment Division HB 1009 1/28/11 Page 3

Chairman Skarphol: so the 42 is an accumulative number for all the acts?

Korslien: Yes, that's on the main stage. Fortunately the Minot Air Force base does a lot of labor for us at the gates during fair or we couldn't find the amount of people we need.

Rep. Williams: the \$70,000 is an insurance policy and it covers what?

Korslien: it will cover from 3-9 pm on whatever day the act is performing because we figured if it rains a quarter of an inch during any of that time, we are done. What if it rained a quarter of an inch at 3 pm and we got KISS to go on at 8 pm, we win double bonus. It's never happened. Last year on Friday, it rained and drizzled all day, but it didn't rain and drizzle during those hours for 25%, but the act went on. Last year it got so muddy with that Friday night that we couldn't get the big semis around and had to pull the buses around the other side.

Rep. Monson: Where do you get this insurance?

Korslien: I actually bid it so that I can try and get a better price on it. Sometimes I have gotten it down to 7% but the one that is my lowest price has been all weather insurance. Those insurance companies are at every one of our conventions, wanting the business.

Chairman Skarphol: you spent roughly \$185,000 to insure...you didn't insure them all. Which ones did you insure?

Korslien: I only insure KISS and Brooks and Dunn.

Chairman Skarphol: so about \$120,000.

Rep. Martinson: Is it all about the show?

Korslien: It is. Provided an example of how costly these acts can be for big name performers to come i.e. Kenny Rogers. Now we pay \$85,000 for the opening acts.

Chairman Skarphol: is there another bill out there related to the State Fair that is asking for an appropriation? There was a rumor out there that, that was a bill out there requesting money for a new roof?

Korslien: Just those additional funds that I ask for such as asking for a new roof and asphalt. This is the only bill we have.

Chairman Skarphol closed the hearing on HB 1009

Resumed discussion: Job #13601

Rep. Monson: I move that we have a Do Pass as the budget is presented on HB 1009. It would be an increase of \$32,850 of general fund money to go toward premiums and prizes to go to the 4 H and FFA kids.

Chairman Skarphol: we have a motion for a Do Pass. Do we have a second?

Rep.Hawken: I second

Chairman Skarphol: we have a second. Is there committee discussion?

Rep. Williams: Rep. Monson, are you talking about 697? What are we cutting?

Vice Chairman Hawken: Nothing.

House Appropriations Education and Environment Division HB 1009

1/28/11

Page 4

Rep. Monson: The total general fund expenditure would be \$697,150...no, that's their base level. We would be adding \$32,850 from last biennium. The new appropriation would be \$730,000.

Rep. Williams: We are basically passing the Governor's budget recommendation?

Chairman Skarphol: With Rep. Monson's motion, we would be. There has been some suggestion that we shouldn't give them the new premium dollars of \$32,850. Do we need to be giving them more money?

Rep. Martinson: I support this motion.

Rep. Dosch: I feel we need to take out the \$32,850. We just gave them \$15M to build a brand new stadium and now we are increasing their budget some more. I would like to make a friendly amendment for us to take out that \$32,850.

Rep. Williams: I agree, I don't think this will hurt them at all when they have a reserve like that.

Rep. Monson: I can't disagree, it is going to kids but they have a lot of money in this budget and it is a place to save \$32,000. I don't have a strong feeling one way or another.

Rep. Williams: It's a token amount, but if they are sincere on this, I think they have the room in their own purse to come up with it.

Chairman Skarphol: How do you want to handle this? We have a motion and a second on the floor?

Rep.Hawken: If we don't put the money here we could put it in the 4H camp. That could lessen the impact on not providing this, because it could be viewed as taking money from the kids.

Chairman Skarphol: what you are suggesting is that we should make it a point if we wanted to remove this money; we redirect it toward the 4 H camp at Washburn to repair their facility. Is that what you are suggesting?

Rep. Hawken: Yes. The reason I supported this was because of where it was going.

Rep. Dosch: It's a good scenario, but I think we need a little thicker skin than that, not that we need justification for not increasing their budget after giving them \$15M.

Rep. Williams: Last year we spent a long time on this \$15M for the grand stand. In lieu of the past and their budget, rather than vote on it would Rep. Monson and the second be willing to withdraw the motion and go without the \$32,850?

Chairman Skarphol: Obviously this subcommittee can put it in the big committee and there can be further discussion before it goes to the floor. However the recommendation out of this one should sail through the full committee I would assume.

Rep Martinson: why don't we just hold this one for a day or two?

Rep. Monson: I'll just withdraw my motion

Chairman Skarphol adjourned hearing on 1009

2011 HOUSE STANDING COMMITTEE MINUTES

House Appropriations Education and Environment Division Sakakawea Room. State Capitol

HB 1009 1/27/11 13575

Conference	Committee
------------	-----------

1 Stanning

Committee Clerk Signature

Explanation or reason for introduction of bill/resolution:

Minutes: (33:14)

You may make reference to "attached testimony."

Chairman Skarphol: Discussion of HB 1009, the State Fair continues. Addressing Roxanne Woeste, Legislative Council Representative. "Were you able to answer the question before these people arrived?"

Woeste: I got a hold of Ranae Korslein at the State Fair and she said she didn't worry about her comment from the other day and she said the last payment is a balloon payment of over \$429,000. So they are requesting that whole \$210,000.

Chairman Skarphol: They are covering about half of the payment?

Woeste: Correct. The '11-'13 biennium should be the last biennium for that assistance.

Chairman Skarphol: Since she said there was only one payment left we wondered if we had to make the same commitment as we have made in the past.

Rep. Williams: So will we give them the \$210,000?

Rep. Martinson: I would like to get into that State Fair budget. I don't understand how they can generate so much money and still need money from us? They have an operating staff all year round. During the week of the fair it is all income. They charge all of the vendors, admission; I don't understand where all the money goes. They are hugely expensive and the vendors pay a percentage of their take. Just to walk in the front door is all profit.

Chairman Skarphol: You would like to get into this some more.

Rep. Martinson: To visit about it a little more and have Ranae or her financial assistant come back to explain what they gross per year and what their expenses are. They try to break even on their entertainment, so let's just that's a wash. Everyone pays a fee to get

House Appropriations Education and Environment Division HB 1009 1/27/11 Page 2

in, all the vendors pay to be there, and they get a cut off of every vendor. They shouldn't need money.

Woeste: I don't have a lot of information about it but. The State Fair packet that was distributed, there is a Fair Annual statement 2010. It shows their beginning balance, what they take in for revenue and expenses. It is on page 19. Their money other than general fund are off budget, we don't appropriate those.

Rep. Dosch: We appropriate \$127,000 general fund?

Chairman Skarphol: Yes.

Rep. Dosch: The premiums, that \$520,000 go as awards to the exhibitors.

Rep. Martinson: At the end of 2010 they had \$2.8M in....So why can't they repair their roof, increase premiums, maybe that is something to respond to.

Chairman Skarphol: Agree. I would gladly invite them back. What does "Does not include restricted cash amounts of \$115,000 and \$250,000", what does that mean? When they are restricted, they are committed to some particular thing.

Rep. Martinson: Look what they've done with the old beer garden, \$517,000.

Chairman Skarphol: Probably a lot bigger than the one they had with the old grandstand.

Rep. Martinson: Think about that, the Fair is 14 days.

Rep. Dosch: It appears, based on their beginning opening balance of \$2.3M and their ending balance of \$2.8M that they made or added to their reserves of about \$500,000 last year.

Chairman Skarphol: I agree, do you want to call it back or do you want to take some action that will result in us having another Conference Committee?

Rep. Martinson: I am a huge supporter of the Fair, it seems that when they have \$2.8M, if you have a leaky roof, fix it or if you think the kids need more money, give them more money. If you have a bad year come back and sees us. They have \$2.8M sitting in the bank and they want from us \$520,000 for premiums.

Rep. Dosch: We have to remember that we just gave them a brand new stadium. Thank you State.

Rep. Martinson: They had a great year and it is just going to get better. What are you going to do with the extra money; everyone needs a little reserve, but....

Chairman Skarphol: If you move up the page to Total State Fair Revenue, that \$2.8M is 40% of their total revenue.

House Appropriations Education and Environment Division HB 1009 1/27/11 Page 3

Rep. Martinson: That is probably some carry over.

Chairman Skarphol: Their previous year their total revenue was \$5.4M. They had a bump of \$1.1M from '09-'10 in revenue. This is attributable to activity caused by the new grandstand. They did have a great year.

Rep. Martinson: Their grandstand did about \$500,000 more than the previous year.

Chairman Skarphol: Addressing Woeste, are we reading this right, \$2.8M in reserves on a \$6.5M revenue stream?

Rep. Dosch: Cash and cash equivalents...that could be cash, accounts receivable, inventory....

Rep. Hawken: But that is not the bottom line.

Chairman Skarphol: Addressing Tammy Dolan, OMB Analyst, Is the \$2,818M actually reserves that they have available as reflected on page 19 of Attachment #2, State Fair Testimony? You can't go by total expenses because in 2010 you had the expense of building the grandstand. They are showing \$19M in expenses, the previous year it was \$6M a portion of it may have been the grandstand.

Rep. Martinson: Eventually, I would hope that the Fair would be self supporting and come back to appropriate what they have taken in.

Chairman Skarphol: They only need an appropriation, if they are self sustaining they shouldn't even need to come and see us, should they? As soon as the \$210,000 goes away and we tell them that their cash flow should support their premiums. What are the comments from Management and Budget (OMB).

Tad Torgerson, OMB Analyst: That annual Fair statement on page 19, which does not include any liabilities that would be against those revenues that they had.

Rep. Hawken: When you go to the balance sheet at the back of (46:33)

Rep. Martinson: Where is that?

Torgerson: That is on page 4 of the yellow sheets (Referring to Attachment #2, State Fair Testimony).

Chairman Skarphol: It is reflected in thousands of dollars. Total net assets are \$27.794M.

Torgerson: On page 4 (Referring to Attachment #2, State Fair Testimony) they are looking at that balance sheet. It shows that they have liabilities of \$1.6M.

House Appropriations Education and Environment Division HB 1009 1/27/11 Page 4

Chairman Skarphol: The liabilities of \$1.7M. The long term debt outstanding is going to be resolved as of this upcoming biennium. Based on the \$1.764M they would still have \$1.1M in net assets.

Rep. Dosch: The footnote says, that part of the other liabilities, total liabilities increased \$887,000 to \$1.7M due to grandstand construction payable. Apparently they had some expenses that they just had not paid off as of September 30.

Chairman Skarphol: The Full Committee Chairman asked me to think about is that we take the \$32, 850 and increase premium dollars away from them and give it to the 4H camp at Washburn so that they can fix up one of the cabins at the camp. Not to give them a new building.

Rep. Dosch: That has a lot of merit. One of the things that disappointed me was, "How much did they end up raising?" and her reply was "nothing". We were originally going to fund this \$8M or \$9M and then we ended up getting stuck with the whole \$13M. I would should cut it out; we have helped them a great deal.

Rep. Martinson: We need to talk to them about this, I don't read these things very well but I would like to know how much they really do have.

Chairman Skarphol: We can take time and ask them to come back.

Rep. Dosch: She could answer it over the phone. I would say that the cash reserves is \$2.8M with about \$350,000 being restricted for one reason or another.

Chairman Skarphol: Addressing Torgerson, Why don't you ask them flat out if they have \$2.8M in cash reserves and what the \$17.64M reflects.

We will get it resolved.

Requesting that information be available on Monday for the State Fair Budget.

End of Discussion on HB 1009

2011 HOUSE STANDING COMMITTEE MINUTES

House Appropriations Education and Environment Division Sakakawea Room, State Capitol

HB 1009 2/3/11 13980

		Committee	
Committee Clerk Signature	Shirley	Granning	
Explanation or reason for in	troduction of bill/	resolution:	

A BILL for an Act to provide an appropriation for defraying the expenses of the state fair association.

Minutes:

You may make reference to "attached testimony."

Chairman Skarphol: The Committee was called together to take action on HB 1009.

Rep. Hawken: Move a Do Pass.

Rep. Martinson: Second

Rep. Williams: I don't have any problem with it after we heard about the \$70,000 to insure and all those things. Weren't we contemplating a little bit cutting out the addition of the premiums?

Chairman Skarphol: That was discussed.

Rep. Williams: It was dismissed?

Chairman Skarphol: What had been discussed was to give it to children in another area.

Rep. Dosch: There is a motion already on the table but, there is no way that, and it may just be \$32,000 but this state just spent \$15M on a new fair and now we are turning around and increasing their budget again when they mad \$.5M last year plus they have \$2.8M in reserve. That is sending the wrong signal. If they can't come up with a few extra dollars to increase their premiums, than shame on them, not shame on us. I could not support it if we keep that in.

Rep. Monson: What has happened to the number of exhibits? If the exhibit number has risen, maybe it takes a little more money for those prizes and ribbons. Based on the fact that our student enrollment in the state has gone down it may make sense that so has the number of exhibits, as well.

Chairman Skarphol: It is likely in their documents.

House Appropriations Education and Environment Division HB 1009 2/3/11 Page 2

Rep. Hawken: Reads from State Fair document Attachment # 2, p. 33, the number of student FFA and 4 H entries.

Rep. Monson: 4 H was fairly steady, FFA went up by about 4,000.

Chairman Skarphol: A little over 20%.

Rep. Williams: Question.

Chairman Skarphol: Rep. Hawken made the motion, Rep. Martinson second and Rep.

Williams called for the question, so we will vote on a DO PASS.

Motion Carried: 4-2-0

Carrier: Rep. Hawken

2011 HOUSE STANDING COMMITTEE MINUTES

House Appropriations Committee

Roughrider Room, State Capitol

HB 1009 2/17/11 14714

	☐ Conference Committee	
	// /	
Committee Clerk Signature	Shuley Granning	
Explanation or reason for in	atroduction of bill/resolution:	

A BILL for an Act to provide an appropriation for defraying the expenses of the state fair association; and to create and enact a new section to chapter 4-02.1 of the North Dakota Century Code, relating to the naming of the state fair grandstand.

Minutes: You may make reference to "attached testimony."

Chairman Delzer: We have the HB 1009, the State Fair.

Representative Hawken: The bill was introduced and the amount of \$32,850 as well as the change for salaries at \$730,000 were added. We removed the \$3M from last time and so the budget is \$17M less than it was two years ago.

Representative Martinson: I have an amendment. The purpose is to name the grandstand after Gerald Iverson. He was the state fair manager for 30 years. He retired and the next year we appropriated money for the grand stand. **Move to name it the Iverson Grandstand.**

Representative Hawken: Second

Chairman Delzer: Did you do any searching to see how many places we have that have built and controlled that are named? I know the universities are doing it all the time with foundation grants.

Representative Martinson: The Bowen Armory was named for General Ray Bowen who died during the session that we named it after him.

Chairman Delzer: Is it something the State Fair could do themselves or is it or is it actually at their prerogative to do this?

Representative Martinson: I did ask a couple of board members and they did not oppose it. It wouldn't cost any money to pass this amendment.

Discussion...

Representative Thoreson: Several sessions ago I did something similar to this where the state crime lab was to be named after Aaron Rasch. In the end it may not have been named officially but the Attorney General designated it and put a plaque on it but we did not put it in legislation.

Chairman Delzer: What would be your understanding of what would happen if the legislature so named this?

Representative Martinson: They would name it the Iverson grandstand

Chairman Delzer: Would they put a plaque up? Would there be...

Representative Martinson: They have \$2.6M in the bank and they can do whatever they want with it. We will not put anymoney into it.

Representative Williams: Would they be selling the name for money or would it be for merit?

Representative Thoreson: Hasn't that been done, selling naming rights?

Representative Skarphol: It's usually on a time basis.

Representative Thoreson: If we were to go ahead and do this, would that preclude them from doing it also, as a revenue source?

Representative Martinson: No.

Representative Dosch: I have no idea who Iverson is, I'm sure he's a wonderful guy but we have wonderful governors of North Dakota and others. This was built by taxpayer dollars. A lot of them and if the state fair wants to put up his picture but it goes beyond our reach to designate something like this **Chairman Delzer:** I hate to go this route. All those in favor of the amendment to name it The Iverson Grandstand say aye.

Voice Vote Carried.

Representative Hawken: Move Do Pass as Amended.

Representative Skarphol: Second.

Chairman Delzer: Asking Rep. Hawken, if they have \$2.6M why do we need to add another \$32,800 for premiums?

Representative Hawken: The number of exhibitors has increased, it is the only thing we are doing and we voted to put it on because it seemed to be the right thing to do in this particular instance.

House Appropriations Committee HB 1009 2/1711 Page 3

Chairman Delzer: Addressing Becky Keller, Legislative Council Representative, are there bills in the Senate dealing with this?

Keller: Response inaudible.

Rep. Dosch: I was one in Committee that wanted to remove those \$32,000. I voted against it in division on principle. We gave the Minot State Fair \$15M last session. They made about \$.5M last year. They have a \$2.8M reserve and after all of that they are asking for more money for prizes. They got a big chunk of money, it seems totally wrong.

Chairman Delzer: Addressing Representative Hawken, the \$210,000 is the last year that we should have to appropriate that?

Representative Hawken: Yes.

Chairman Delzer: Did you ask them if they provide any money for the 4 H or FFA premiums?

Representative Hawken: I don't believe we asked that question.

Representative Monson: I asked the question why the increase. The number of FFA and 4H exhibits is increasing and this amount would cover those increased exhibits.

Chairman Delzer: They don't contribute anything to the premiums for 4 H and FFA.

Representative Monson: I do not know that. But it would be used for the 4H and FFA exhibits.

Chairman Delzer: This isn't a big amount of money, but historically when the State Fair was in Human Resources. At that time we were at about \$250...for premiums. There is a motion to increase it and a motion to match passed. They took the money but refused to match the premium money.

We have the motion Do Pass as Amended.

Representative Skarphol: I don't disagree with the idea that the state fair could come become more self-sufficient. With the new grandstand their revenue was up \$1.1M but they do reinvest 90% of it back into their facilities. About the time that we were hearing their budget, snow slid off the roof of the new grandstand and landed on one of the additions to the grandstand and it collapsed the rafters in the roof. When that happened there were 40 kids in the building.

Chairman Delzer: Asking for further discussion; hearing none; a Roll Call Vote will be taken.

Roll Call Vote: 15-6-0 Motion Carried.

Carrier: Representative Hawken

Date: 2/3/11 Roll Call Vote #: 1

2011 HOUSE STANDING COMMITTEE ROLL CALL VOTES BILL/RESOLUTION NO. 1009

House Approp	<u>riations – Education</u>	and Er	vironm	ent	_ Com	mittee
☐ Check here	for Conference Co	ommitte	ee			
Legislative Counc	cil Amendment Num	ber				· · · · ·
Action Taken:	☑ Do Pass ☐	Do No	l Pass	☐ Amended ☐ Ado	pt Amen	dment
-	Rerefer to Ap	propria	tions	Reconsider		
Motion Made By	Rep. Hawken		Se	econded By Rep. Martinson	1	
Repres	entatives	Yes	No	Representatives	Yes	No
Bob Skarphol			Х	Clark Williams	Х	
Kathy Hawken		Х				
Mark Dosch			Х			ļļ
Rep. Martinson:		X				
David Monson		Х]			
						ļI
			ļ			1
						
		 	ļ <u>.</u>			
		ļ				
			-		 	
<u> </u>	··:			1		<u> </u>
Total (Yes)	4		N	0 2		
Absent 0						
Floor Assignmen	t Rep. Hawken					

If the vote is on an amendment, briefly indicate intent:

11.8122.01001 Title.02000 Prepared by the Legislative Council staff for Representative Martinson
February 15, 2011



PROPOSED AMENDMENTS TO HOUSE BILL NO. 1009

Page 1, line 2, after "association" insert "; and to create a new section to chapter 4-02.1 of the North Dakota Century Code, relating to the naming of the state fair grandstand"

Page 1, after line 20, insert:

"SECTION 3. A new section to chapter 4-02.1 of the North Dakota Century Code is created and enacted as follows:

The Iverson grandstand.

The grandstand constructed by the state fair association on the state fair grounds during the 2009-11 biennium is designated the Iverson grandstand."

Renumber accordingly

			Date:	17	
			TTEE ROLL CALL VOTES		
House Appropriations				Com	mittee
_egislative Council Amendment Num	nber _	0	1001		
Action Taken:	Do Not	Pass	☐ Amended ☑ Adop	t Amer	ndment
Rerefer to Ap			Reconsider		
Motion Made By Rep. Martins	۵۸	Se	econded By <u>Rep. Hawker</u>	1	
Representatives	Yes	No	Representatives	Yes	No
Chairman Delzer			Representative Nelson		
/ice Chairman Kempenich			Representative Wieland		
Representative Pollert					
Representative Skarphol					
Representative Thoreson			Representative Glassheim	<u> </u>	
Representative Bellew			Representative Kaldor		
Representative Brandenburg			Representative Kroeber		
Representative Dahl			Representative Metcalf		
Representative Dosch			Representative Williams		
Representative Hawken					
Danier antativa Main					
Representative Klein	1				
Representative Kreidt					1 15
Representative Kreidt					
Representative Kreidt Representative Martinson Representative Monson		No	0		
Representative Kreidt Representative Martinson Representative Monson otal (Yes)			0		
Representative Kreidt Representative Martinson Representative Monson otal (Yes) bsent					
Representative Kreidt Representative Martinson Representative Monson otal (Yes) bsent	···				
Representative Kreidt Representative Martinson Representative Monson otal (Yes) bsent loor Assignment					
Representative Kreidt Representative Martinson Representative Monson otal (Yes) absent floor Assignment					
Representative Kreidt Representative Martinson Representative Monson Total (Yes) Absent Floor Assignment If the vote is on an amendment, brie	fly indica	ate inter			

			Date: 2	17	
			TTEE ROLL CALL VOTES		
House Appropriations				Comi	mittee
Legislative Council Amendment Num	ber _		0/001		
Action Taken: 🛛 Do Pass 🗌	Do N ot	t Pass	X Amended Adop	t Amer	dment
Rerefer to Ap	propria	tions	Reconsider		
Motion Made By Rep. Hawken Seconded By Rep. 5karphol					
Representatives	Yes	No	Representatives	Yes	No
Chairman Delzer		X	Representative Nelson	X	
Vice Chairman Kempenich	X		Representative Wieland		X
Representative Pollert		X		 	
Representative Skarphol	X				
Representative Thoreson		X	Representative Glassheim	X	<u> </u>
Representative Bellew	X		Representative Kaldor	X	
Representative Brandenburg	X		Representative Kroeber	X	-
Representative Dahl	X		Representative Metcalf	X	
Representative Dosch		X	Representative Williams	X	
Representative Hawken	X				
Representative Klein	_X	X		ļ	
Representative Kreidt		X			+
Representative Martinson				 	
Representative Monson	<u> </u>	1		<u> </u>	<u> </u>
Total (Yes)1_S		N	o <u>(</u>		

If the vote is on an amendment, briefly indicate intent:

Floor Assignment

Module ID: h_stcomrep_33_040 Carrier: Hawken Insert LC: 11.8122.01001 Title: 02000

REPORT OF STANDING COMMITTEE

HB 1009: Appropriations Committee (Rep. Delzer, Chairman) recommends AMENDMENTS AS FOLLOWS and when so amended, recommends DO PASS (15 YEAS, 6 NAYS, 0 ABSENT AND NOT VOTING). HB 1009 was placed on the Sixth order on the calendar.

Page 1, line 2, after "association" insert "; and to create a new section to chapter 4-02.1 of the North Dakota Century Code, relating to the naming of the state fair grandstand"

Page 1, after line 20, insert:

"SECTION 3. A new section to chapter 4-02.1 of the North Dakota Century Code is created and enacted as follows:

The Iverson grandstand.

The grandstand constructed by the state fair association on the state fair grounds during the 2009-11 biennium is designated the Iverson grandstand."

Renumber accordingly

2011 SENATE APPROPRIATIONS

HB 1009

2011 SENATE STANDING COMMITTEE MINUTES

Senate Appropriations Committee

Harvest Room, State Capitol

HB 1009 03-03-11 Job # 14928

Conferer	nce Committee
Committee Clerk Signature	Vie Pelsere
Explanation or reason for introduction of bi	Il/resolution:
An Appropriation for the State Fair Associa	tion.
Minutes:	See Attached testimony 1 -6

Chairman Holmberg called the committee to order in reference to HB 1009. Tad H. Torgerson, OMB and Sheila M. Sandness, Legislative Council were also present.

Chairman Holmberg states that everyone should have in your books, a copy of the bill 1009 and you will note that the only change, made from the bill, as introduced, was a naming of the grandstand, to the Iverson Grandstand. There were no funding changes.

Senator Robinson states we have a number of students from Kenmore and the Senate Majority assistant here.

Gary Knell, President of ND State Fair Board, states he wants to report we had a successful fair. Thanks for the new grandstand. It had a big part of being a successful fair. There are 9 members on the State Fair board and we are elected by regions. We represent a certain amount of people and all of us have some experience with the fair industry. Connie Hanson, Devils Lake, Charles Meikle, Spiritwood and myself, I am from Hazen, ND are here today. I will let our manager tell the story of state fair.

Renae Korslien, CFE General Manager State Fair states she wants to say thank you for giving us that great grandstand. She testified in favor of HB 1009 and provided Testimony attached # 1(Packet) We demolished the old and built the new grandstand in 11 months and we did it within budget. We had record crowds for the 2010 state fair. People came to see the grandstand but they came to do many other things too. We broke attendance records and for the first time we sold out the country show and rock concert. The first day of the fair it drizzled and rained. The crowds came, it was a packed grandstand and it was a magnificent night and the people loved it. We had 308,641 people that came to the fair in 9 days. We just released our line up yesterday for the 2011 State Fair. The comments that I have received by phone and on our social media, are that they are happy with the lineup this year too. Tickets will be available on March 16th.

We are asking for the premium dollars again this year. Last year we had 44,000 competitive exhibits. All the projects that the youth across ND brings are 44,000. When you look at your

Senate Appropriations Committee HB 1009 03-03-11 Page 2

premium dollars, it is a lot of money. However, when you divide that by 44,000, it doesn't end up being as much individually. We thank you and hope to have your continued support on it. We are proud that we continually confirm our commitment to develop the future leaders of our community. We want to keep our youth in good programs and to educate and inform the consumer. We have placed in your packet a listing of the entire ND State Fair champion FFA and 4-H entries and where they came from. In reference to our bond payment, the State Fair came to the legislature several years ago, to request, to help us add on a room at the State Fair center. The legislators told us no. If you go home and build it, we help you pay the interest on that bond. So that is what the bond payment has been about and that is why we are asking for this bond payment, one more time. The premium dollars and the bond payment were included in the governor's budget. The House has passed that. We are asking for some additional funds, and the House did not add them in. We are asking for some asphalt money for patching. We are not doing asphalt in our big parking lot. This money is only for patching. We are in dire need. We have enclosed some pictures in your packets. The roof of the Expo barn is about 30 years. Also there are pictures in your packet of the grandstand the first night of the Fair. Also, our annual report tells you all of our finances and all of our history.

Chairman Holmberg states that Renae mentioned the asphalt. Did you say a cost of that?

Renae Kosli states that we asked for \$1,765,000. It is included in the request in the budget but the governor did not put it in his budget. We have to have the asphalt. The majority was laid in the 1970's. We have been putting patch on that every year. We have put \$714,000 into patching, in the last 10 years.

Jayce Doan, McKenzie, ND, 4H State Ambassador: Testified in favor of HB 1009 and provided written Testimony attached # 2.

Senator Wanzek states I went to Iowa State Fair. Are we going to get our fair to increase food vendors?

Jayce Doan states that he doesn't know.

Nicolas Costa, State Fair participant, Bottineau County: testified in favor of HB 1009 and provided written Testimony attached # 3.

Senator Wardner asks what breed of chickens did you show?

Nicolas Costa states Buff Warrington.

Morgan Costa, Member of Rocky Tops 4H Club in Bottineau County: testified in favor of HB 1009 and provided written Testimony attached # 4.

Chairman Holmberg states you have learned poise and presentation very well.

Senator O'Connell asks about Bottineau County Fair has a large turnout of FAA and 4-H. What percentage goes on to the State Fair?

Senate Appropriations Committee HB 1009 03-03-11 Page 3

Morgan Costa states not very many people go out for 4-H. She is only aware that her brother and she go for poultry and only a few for cattle. A lot of people go for the exhibits.

Codee Gilbertson, Kenmare FFA testified in favor of HB 1009 and provided Testimony attached # 5.

Chairman Holmberg reminds her to sign your name on the registration sheet.

Caleen Crider, Kenmare FFA: testified in favor of HB 1009 and provided written Testimony attached # 6.

Senator Christmann asks, "What kind of cattle do you show?" He was told Angus cattle.

Robert Vallie, Executive Commissioner for Government Relations and Collegiate Affairs, with NDSU.Student Government. I have been absolutely "blown out of the water" with these students that have testified. I stand here to not only represent the students of ND State University, who have benefited from some of the premiums, that this government has been generous in supporting over the years but also as a former FFA member from Richland FFA chapter, and a former state officer of ND FFA association. These premiums do create a substantial impact to students in FFA and 4-H. The money that I was able to receive from these premiums and also taking part in the ND State Fair and involvement in my FFA chapter, gave me confidence and gave me the opportunity to pay off some of the expenses. Due to different situations, the financial part can be difficult for some families. I am now an alumni and it provides great pride and lifelong appreciation for what FFA does. Thank you for your generosity and we hope you will continue to support FFA of ND and give those opportunities to students that were given to me.

Senator Wanzek asks if Robert ever envisioned sitting on his side of the desk?

Robert Vallie states his family has been involved in public service to the state, in multiple ways, from the local level to the state level, I hope someday that I will be able to give back to a state that has given so much to me.

Senator Wanzek says that I credit 4H and FFA for those programs for me being right here now.

V. Chair Bowman states to all the young kids here, I just got back from NDSU; I got to tour the new beef research facility. For those that are interested in research in livestock, that new facility is one of a kind in the whole world. If you get a chance to go down there, take the time and look at what we have for our young generation coming up. You can do nothing but increase the beef industry in ND with that facility.

Senator Holmberg closes the hearing on HB 1009.

2011 SENATE STANDING COMMITTEE MINUTES

Senate Appropriations Committee

Harvest Room, State Capitol

HB 1009 03-17-2011 Job # 15569 (Meter 17.42 – 26.12) This job also covers HB 1024 Hearing Discussion on HB 1005, 1010, 1343 and 1003

·	_ Comercine Committee
Committee Clerk Signature	alie Delser
Explanation or reason for introdu	iction of bill/resolution:
A discussion regarding the State Fa	air (Held during hearing on HB 1024)

Conformed Committee

Minutes:

You may make reference to "attached testimony."

Chairman Holmberg opened the discussion regarding the bill on the State Fair. All committee members were present. Tad H. Torgerson, OMB and Brady Larson, Legislative Council were also present.

Senator Krebsbach: At this particular time I don't know of anything but I will check.

Senator Christmann had questions regarding buildings being named after people, and how does it get decided what things will get named after people, what the standards are to do this. The guy was a tremendous fair manager, no doubt about it. Do we typically name buildings or structures after former employees?

Chairman Holmberg: Colleges are different. That's determined by the board of Ed when they name. Are there any other buildings at the State Fair that are named for someone.

Senator Robinson: Most often I don't know if there's any hard written state policy, even with the university system, it's largely up to the individual campuses to develop policies and procedures and guidelines and then they make a recommendation which is approved or not approved by the State Board of Higher Education. At our campus (VCS) we are all over the ball park. We had several, in fact the majority of our facilities named with no monetary contributions at all. Now we are trying to transition with that with what we have left. But as a rule the majority of foundations would require anywhere from 50 to 75%, 60% of a commitment from a family or a donor to have that name on a facility, that's kind of unwritten rule.

Senator Christmann: What kind of struck me was the thought that they have quite a bit of paving issues coming up, already quite a bit of patching to be done, there would be useful ness to more work up there. I was thinking kind of the connection to the baseball field at NDSU, I don't know if it's on the campus, and I don't know how it got to be named Neumann Outdoor Field, are we just in an effort to be nice to a great man giving away an opportunity to

Senate Appropriations Committee HB 1009 (discussion) 03-17-2011 Page 2

probably raise the kind of capitol it would take to do more good for the fair grounds. Could they get a substantial amount of money for naming rights for some ND business?

Chairman Holmberg: The city of Grand Forks sold naming rights to the ALERUS Center. I don't have an answer to your question.

Senator Christmann: It seems it ought to be looked at. If we could get that State Fair Association, the State Fair entity a substantial amount of additional capitol for up grades to their other facilities, that's probably a better thing to do.

Senator Krebsbach: I know there's been talk about trying to raise some money on it. I think it's a case here of where they want to pay honor to a person whose dream, this particular project was and I remember Jerry talking about it for almost 20 years before it ever happened. He really was concerned about it happening, the new grandstand. Also he really went through a lot just getting it built. He stayed with it thick and thin to make sure it got done. We were under some time constraints with the timing of the razing of the old one and getting the new one in place, I guess if the committee feels we want to put money into it we need to look at that. I feel sometimes that isn't the most important. I feel sometimes giving honor to a person who deserves it is of equal or more importance. I have no problem with leaving the name on it.

Chairman Holmberg: We'll take up the bill. How about armories, they are named after people. I don't know who does that.

Senator Warner: I think federal policy requires that a person has to be dead before it's named. It's an interesting question that Senator Christmann raised. It would be nice to have a uniform policy across the system.

(further discussion followed) ultimately it was asked of Brady Larson, Legislative Council to do more checking into this situation, if there is any policy or is it very piece meal depending upon what part of state government you are talking about and get back to the committee.

The discussion was closed on HB 1009.

2011 SENATE STANDING COMMITTEE MINUTES

Senate Appropriations Committee

Harvest Room, State Capitol

HB 1009 03-18-2011 Job 15657

	☐ Conference Committee	
Committee Clerk Signature	alie Delzer	

Explanation or reason for introduction of bill/resolution:

A ROLL CALL VOTE FOR A DO PASS FOR THE STATE FAIR

Minutes:

You may make reference to "attached testimony."

Chairman Holmberg called the committee to order on Friday, March 18, 2011in reference to HB 1009. All committee members were present except Senator Warner. Sara Chamberlin, Legislative Council and Tammy R. Dolan, OMB were also present.

Chairman Holmberg: The other day Senator Christmann asked the question about the naming of things, and I don't know Sara, if Brady had any information that he shared with you on that. this was not in the original bill, as you probably know, it was on an amendment added by the House for this and we have the bill as amended. The House didn't make any changes in the financing of it.

Senator Kilzer: I have a note about asphalt, \$1.6M. It's not in the governor's budget. That is not in here. He was told no.

Chairman Holmberg: Can we have a motion on the bill?

Senator Wardner moved a DO PASS. 2nd by Senator Wanzek on 1009

Chairman Holmberg: Would you call the roll on a DO PASS ON 1009.

A ROLL CALL VOTE WAS TAKEN: YEA: 12; NAY: 0; ABSENT: 1. Senator Krebsbach will carry the bill.

Date:3	-18	-//
Roll Call Vote	e #	

2011 SENATE STANDING COMMITTEE ROLL CALL VOTES BILL/RESOLUTION NO. 1009

Senate	lpp	ropi	eations	_ Comi	mittee
Check here for Conference C	, ,	,			
Legislative Council Amendment Nur	mber _			···	
Action Taken: Do Pass	Do No	Pass	Amended Ado	pt Amen	ıdment
			Reconsider		
Motion Made By	ner	Se	econded By Wanz	k_	
Senators	Yes	No	Senators	Yes	No
Chairman Holmberg Senator Bowman	/	/	Senator Warner (2) Senator O'Connell		
Senator Grindberg	1		Senator Robinson	i	
Senator Christmann	2/				
Senator Wardner					
Senator Kilzer Senator Fischer	1.		<u> </u>		1
Senator Krebsbach				_}	$+-\parallel$
Senator Erbele					
Senator Wanzek	1			_	+
				_	
Total (Yes) /2		No.	o		
Absent /					<u>.</u>
Floor Assignment Krebs	bac	h			

If the vote is on an amendment, briefly indicate intent:

Com Standing Committee Report Module ID: s_stcomrep_49_009
March 18, 2011 12:21pm Carrier: Krebsbach March 18, 2011 12:21pm

REPORT OF STANDING COMMITTEE

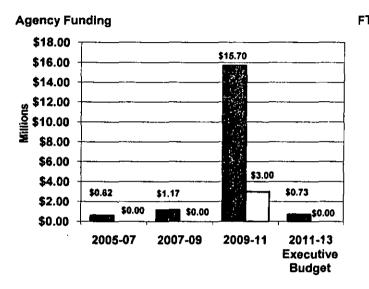
HB 1009, as engrossed: Appropriations Committee (Sen. Holmberg, Chairman) recommends DO PASS (12 YEAS, 0 NAYS, 1 ABSENT AND NOT VOTING). Engrossed HB 1009 was placed on the Fourteenth order on the calendar.

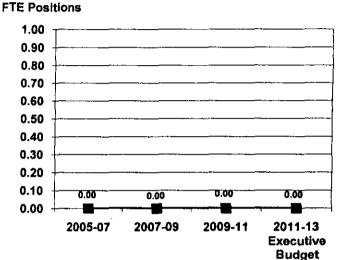
Page 1 (1) DESK (3) COMMITTEE s_stcomrep_49_009 **2011 TESTIMONY**

HB 1009

Department 665 - State Fair Association House Bill No. 1009

	FTE Positions	General Fund	Other Funds	Total
2011-13 Executive Budget	0.00	\$730,000	\$0	\$730,000
2009-11 Legislative Appropriations	0.00	15,697,150	3,000,000	18,697,150
Increase (Decrease)	0.00	(\$14,967,150)	(\$3,000,000)	(\$17,967,150)





■General Fund □Other Funds

Ongoing and One-Time General Fund Appropriations

	Ongoing General Fund Appropriation	One-Time General Fund Appropriation	Total General Fund Appropriation
2011-13 Executive Budget	\$730,000	\$0	\$730,000
2009-11 Legislative Appropriations	697,150	15,000,000	15,697,150
Increase (Decrease)	\$32,850	(\$15,000,000)	(\$14,967,150)

Executive Budget Highlights

	.gg		
Removes one-time funding provided for the construction of the new grandstand	General Fund (\$15,000,000)	Other Funds (\$3,000,000)	Total (\$18,000,000)
2. Continues funding assistance for State Fair bond payments			\$0
Provides funding to increase exhibitor premium payments from \$487,150 to \$520,000	\$32,850		\$32,850

Continuing Appropriations

State Fair operating fund - North Dakota Century Code Section 4-02.1-15 - Provides all income, fees, rents, interest, and any other money received by the State Fair Association are to be deposited in a special fund, and those funds are appropriated as a standing appropriation for the purposes provided in the chapter.

Significant Audit Findings

There are no significant audit findings for this agency.

Major Related Legislation

At this time, no major legislation has been introduced affecting this agency.

Prepared by the North Dakota Legislationstaff

January 2011

Salary and Fringe Benefit

NORTH DAKOTA STATE AGENCY AND INSTITUTION VACANT POSITIONS AS OF DECEMBER 31, 2010, INCLUDED IN THE 2011-13 EXECUTIVE BUDGET

Agency/Position No./Description Agency/Position No./Description Agency/Position No./Description GENERAL GOVERNMENT 101 - Governor 1	39 158 68	.24 <u>8</u> .425
1	\$199 \$110 \$100,162 \$125,69, 39, 158,68,138	1,248 1,425 1,202 1,369 1,275
101 - Governor 1 100 Nonclassified 12/10 1 04/11 Search ongoing \$199,248 108 - Secretary of State 4 1.00 Business communications specialist 10/09 15 Unknown Will advertise position soon \$110,425 110 - Office of Management and Budget 155 1.00 Administrative assistant III 08/06 53 02/11 Reclassified as a printing manager and filled \$25,040	\$110 \$100,162 \$125, 69, 39, 158, 68, 138,	.202 .369 .275
1 1.00 Nonclassified 12/10 1 04/11 Search ongoing \$199,248 108 - Secretary of State 44 1.00 Business communications specialist 10/09 15 Unknown Will advertise position soon \$110,425 110 - Office of Management and Budget 155 1.00 Administrative assistant III 08/06 53 02/11 Reclassified as a printing manager and filled \$25,040	\$110 \$100,162 \$125, 69, 39, 158, 68, 138,	.202 .369 .275
108 - Secretary of State 44 1.00 Business communications specialist 10/09 15 Unknown Will advertise position soon \$110,425 110 - Office of Management and Budget 155 1.00 Administrative assistant III 08/06 53 02/11 Reclassified as a printing manager and filled \$25,040	\$110 \$100,162 \$125, 69, 39, 158, 68, 138,	.202 .369 .275
44 1.00 Business communications specialist 10/09 15 Unknown Will advertise position soon \$110,425 110 - Office of Management and Budget 155 1.00 Administrative assistant III 08/06 53 02/11 Reclassified as a printing manager and filled \$25,040	\$100,162 \$125, 69, 39, 158, 68, 138,	i,202 i,369 i,275
44 1.00 Business communications specialist 10/09 15 Unknown Will advertise position soon \$110,425 110 - Office of Management and Budget 155 1.00 Administrative assistant III 08/06 53 02/11 Reclassified as a printing manager and filled \$25,040	\$100,162 \$125, 69, 39, 158, 68, 138,	i,202 i,369 i,275
110 - Office of Management and Budget 155 1.00 Administrative assistant III 08/06 53 02/11 Reclassified as a printing manager and filled \$25,040	\$100,162 \$125, 69, 39, 158, 68, 138,	i,202 i,369 i,275
155 1.00 Administrative assistant III 08/06 53 02/11 Reclassified as a printing manager and filled \$25.040	69, 39 158, 68, 138,	,369 ,275 ,434
155 1.00 Administrative assistant III 08/06 53 02/11 Reclassified as a printing manager and filled \$25.040	69, 39 158, 68, 138,	,369 ,275 ,434
	69, 39 158, 68, 138,	,369 ,275 ,434
150 1.00 Printing equipment operator III 12/08 25 07/12 Reclassified as a systems mechanic for the Heritage 69,369	39 158 68 138	1,275
Center expansion for the last year of the 2011-13	158, 68, 138	,434
biennium	158, 68, 138	,434
160 1.00 Graphic artist I 06/10 7 07/12 Reclassified as a custodian for the Heritage Center 39,275	158, 68, 138	,434
expansion for the last year of the 2011-13 biennium	68 138	-
86 1.00 Plumber II 12/10 1 01/11 Filled 158,434	138	,693
120 1.00 Custodian 09/09 16 03/11 Readvertising 68,693		
144 1.00 Nonclassified 12/10 1 01/11 Filled 138,706	\$100,162 \$599	,706
\$499 ,517		,679
112 - Information Technology Department		
196 1.00 Programmer/analyst III 11/10 2 01/11 Filled	\$169,665 \$169,	
222 1.00 System administrator II 11/10 2 01/11 Interviewing		.336
226 1.00 Senior programmer/analyst 12/08 25 04/11 Position is for the quality assurance program which	208,123 208,	1,123
begins in April 2011 228 1.00 Programmer/analyst II 04/09 21 02/11 Interviewing	202,207 202	.207
273 1.00 Telecom analyst III 08/09 17 02/11 Interviewing		.873
278 1.00 Customer technical support III 08/09 17 05/11 Position will be filled when workload increases		,665
311 1.00 Programmer/analyst III 07/09 18 04/11 Position is for the quality assurance program which		,540
begins in April 2011		
365 1.00 System administrator 1 09/10 4 01/11 Interviewing	148,395 148,	,395
386 1.00 Programmer/analyst II 01/10 12 07/11 Position will be filled when system is implemented		2,597
397 1.00 Information systems security analyst 06/08 31 01/12 Position will be needed for the new MMIS system		,591
24045 1.00 Programmer/analyst II 11/10 2 01/11 Interviewing		3,557
25503 1.00 Project manager II 07/08 30 02/11 Interviewing	•	2,207
25508 1.00 Programmer 06/08 31 07/11 Position will be filled when system is implemented		2,597
26959 1.00 PowerSchool specialist 10/10 3 01/11 Filled		1,992
26977 1.00 System administrator III 07/09 18 02/11 Interviewing	202,207 202	2,207
Center for Distance Education 323-2 0.30 Teacher VI 08/06 53 Unknown Will fill when there is a customer need	37,164 3 7	.164
323-2 0.30 Teacher VI 08/06 53 Unknown Will fill when there is a customer need 325-2 0.30 Teacher I 07/10 6 Unknown Will fill when there is a customer need		3,384
326 1.00 Teacher IV 07/10 6 Unknown Will fill when there is a customer need		3,106
329-1 0.50 Teacher I 07/10 6 Unknown Will fill when there is a customer need		419
329-2 0.50 Teacher I 07/10 6 Unknown Will fill when there is a customer need		419
335 1.00 Office assistant III 07/08 30 Unknown Will fill when there is a customer need	88,765 88	3,765
337 0.80 Graphic artist I 11/07 38 Unknown Will fill when there is a customer need	75,192 75	,192
339 0.30 Teacher I 06/08 31 Unknown Will fill when there is a customer need	12,447 12	2,447
424-2 0.50 Teacher III 07/10 6 Unknown Will fill when there is a customer need	•	0,040
425-2 0.40 Teacher III 02/06 59 Unknown Will fill when there is a customer need	,	1,357
427-2 0.50 Administrative assistant II 07/10 6 Unknown Will fill when there is a customer need	71,476 71	,476
428-2 0.10 Teacher III 10/08 27 Unknown Will fill when there is a customer need	10,225 10	,225
429-2 0.90 Teacher 1 07/10 6 Unknown Will fill when there is a customer need	111,918 111	1,918 2,797
438-2 0.50 Teacher III 07/10 6 Unknown Will fill when there is a customer need	72,797 72	2,797 24

HB 1009

11.9055.01000				2			J	lanu
10224 Custodial 22892-2 0.50 Programm 23.60		07/08 07/11		Unknown Unknown	Will fill when there is a customer need Will fill when there is a customer need		42,253 66,630 \$3,629,144	42,253 66,630 \$3,629,144
117 - State Auditor								
562 1.00 Auditor F		08/10	5	01/11	Filled	\$122,332		\$122,332
541 1 00 Audaor II 531 1 60 Audaor II			32	04/11	Vacant		\$119,373	119,373
531 <u>1 60</u> August ii <u>3 00</u>	,	05/08	32	04/11	Vacant	\$122,332	119,373 \$238,746	119,373 \$361,078
120 - State Treasurer file vacant positions						Ψ122,002	\$200,740	3301.076
125 - Attorney General								
	ion technician (04/10	9	03/11	Advortisins			
	•	12/10	1	03/11	Advertising Advertising	\$92,675		\$92,675
2.00		.2.10	*	03/11	Advertising	92,675 \$185,350		92,675 \$185,350
127 - Tax Commissioner								
625 1.00 Project ma	anager (06/10	7	05/11	Reviewing staffing needs and possible reclassification	\$139,712		£120.710
793 <u>1 00</u> Informatio 2 00	n technology manager		1	01/11	Advertising	216,096		\$139,712 216,096
						\$355,808		\$355,808
140 - Office of Administrative Heari No vacant positions	ngs							
160 - Legislative Council								
7000620 1.00 Research	-		3		Filled with temporary employee	\$180,598		\$180.598
	· · · · · · · · · · · · · · · · · · ·		1		Filled with temporary employee	126,754		126,754
			3		Filled with temporary employee	86,855		86,855
4.00	iniomation technology 1	0/10	3	02/11	Interviewing	201,680 \$595,887	-	201,680 \$595,887
180 - Judicial branch No vacant positions						<u> </u>	=	***************************************
400.0								
188 - Commission on Legal Counse 1588 1.00 Clerk III	•		_					
TOBS TOBS CIER III	1	1/10	2	01/11	Interviewing	\$88,494		\$88,494
190 - Retirement and Investment Of No vacant positions	fice							
192 - Public Employees Retirement	System							
1233 <u>1.00</u> Office ass.	stant ili 0	9/10	4	02/11	Interviewing		\$97,467	\$97,467
EDUCATION						-		
201 - Department of Public Instructi	on							
1283 0.75 Office assi		1/10	2	01/11	Offer pending	\$29,948	\$29,948	\$59,896
	imary secondary educ programs — 0	9/10	4		Offer pending	440,040	186,009	186,009
1308 <u>0.50</u> Administra 2.25	ture assistant in 1	0/09	15	01/11	Offer pending	41,418	12,372	53.790
						\$71,366	\$228,329	\$299,695
226 - Land Department 1360 1 00 Revenue o		C.44.D			A 1 - 2 - 3			
			4		Advertising		\$187,415	\$187,415
1479 1 00 Muneral tue 1468 <u>1 00</u> Muneral tue			â		Filled		196,408	196,408
3 00	, specialist	1/10	2	04/11	Position being reclassified	4	137,124 \$520,947	137,124 \$520,947
						=	4250,541	#JZU,341

NOTE: The institutions of higher education are not included in this report since the North Dakota University System receives a "block grant" general fund appropriation.

250 - State Library

Iso vacant positions

+ 1,2000.	u 100u				,			•	Janua - 2011
252 - Schoo	al fo	f			(
1531	Boni	Superintendent	06/09	19	N/A	Shared position with North Dakota Vision Services - School for the Blind	\$162,405		\$162,405
1534	0.83	Faculty	07/09	18	01/11	Filled	131,664		131,664
1568	0.83	Faculty	08/07	41	01/11	Outreach position to be filled in January 2011	131,664		131,664
1551	0.75	Faculty	07/10	6	06/11	Position designated for future services plan	154,874		<u>154,874</u>
	3.41						<u>\$580,607</u>		\$580,607
253 - North	Dakota Visio	on Services - School for the Blind							
1589		Maintenance worker i	11/10	2	01/11	Filled		\$63,658	\$63,658
			,	-			:		700,000
270 - Depar	trment of Car	reer and Technical Education							
1614	1.00	Programmer analyst II	09/10	4	Unknown	Pending	\$105,838	\$ 35,279	\$141,117
1642		Trainee position	07/02	102	Unknown	Pending	57,084		57,084
1640		Administrative assistant II	08/10	5	Unknown	Pending	108,501		108,501
	2.50						\$271,423	\$35,279	\$306,702
HEALTH AN	ND WELFAR	E							
	Department								
1770	1.00	Environmental engineer II	11/10	2	02/11	Offer pending	\$32,370	\$97,111	\$129,481
1780	1.00	Epidemiologist II	12/10	1	02/11	Offer pending	29,392	88,177	117,569
1910	1.00	Health care facility surveyor III	11/10	2	03/11	Advertised "open until filled"	39,303	117,908	157,211
1932	1.00	Health care facility surveyor II	05/10	8	03/11	Advertised "open until filled"	13,801	124,210	138,011
1954	1.00	Microbiologist II	11/10	2	01/11	Offer pending		118,841	118,841
28660	1.00	Performance improvement coordinator	12/10	1	03/11	Interviewing		174,103	174,103
1740	1.00	Environmental scientist (class pending)	09/07	40	03/11	Advertising	70,285	70,285	140,570
1778	1.00	Administrative assistant II	11/10	2	04/11	Preparing to advertise		94,864	94,864
	8.00						\$185,151	\$885,499	\$1,070,650
305 - Tobac	co Preventi No vacant p	on and Control Committee ositions							
313 - Vetera									
3044	1.00	Activity assistant II	12/10	1	01/11	Filled		\$87,749	\$87,749
3051	0.60	Health care orderly II	04/10	9	01/11	Advertising		57,749	57,749
3061	1.00	Administrative assistant III	11/10	2	02/11	Position being reclassified		88,626	88,626
3077	3.60	Health care orderly li	12/10	1	01/11	Advertising		80,502 \$314,626	80,502 \$314,626
316 - Indian	Affairs Con								
	No vacant po	ositions							
321 - Depar	rtment of Vet No vacant p	terans' Affairs ositions							
325 - Depar		man Services ion/Support							
3187	1.00	Administrative staff officer I	12/10	1	04/11	Difficult to fill during session	\$110,317	\$26,570	\$136,887
3300		Deputy - Not classified	08/05	65	Unknown	Retaining for use in future administration	36	8	44
		d Family Services							
27069	0.50 Medical Ser	Human service program specialist vices	12/10	1	03/11	Assessing	42,079	18,896	60,975
3777	1.00	Human service program administrator VI	11/10	2	03/11	Recruiting	108,389	92,072	200,461
	Child Suppo			_					,
3197		Office assistant III	11/10	2	05/11	Assessing	29,010	54,568	83,578
4378		Human service program administrator V	11/10	2	05/11	Assessing	75,053	141,176	216,229
25705		Child support investigator (11/10	2	03/11	Recruiting	33,868	65,744	99,612
25738		Attorney I	10/10	3	01/11	Filled	49,810	96,691	146,501
25794	0.50	Paralegal	07/07	42	As soon as possible	Assessing	23,700	44,581	68,281
25822	1.00	Regional child support program administrator	12/10	1	07/11	Assessing	22,092	125,681	147,773
25827		Administrative assistant I	09/10	4	02/11	Recruiting	29,845	57,934	87,779

lanu.	١
Janu	

	Vocation	keha bilitation							
3481	_	Client assistance program administrator II	09/10	4	04/11	Assessing		161,086	161,086
	North Centi	ral Human Service Center		·	•	, 1000001119		101,000	101,000
3499	1.00	Human service aide II	12/10	1	03/11	Recruiting	100,540	48,496	149,036
	-	n Human Service Center				•	,		,
3509		Vocational rehabilitation counsalor II	12/10	1	03/11	Recruiting	24,605	90,913	115,518
3761	1.00	Addiction counselor II	12/10	1	04/11	Recruiting	61,230	81,297	142,527
3946		Addiction counselor II	09/09	16	04/11	Recruiting	55,092	73,147	128,239
4264	1.00	Human service aige II	10/10	3	02/11	Recruiting	58,483	31,741	90,224
4110		Human Service Center	45440						
4212		Human service aide II	12/10	1	03/11	Assessing	23,834	28,071	51, 90 5
4228	0.10	Human relations counselor Registered nurse II	11/10 01/06	2 60	02/11	Recruiting	5,370	114,230	119,600
24921	1.00	Mi case manager il	11/10	2	07/11 02/11	Assessing; will likely add to part-time position Recruiting	6,816	2,719	9,535
		ral Human Service Center	11/10	2	02/11	Reciding	56,165	56,957	113,122
3263	1.00	Administrative assistant t	12/10	1	02/11	Recruiting	76.055	10.915	86,970
3916	1.00	Development disabilities case manager II	12/10	1	02/11	Recruiting	61,570	53,386	114,956
4304	1.00	Physician	09/03	88	As soon as	Recruiting	398,556	145,324	543,880
					passible	·	***************************************	***************************************	040,000
24846	0 50	Development disabilities case manager II	07/10	6	02/11	Recruiting	35,524	30,802	66,326
		al Human Service Center							
3780 4040	1 ûû 1.00	Unclassified	04/10	9	06/11	Filled	396,456	86,968	483,424
		Human relations counselor iuman Service Center	10/10	3	02/11	Recruiting	16,507	102,590	119,097
3969	1.00	Psychiatrist	01/09	24	As soon as	Dany, Man			
•		· oyonaana	01/05	24	possible	Recruiting	421,222	174,313	595,535
4102	1.00	Human relations counselor	08/10	5	04/11	Assessing	42,137	82,345	124 402
	State Hospit	tal		-	•	7 100000 mg	42,101	02,343	124,482
2540	1.00	Office assistant III	12/10	1	01/11	Recruiting	82,073		82,073
2549	1.00	Treatment unit director	11/10	2	03/11	Recruiting	94,366	82,085	176,451
2567	1.00	Plumber II	12/10	1	02/11	Recruiting	128,526		128,526
2577	1.00	Equipment operator II	12/10	1	02/11	Recruiting	92,138		92,138
2656 2700	1.00	Physician - Medical director	12/10	1	04/11	Filled	673,456	34,774	708,230
2715	1.00 1.00	Industries specialist	12/10	1	02/11	Recruiting	55,787	55,787	111,574
2746	1.00	Therapeutic rec specialist II Registered nurse II	12/10 11/10	1	02/11	Recruiting		131,218	131,218
2755	0.80	Registered nurse II	01/10	2 12	02/11 02/11	Recruiting	111,346	56,318	167,664
2767	1.00	Registered nurse ii	09/10	4	02/11	Recruiting Recruiting	69,556	35,180	104,736
2772	1.00	Behavioral health technician II	12/10	1	01/11	Filled	90,305 44,069	45,676 45,229	135,981 89,298
2789	1.00	Behavioral health technician II	12/10	1	01/11	Filled	47.865	49,125	96,990
2792	1.00	Licensed practical nurse II	09/10	4	01/11	Filled	49,573	50,878	100,451
2866	0.50	Registered nurse II	10/10	3	02/11	Recruiting	1,535	85,663	87,198
2879	1.00	Behavioral health technician I	12/10	1	01/11	Filled	58,596	29,637	88,233
2896 2897	1.00	Licensed practical nurse II	12/10	1	02/11	Recruiting	70,030	35,421	105,451
2942	1.00 1.00	Behavioral health technician I Behavioral health technician II	12/10	1	02/11	Recruiting		91,458	91,458
2981	0.50	Licensed practical nurse II	11/10 12/10	2	01/11 02/11	Filled	89,594		89,594
24588	1.00	Behavioral health technician if	12/10	1	02/11	Recruiting Filled	42,463	21,478	63,941
24600	1.00	Behavioral hearth technician if	12/10	1	02/11	Recruiting	99,948 91,724		99,948 91,724
27137	0.50	Registered nurse li	06/10	7	02/11	Recruiting	36,411	37,370	73,781
27386	1.00	Registered nurse if	10/10	3	02/11	Recruiting	88,910	44,970	133,880
	Developmen	ntal Center					00,010	17,070	100,000
2016	1 60	Assistant residential supervisor	10/18	3	03/11	Recruiting	39,194	63,920	103,114
2024	1 60	Direct framing recurrers	12/10	1	02/11	Recruiting	28,981	47,263	76,244
2126	1 60	Behavioral modelication specialist II	06/10	7	02/11	Recruiting	45,490	74,190	119,680
2157 2158	1 60 1 60	human resource officer II	08/10	5	07/11	Assessing	60,277	98,305	158,582
2168	1 00	Direct training technician II Direct training technician	11/10	2	03/11	Recruiting	28,981	47,264	76,245
2244	1 60	Assistant residential supervisor	12/10 08/10	1 5	01/11	Filled	28,981	47,263	76,244
2251	1 00	Duect training technician ii	01/10	5 12	03/11 03/11	Recruting	32,345	52,753	85,098
2272	1 60	Direct training technician II	11/10	2	03/11	Recruiting Recruiting	34,785	56,732	91,517
2292	1 60	Unit program coordinator	0á/10	5	03/11	Recruiting	37,350 48,077	60,912 78,408	98,262
2318	1 00	Senor residential supervisor	12/10	1	03/11	Recruiting	46,077 36,551	78,408 59,611	126,485 96,162
232ô	1 00	Benavioral modification specialist (I	05/09	16	03/11	Recruiting	50,135	81,763	131,898
2330	1 66	Direct training technician	11/10	2	03/11	Recruiting	30,019	48,960	78,979
		-	• =			· · · · · · · · · · · · · · · · · · ·	20,010		,0,0

1 2.3000.01					3				January 011
2333		Direct training technician	11/10		03/	Recruiting	27,987	45,644	,631
2340	4.00	Unit program coordinator	09/10		03/11	Recruiting	54,790	89,356	144,146
2366 2378	1.00	Direct training technician	11/10		03/11	Recruiting	31,607	51,548	83,155
	1.00	Direct training technician	09/10		03/11	Recruiting	35,651	58,144	93,795
2384	1.00	Direct training technician	11/10		03/11	Recruiting	28,981	47,263	76,244
2401	1.00	Assistant residential supervisor	10/10		03/11	Recruiting	38,114	62,160	100,274
2451	0.75	Direct training technician	12/10		03/11	Recruiting	28,664	46,747	75,411
2455	1.00	Direct training technician	12/10	1	03/11	Recruiting	30,019	48,960	78,979
2457	1.00	Direct training technician	10/10	3	02/11	Recruiting	30,191	49,238	79,429
10199	0.50	Cook I	09/10	4	03/11	Recruiting	18,074	29,478	47,552
10207	1.00	Direct training technician II	08/10	5	03/11	Recruiting	35,112	57,263	92,375
_	70.65						<u>\$5.342,988</u>	<u>\$4,434,633</u>	\$9,777,621
		vocacy Project							
	lo vacant po								
380 - Job Ser									
4611	1.00	Customer service specialist	12/10	1	02/11	Recruiting		\$111,297	\$111,297
4790	1.00	Program administrator I	04/10	9	03/11	Assessing position		122,199	122,199
4862	1.00	Manager of workforce programs	12/10	1	02/11	Recruiting	\$6,770	191,177	197,947
23007	1.00	Customer service specialist	12/10	1	02/11	Recruiting		121,725	121,725
_	4.00						\$6,770	\$546,398	\$553,168
REGULATOR	Y								
401 - Insurance		sioner							
4872	1.00	Administrative assistant	12/10	1	02/11	Recently vacated		\$104,850	\$404.0E0
4885	1.00	Attorney	06/10	7	07/11	Reclassified and attempting to fill		169.665	\$104,850
_	2.00	· · · · · · · · · · · · · · · · · · ·	4	•	0,717	reconstituted and attempting to in		\$274,515	169,665 \$274,515
_								4214.515	4214,313
405 - Industria	al Commis	sion							
4977	1.00	Loan officer I	08/01	113	Unknown	Under review		\$110,996	\$110,996
4940	1.00	Other not classified	12/10	1	02/11	Advertising	\$128,246	12,684	140,930
27608	0.31	Budgeted pending classification	07/09	18	Unknown	Retaining for use in future administration	¥120,240	20,668	20,668
_	2.31	- · · · •				• · · · · · · · · · · · · · · · · · · ·	\$128,246	\$144,348	\$272,594
406 - Labor C	ommission	ner							
Ne	lo vacant po	sitions							
400 Dublic C	2								
408 - Public S			0740	_	20114	Section 2015			
⁵⁰³⁷ =	1.00	Environmental scientist III	07/10	6	03/11	Readvertising	\$61,782	<u>\$109,836</u>	\$171,618
412 - Aeronau	utice Come	nicelaa							
5041	1.00	Public information specialist I	00140	_	00/44	6 1 1 1 1 1 1 1 1 1 1 1 1 1 1 1 1 1 1 1			
3041=	1.00	Fubic information specialist i	08/10	5	03/11	Developing job description		\$122,295	\$122,295
413 - Departm	nent of Fina	ancial Institutions							
-	o vacant po								
414 - Securiti	es Commis	sioner							
5070	1.00	Examiner/investigator II	10/10	3	03/10	Position being reclassified	\$148,491		\$148,491
		-							4119,501
471 - Bank of	North Dak	ota							
10382	1.00	Admin assistant III	12/10	1	02/11	Recruiting		\$123,525	\$123,525
10522	1,00	Computer operator I	10/10	3	2011	Staffing plan is being reviewed		104,407	104,407
10400	1.00	SVP/banking services	09/10	4	2011	Staffing plan is being reviewed		281,147	281,147
10457	1.00	Auditor II	08/10	5	2011	Staffing plan is being reviewed		145,219	145,219
25422	0.50	Admin assistant I	08/10	5	2011	Staffing plan is being reviewed		59,427	59,427
10443	1.00	Programmer analyst III	07/10	6	2011	Staffing plan is being reviewed		172,524	172,524
10360	1.00	Bank op processing technician	06/10	7	2011	Staffing plan is being reviewed		90,206	90,206
10507	1.00	Accounting manager	04/10	9	2011	Staffing plan is being reviewed		189,121	189,121
10434	0.33	Investment professional	04/10	9	2011	Staffing plan is being reviewed		88,280	88,280
10513	1.00	SVP/director student loans	04/10	9	2011	Staffing plan is being reviewed		346,783	346,783
10520	0.75	Account tech II	10/09	15	2011	Staffing plan is being reviewed		84,366	84,366
10404	0.50	Office assistant II	10/09	15	2011	Staffing plan is being reviewed		53,203	53,203
10396	0.65	Bank op processing technician	02/09	23	2011	Staffing plan is being reviewed		66,113	66,113
•			-2/40		=	J		,,,,	44,1.0

11 9055.0	01000				6				Janu
16445_	11 73	Programmer analyst ui	06/08	31	02/11	Recruiting		172,525 \$1,976,846	172,525 \$1,976,846
473 - Housin	na Finance /	Agency							
57	1.00	Housing program administrator ()	Never filled	18	Unknown	Will fill as needed		\$157.713	\$ 157,713
58	1 50	Rental housing program representative	Never filled	18	Unknown	Will fill as needed		125,763	125,763
59_	1 60	riame ownership specialist (Never filled	18	Unknown	Will fill as needed		115,395	115,395
=	3 00							\$398,871	\$398,871
475 - Mill an	id Elevator A				****				
2063	1 00	Usaty worker - Maing Usaty worker - Terminai	11/10	2 1	01/11	Returning military leave employee		\$91,928	\$91,928
2003_	2 00	Comy worker - reminish	12/10	'	01/11	Filled by moving a temporary employee to full time		91,928	91,928
=								\$183,856	\$183,856
485 - Workfo	once Safety a	and Insurance							
5207	1 60	Staff counsel	01/08	36	04/11	Pending pharmacy-related legislation		\$189,237	\$189,237
5282	1.00	Underwitter	05/08	32	06/11	Pending new program development		189,237	189,237
DISC-1-1	1.00	Vocational renabilitation consultant	Never filled	18	07/11	Pending return to work and voc. rehabilitation legislation		138,492	138,492
DISC-2-1	1 00	Senior vocational renabilitation consultant	Never filled	18	07/11	Pending return to work and voc. rehabilitation legislation		158,202	158,202
DISC-3-1	1.00	Senior vocational renabilitation consultant	Never filled	18	07/11	Pending return to work and voc. rehabilitation legislation		158,202	158,202
DISC-4-1	1 00	Vocational renabilitation consultant	Never filled	18	07/11	Pending return to work and voc. rehabilitation legislation		121,814	121,814
DISC-5-1 DISC-6-1	1 00	Vocational retractation consument	Never filled	18	07/11	Pending return to work and voc. rehabilitation legislation		121,814	121,814
DISC-7-1	1.00 1.00	Vocational renabilitation consultant Vocational renabilitation consultant	Never filled	18	07/11	Pending return to work and voc. rehabilitation legislation		121,814	121,814
DISC-8-1	1.00	Vocational rehabilitation consultant	Never filled	18	07/11	Pending return to work and voc. rehabilitation legislation		121,814	121,814
DISC-9-1	1.00	Vocational rehabilitation consultant	Never filled	18	07/11	Pending return to work and voc. rehabilitation legislation		121,814	121,814
2,000	0.59	Other	Never filled	18	07/11 Unknown	Pending return to work and voc. rehabilitation legislation Position on hold		121,814	121,814
_	11.59				Onknown	Position on hold		\$1,564,254	\$1,564,254
DUDU O CAE									
PUBLIC SAF 504 - Highwa								•	
5455	1.00	Administrative assistant II	09/10						
5442	1.00	Highway Patrol officer	01/10	4 12	01/11 07/11	Conducting background investigation	\$88,593	\$13,238	\$101,831
5477	1.00	Highway Patrol officer	07/10	6	07/11	Accepting applications	123,856	18,507	142,363
5521	1.00	Highway Patrol officer	10/10	3	07/11	Accepting applications Accepting applications	123,856	18,507	142,363
5545	1.00	Highway Patrol officer	05/10	8	07/11	Accepting applications	156,139 123,856	23,331 18,507	179,470
25866	1.00	Highway Patrol officer	12/10	1	07/11	Accepting applications	126,349	18,880	142,363 145,229
-	6.00	· ,	, , , ,	·	0,,,,	needs approduction	\$742,649	\$110,970	\$853,619
530 - Danarti	ment of Corr	rections and Rehabilitation							
	Juvenile Ser								
223-1457	1.00	Juvenile institutional resident specialist II	12/10	1	01/11	Filled	\$115,603		\$44E 602
224-6074	1.00	Senior juvenile correctional specialist	09/10	4	03/11	Determining position responsibilities	148,306		\$115,603 148,306
224-6073	0.50	Juvenile correctional specialist	09/10	4	03/11	Position is half time with no medical benefits	63,784		63,784
4	Adult Service			•	227.17	To stability of the sta	401,00		03,104
518-5679	1.00	Correctional program administrator	09/10	4	03/11	Organization restructuring in Education Unit	126,868		126,868
518-5685	1.00	Human relations counselor	10/10	3	02/11	Advertising	116,048		116,048
518-5681	1.00	Addiction counselor I	10/10	3	02/11	Filled	111,209		111,209
518-5689	1.00	Correctional unit manager	12/10	1	01/11	Filled	157,494		157,494
518-5751	1,60	Correctional officer i	12/10	1	02/11	Advertising	101,138		101,138
519-5957	1 00	Correctional officer fill	12/10	1	01/11	Filled	120,929		120,929
517-6015	1.00	Correctional case worker	12/10	1	01/11	Filled	132,450		132,450
502-6052	1 00	Correctional program administrator	07/10	6	02/11	Interviewing	91,306		91,306
520-0351 _	1 00	Assistant director Roughnaer Industries	07/09	18	Unknown	Vacant		\$105,772	105,772
==	11 50						\$ 1,285,135	\$105,772	\$1,390,907
		ncluding National Guard and Department of	Emergency Services						
5169	1 00	Public information specialist fil	12/10	1	03/10	Screening applications		\$145,569	\$145,569
6206	1 00	National Guard security/firefighter	09/09	16	04/10	Reclassification		118,226	118,226
6223	160	National Guard security/firefighter	10/10	3	10/11	Pending advertisement		124,563	124,563
6225 8334	1 00	National Guard security/firefighter	06/10	7	10/11	Pending advertisement		124,563	124,563
6226 6231	1 66	National Guard security/firefignter	010	11	04/16	Reclassification		118,226	118,226
0231_	1 60 6 60	Habona Guard sacurityritrefighter	12/10	1	03/10	Pending advertisement		154,769	154,769
_								\$785,916	\$785,916

AGRICULTURE ONOMIC DEVELOPMENT

601 - Department Commerce No vacant positions

No vacant postuons									
602 - Agricult	ura Comm	issianes							
6311			40/40		02/11	A di cambiata a	£407.004		4407.004
	1.00	Agriculture program specialist	12/10	1	02/11	Advertising	\$127,361		\$127,361
6336	1.00	Grants/contracts officer	5/09	20		Reviewing applications	119,299		119,299
6355	1.00	Administrative assistant	12/10	1	02/11	Advertising		\$102,200	102,200
12626	0.50	Veterinarian I	01/10	12	07/11	Position was budgeted with federal funds for the	71,017		71,017
						2009-11 biennium. Due to a reduction in federal			
						funds, the position has been unfilled. The executive			
						budget reclassifies the position and moves the			
						position to the Business Development program area.			
27697	1.00	Pending classification	Never filled	18	02/11	Advertising (new position added by 2009 Legislative	54,383	50,199	104,582
						Assembly)			
	1.00	Not classified	Never filled	6	05/11	Position added by the 2009 Legislative Assembly	54,383	50,199	104,582
						with a July 1, 2010, start date			
	1.00	Not classified	Never filled	18	07/11	Position added by the 2009 Legislative Assembly		104,582	104,582
						without funding for the 2009-11 biennium			
_	6.50						\$426,443	\$307,180	\$733,623
616 - State Se	ed Departi	ment							
6386	1.00	Director of field seeds programs	03/05	70	07/11	Evaluating strategic plan, possible reassignment		\$129,550	\$129,550
6392	1,00	Laboratory technician II	05/10	8	07/11	Evaluating area		82,200	82,200
6393	0.50	Seed analyst I	05/05	68	07/11	Fill upon impending retirement in seed lab		51,494	51,494
6398	1.00	Senior seed analyst	06/09	19	07/11	Fill upon impending retirement in seed lab		97,807	97,807
6407	1.00	Seed production & lab specialist	10/10	3	03/11	Reorganizing - Plan is to reduce to .5 and fill		154,785	154,785
6410	0.50	Seed inspector I	09/99	136	Unknown	Fill depending on retirement or resignation in program		25,743	25,743
6411	1.00	Senior seed inspector	08/04	77	07/11	Planned internal promotion		105,174	105,174
6414	1.00	Seed inspector II	08/10	5	04/11	Filling with field seed/regulatory inspector		121,918	121.918
	7.00							\$768,671	\$768,671
_									
627 - Upper G	Great Plains	Transportation Institute							
18500	1.00	Senior software engineer	10/10	3	03/11	Plans are to advertise pending contract renewal		\$231,430	\$231,430
22856	1.00	Associate research fellow	02/10	11	04/11	Plans are to advertise in March 2011		191,675	191,675
24714	1.00	Associate research fellow	08/10	5	Unknown	Position on hold pending additional funding		234,160	234,160
26735	1.00	Administrative assistant	03/10	10	Unknown	Position on hold pending additional funding		109,578	109,578
26743	1.00	Instructional designer	09/09	16	03/11	Advertising		136,770	136,770
_	5.00			, -		· ·-· - · ·-· · · · · · · · · · · · · ·		\$903,613	\$903,613
==									
628 - Branch	research s	tations							
19219	0.50	Accounting/finance professional	09/10	4	04/11	Will be recruiting	\$56,738		\$56,738
20127	1.00	Asst research extension center specialist	08/10	5	01/11	Offer pending	97,276		97,276
26216	1.00	General science professional	08/10	5	03/11	Will be recruiting	52,500		52,500
19699	1.00	Asst research extension center specialist	10/10	3	02/11	Recruiting	132,300		132,300
26273	1.00	Natural/physical science technician	12/10	1	02/11	Recruiting	,,	\$59,186	59,186
	4.50			•	0211	1.4	\$338,814	\$59,186	\$398,000
_								********	\$355.000
630 - NOSU E	xtension S	Service							
25323	0.25	Accounting/finance professional	10/10	3	04/11	Will be recruiting	\$46,470		\$46,470
19229	1.00	Extension agent	08/09	17	Unknown	Recruiting	410,410	\$82,778	82,778
20358	1.00	Extension agent	04/10	9	03/11	Recruiting		71,926	71,926
21348	1.00	Extension agent	08/10	5	02/11	Offer pending	78,640	47,750	126,390
23436	1.00	Extension agent	01/09	24	N/A	Funding ended. Position will be closed.	70,040	61,400	61,400
27366	1.00	Extension agent	03/10	10	Unknown	Recruiting		63,400	63,400
20254	1.00	Extension agent	11/10	2	05/11	Department reorganizing	128,578	03,400	128,578
20234	1.00	Extension agent Extension specialist	06/10	7	05/11	Department reorganizing Department reorganizing	152 488		152,488
20996 18581	0.05	Chair/head	05/10 07/10				14,282		•
				6	03/11	Recruiting			14,282
19702	0.15	Professor	07/10	6	05/11	Offer pending	26,828		26,828
19348	0.05	Chair/head	02/10	11	07/11	Chair duties are currently being reassigned	13,876	40 575	13,876
19397	1.00	Educational services technician	04/10	9	N/A	Funding ended, Position will be closed.		48,570	48,570
27287_	1.00	Extension agent	07/10	6	Unknown	Recruiting	8464 460	70,800	70,800
_	9.50						\$461,162	<u>\$446,624</u>	\$907,786

Janu<u>an-70</u>11

Janu

638 - Northern Cros Stitute

ho vacani posalons

	,,,,,,,,,,,,,,,,,,,,,,,,,,,,,,,,,,,,,,,	acanii po	300013							
640 - N	Azin Resea	irch Cer	nter							
2	1765	0.60	Accounting/finance professional	12/10	1	04/11	Will be recruiting	\$116,352		\$116,352
2:	5323	6.70	Accounting finance professional	10/10	3	04/11	Will be recruiting	130,116		130,116
2i	0247	1 60	General maintenance	12/10	1	03/11	Will be recruiting	103,580		103,580
18	5580	0.72	Chamnead	07/10	6	03/11	Recruiting	206,192		206,192
26	0848	0.85	Professor	08/09	17	04/11	Department reorganizing	165,667		165,667
	3260	1.00	Natural/physical science technician	05/10	8	02/11	Recruiting	61,150		61,150
		1.00	International exchange scientist	12/10	1	04/11	Will be recruiting	01,100	\$42,400	42,400
		0.89	Professor	09/08	28	04/11	Recruiting	163,393	472,400	163,393
		1 60	Natural pn., sical science professional	12/10	1	03/11	Will be recruiting	100,000	68,400	68,400
		1.60	General science professional	08/10	5	Unknown	Supervisor is currently serving as interim chair		62,200	62,200
		0 50	Professor	07/10	6	05/11	Offer pending	89,426	02,200	89,426
		0.90	Professor	07/10	6	Unknown	Faculty member is currently assigned to a temporary	215,478		215,478
			7100000	01710	v	Oma, Om	appointment	210,470		213,470
19	9998	0.60	Assistant professor	05/09	20	05/11	Department reorganizing	80,122		80,122
		1 00	International exchange scientist	11/10	2	04/11	Will be recruiting	50,122	131,200	131,200
		1 60	Natural/physical science professional	10/10	3	01/11	Filled	69,888	131,200	69,888
		1 GG	Postacciarai researan fellow	04/10	9	N/A	Funding ended, Position will be closed.	00,000	90,438	90,438
		0.90	Assistant professor	08/10	5	04/11	Recruiting	149,429	55,455	149,429
15	848	1 60	General science professional	09/10	4	05/11	Will be recruiting	77,660		77,660
25	254	0.50	Postaoctoral research feilaw	07/10	6	N/A	Funding ended. Position will be closed.	,	38,758	38,758
15	348	0.60	Chairihead	02/10	11	07/11	Chair duties are currently being reassigned	166,525	00,100	166,525
	1	6.96					Silen about and surround, boding to a song inst	\$1,794,978	\$433,396	\$2,228,374
									* · · <u>1 - : - :</u>	
649 - A	gronomy S	Seed Fa	rm							
	No va	cant pos	sitions							
670 - R	acing Corr	nmissio	n							
	No va	cant pos	sitions							
NATUR	RAL RESOL	URCES.	AND HIGHWAYS							
701 S	tate Histor	ical Soc	ciety							
6	465	1.00	Administrative assistant III	08/10	5	03/11	Filled	\$104,592		\$104,592
709 - C	ouncil on t	the Arts								
	No va	cant pos	sitions							
		•								
720 - G	ame and F	ish Dep	artment							
	No va	cant pos	sitions							
750 - P	arks and R	decreation	ол Department							
â	711	1.00	Devils Lake park ranger	09/10	4	02/11	Applications received	\$115,229		\$115,229
			•				••			
770 - S	tate Water	Commis	ssion							
â	729	1.00	Engineer manager I	12/10	1	03/11	Position analysis and review	\$218,688		\$218,688
		1 00	Engineering technician III	10/10	3	02/11	Interviewing	106,048		106,048
		2 60			•			\$324,736		\$324,736
										4
801 - D	epartment	of Tran	Sportation							
	•	1 00	Deputy - Not classified	10/10	3	01/11	Filled		\$300,021	\$300,021
			Admin transponation engineer (11/10	2	01/11	Filled		164,015	\$164,015
			Transponation teannican II (Fargo)	12/10	1	01/11	Filled		117,070	117,070
			Licensing specialist (12/10	1	01/11	Filled		96,717	96,717
			Transportation technician II (Jamestown)	11/10	2	01/11	Filled		109,999	109,999
			Transportation tearnician I (Grana Forks)	10/10	3	01/11	Filled		123,446	123,446
			Transportation technician I (Grand Forks)	11/10	2	01/11	Filled		103,077	103,077
			Transponance technician il (Kingeei/Francay)	08/10	5	01/11	Filled		130,514	130,514
			Administrative officer is	06/10	7	02/11	Recruting		146,620	146,620
			Transportation technician II (Valley City)	10/10	3		Recruiting		113,372	113,372
			Transportation engineer til	09/10	3 4	02/11			201,457	201,457
		100	Admin transportation engineer I		3	02/11	Recruiting		158,059	158,059
			Dilver's scense examiner i	10/10		03/11	Recruting Recruting		85,477	85,477
c	0001		Direct a Busines expensive 1	12/10	1	02/11	Recruiting		03,477	65,411

1 (,	Januar (UT)
6902		Driver's license examiner supervisor	12/10	1	02/	Recruiting		133,100	,100
7113	1700	Transportation technician II (Selfridge)	12/10	1	02/11	Recruiting and interviewing		105,683	105,683
7387	1.00	Transportation technician I (Williston)	12/10	1	02/11	Recruiting and interviewing		115,916	115,916
7390	1.00	Transportation technician I (Williston)	04/10	9	03/11	Recruiting and interviewing		89,759	89,759
7547	1.00	Storekeeper II	12/10	1	02/11	Recruiting and interviewing		94,459	94,459
7522	1.00	Fleet & equipment tech III (Minot)	10/10	3	03/11	Recruiting open until filled		120,310	120,310
7543	1.00	Fleet & equipment tech ! (Williston)	01/10	12	03/11	Recruiting open until filled		109,542	109,542
6973	1.00	Research analyst IV	04/10	9	03/11	Recruiting and reclassified		181,134	181,134
7842	1.00	Administrative staff officer II	06/10	7	02/11	Recruiting and reclassified		140.851	140,851
7322	1.00	Transportation technician III (Dickinson)	12/10	1	02/11	Recruiting open until filled		119 363	119,363
7738	1.00	Engineering technician IV (Dickinson)	06/10	7	02/11	Offer pending		135,191	135,191
7765	1.00	Engineering technician II	04/10	9	02/11	Offer pending		181,134	181,134
7714	1.00	Transportation engineer II	11/10	2	03/11	Position moved to different division; will post soon		159 429	159,429
6989	1.00	Transportation engineer II	10/10	3	05/11	Reclassifying		156.708	156,708
6971	1.00	Planner II	10/10	3	03/11	Reclassifying		141,886	141,886
24733	1.00	Transportation engineer III	12/10	1	02/11	Reorganization		193,046	193,046
	29.00							\$4,027,355	\$4,027,355
	284.35	Total all agencies					\$14,547,623	\$23,818,392	\$38,366,015

NOTE: This report does not include North Dakota University System campuses since the University System receives a "block grant" general fund appropriation.

HB 1009 Jan. 26, 2011 Attachment 3

Testimony for House Bill 1009

Mr./Mrs. Chairperson and distinguished committee members, I am Wyatt Bachmeier from the Granville FFA Chapter. I have been showing livestock, and exhibiting projects in the state fair since the fourth grade. Every year after the North Dakota State Fair, I get a much appreciated check for premiums. Now it doesn't cover the costs of my entries, but it's more in the meaning than the dollar value. On a first hand account from the people I have met, I know that most people truly come to the fair to look and the exhibits and visit the animals. I fear without the premiums, the amount of fair entries could decrease swiftly. Ultimately decreasing the fair's attendees; which as we all know would decrease our state funds. My Grandpa has told me North Dakota is like a farm family. The Government is like the parents who work to keep the household running. The everyday people are like the kids who work for their parents as much as they can. In return the parents may give a small gift, and the kids appreciate the thought and continue to work. The point is, the people of our state are the ones who bring in North Dakota's income, and any incentive given the public large or small is valued; having said that I encourage a Do Pass recommendation for House Bill 1009. Thank you.

Mr/Madam Chairperson and members of the committee, my name is Kristi Tonnessen from the Granville FFA Chapter. I am testifying in favor of House bill number 1009 because of my involvement in the North Dakota State Fair. I have been exhibiting at the state fair for the past ten years first starting with 4-H projects and more recently, both 4-H and FFA projects. As the first two lines of the FFA motto "Learning to Do, Doing to Learn" state, FFA members are truly living that motto with the projects they exhibit at the state fair. Many of those projects are the culmination of many hours and in the case of livestock, years of work. The past few years, I have exhibited my registered dairy cattle at the fair. Although showing animals is extremely expensive, I don't do it for the profit. I show because of the experience. I have met numerous people who have made this learning experience very worthwhile. One of my favorite aspects of showing dairy cattle is demonstrating to the public how important the dairy industry is. For example, during milking times at the state fair, many public spectators come to our barn to watch this process. It is unbelievable that many people have never seen a cow being milked before. As I previously stated, I show for the experience, but the premiums I earn from the shows certainly help with expenses. It takes a lot to show from materials, feed, bedding, displays, and even camping fees in order to exhibit at the state fair. I truly think many people have forgotten the basis of a state fair. The North Dakota State Fair has a long history of 4-H and FFA students exhibiting their projects to the public and agriculturists exhibiting their animals and products. It's very important to encourage our youth to get more involved with fair activities rather than just the carnival rides and concerts. In sum, I hope that you as members of this committee give House bill number 1009 a 'do pass' recommendation.

4H Speech

Good Morning. My name is Morgan Costa and I'm from Bottineau North Dakota. I am a 16 year old member of the Rocky Tops 4H club in Bottineau County. I began in 4H at the age of 10 and over the past 6 years my experiences with showing at the North Dakota State fair has helped me grow in to a better more self assured person. Specializing in poultry Best of Breed and Showmanship I am expected to have an extensive knowledge of the animals and to be able to articulate this to the judges. This helps me to speak in front of an audience, and in turn increases my confidence, making me more comfortable with people of all backgrounds. I've also made long lasting friendships with people from all over the state. These friendships would not have been possible without the support given us by the State Fair Association.

The States Fair Association supports 4H by providing premium money for exhibits. These premiums are needed for things such as paying fair expenses, like camping spots, furthering a flock or venturing in to new types and breeds of birds, thus inspiring a desire to learn and grow. Without the use of this money, coming from a family with five children all involved in 4H, we would not be unable to do these things. And as I stand here, before this distinguished committee, I ask you to consider something. Would a 16 year old girl from a small rural town have ever realized the dream of speaking for hundreds of others from across the state without your support?



1020 20th Avenue SW PO Box 940 Minot, North Dakota 58702-0940 HB 1009 Jan. 26, 2011 Attachment 6

Telephone: 701.852.6000 Facsimile: 701.838.2488 e-mail: chamber@minotchamber.org www.site: minotchamber.org

January 25, 2011

Representative Jeff Delzer, Chair House Appropriations Committee North Dakota House of Representatives 600 Boulevard Avenue Bismarck, ND 58505

Dear Representative Delzer:

I am writing to you to express the support of the Minot Area Chamber of Commerce for HB 1009 which contains funding for the North Dakota State Fair. For the record, I have registered with the Secretary of State to lobby on behalf of the Minot Chamber and my lobbyist number is #267.

Before I identify individual funding items, let me take this opportunity to say thank you for the funding that the 2009 legislature provided to rebuild the Grandstand at the North Dakota State Fair. It is indeed a grand structure, and something all North Dakotans can be proud of. As a drawing card for the Fair, the Grandstand should bring in more people to see how the Fair showcases our number one economic activity, agriculture.

Specifically, the Chamber is in support of the request for premium dollars which are paid out to exhibitors of winning entries at the Fair and as I'm sure you will hear from the FFA and 4-H youth, the premiums serve as a motivation for them. The second item is the bond payment, which is \$210,000, and the bond will be paid off during the 2011-2013 biennium.

It would also be helpful, as the legislature looks at funding infrastructure improvements, to have you consider adding the improvements to the parking areas and more specifically the handicap parking areas. The Expo Barn is 30 years old and the NDSF has already made many improvements to this facility over the years, including replacing the roof on the wings of the barn. The roof of the main bay must still be repaired and State funding of this project could help to see that it is completed in a timely manner.

Thank you for the opportunity to provide this testimony.

Respectfully,

John MacMartin, CCE

President

Partners In Progress
The Minot Area Chamber of Commerce and You!



House Appropriations Committee Education and Environment Division House Bill 1009 North Dakota State Fair Association



North Dakota State Fair Association Renae Korslien, General Manager

Ending Cash \$2,818,018.38

- 1. If you look on page 26 & 27 Grandstand Summary
 - a. Acts were paid

i.	Brooks and Dunn	\$560,000
ii.	KISS	\$714,600
iii.	Eric Church	\$ 35,000
iv.	Sugarland	\$325,000
٧.	Darius Rucker	\$110,000
vi.	Buckcherry	\$100,000

i. Total = \$1,844,600

These acts are guaranteed this payment at the time the contract is signed, which is usually December or January. We have not had to pay these acts in advance because of the reputation we carry in the "fair" industry as they know we have the money guaranteed. If the show gets rained out the Fair receives no revenue for the performance. However, we are still required to pay the contract amount as well as the lighting, sound, labor, etc.

- 2. Our belief is that we have to earn the money before we can spend it. We had a good fair last year and this year the Board has put those earnings back into the budget for capital improvements, maintenance and repair, and increased utility costs.
 - a. Capital Improvements = \$663,500
 - i. Asphalt \$232,000
 - ii. Electrical/recycle for camping = \$195,500
 - iii. Electrical/ lights gate C/West lot = \$28,500
 - iv. Overhead door in theater = \$7,500
 - v. Grandstand Construction = \$200,000
 - b. Building maintenance and repair = \$385,300
 - c. Utilities paid last yr = \$382,760 budgeted this year \$402,000
 - i. Before the announcement of rate increase in electricity

Total Capital improvements = \$663,500 Maintenance and Repairs = \$385,300 Utilities \$402,000

Total = \$1,450,800

Mr. Chairman and members of the Senate Appropriations Committee:

My name is Jayce Doan. I live at McKenzie, ND and I have been a 4-H member for 10 years. I am also a State 4-H Ambassador. During my time in 4-H I have exhibited at the state fair each year in both the animal and static divisions. I look forward to seeing the results of my many long hours of hard work, as well as seeing what other kids have exhibited. The premium money that is given by the state fair, although it is not a large amount for each ribbon, helps to offset some of the expense I have to do these projects. Many 4-h'ers look forward to this premium money and sometimes it is the only way for them to be able to do other projects – projects that help to keep kids involved in worthwhile things and out of trouble. This premium money is a worthwhile investment in the youth of our state. I would like to encourage the committee to keep the funding for 4-H in the state budget.

Thank you!

Hello, my name is Nicolas Costa and I am 11 years old. I've been showing animals at State Fair for 2 years. I have found that showing is fun and has helped me learn a lot. The money I get is very helpful to me so I can buy more chickens for the next year. If I do well and get extra money then the extra money is used to buy different kinds of birds such as ducks and pheasants. I also have learned confidence which helps me to talk to you today. So something as small as a few dollars a kid can help them to grow and learn more. Thank you.

Good Afternoon. My name is Morgan Costa and I'm from Bottineau North Dakota. I am a 16 year old member of the Rocky Tops 4H club in Bottineau County. I began in 4H at the age of 10 and over the past 6 years my experiences with showing at the North Dakota State fair has helped me grow in to a better more self assured person. Specializing in poultry Best of Breed and Showmanship I am expected to have an extensive knowledge of the animals and to be able to articulate this to the judges. This helps me to speak in front of an audience, and in turn increases my confidence, making me more comfortable with people of all backgrounds. I've also made long lasting friendships with people from all over the state. These friendships would not have been possible without the support given us by the State Fair Association.

The States Fair Association supports 4H by providing premium money for exhibits. These premiums are needed for things such as paying fair expenses, like camping spots, furthering a flock or venturing in to new types and breeds of birds, thus inspiring a desire to learn and grow. Without the use of this money, coming from a family with five children all involved in 4H, we would not be unable to do these things. And as I stand here, before this distinguished committee, I ask you to consider something. Would a 16 year old girl from a small rural town have ever realized the dream of speaking for hundreds of others from across the state without your support?

I encourage you to fulfill the State Fair's financial request for repairs to the Expo Barn roof and for the funding of Premium Money. I as an exhibitor at the fair spend most of my time under the roof of the Expo Barn. The leaks in the roof were frustrating to many of us with animals, as we had to be sure not to let our bags of feed or our pens get too wet. Exhibitors always hauling fresh bedding back and forth caused a disturbance to fair goers walking though the barn.

The premium money that I get at the fair is a large part of my showing sheep at this competition. Showing livestock is a way of life, its part of the business. Yes, we show for the fun of it but I think getting premium money keeps younger kids in 4-H and FFA wanting to do it.

Thank you for listening to me and I hope that you will give the State Fair the money they are asking for.

Codee Gilbertson Kenmare FFA I support the H1009 and the State Fair's financial request for repairs to asphalt and the Expo Barn roof. Personally, I have spent a lot of time around the fair grounds as well as in the Expo Barn. I started showing cattle at a young age. Through the years, I have developed skills necessary to succeed in the future as a cattle person. Not only me, but others I know, have learned life long values and dedication to our responsibility for our work. Attending and showing at the North Dakota State Fair and spending time in the Expo Barn has allowed me to meet life long friends and people that have helped lead me down the right path for the next step in my life. I really appreciate the Expo facility and all it has to offer. Please support the North Dakota State Fair's request for funding.

Caleen Crider Kenmare FFA



1020 20th Avenue SW PO Box 940 Minot, North Dakota 58702-0940 Telephone; 701.852.6000 Facsimile; 701.838.2488 e-mail; chamber@minotchamber.org www.site; minotchamber.org

March 1, 2011

Senator Ray Holmberg, Chair Senate Appropriations Committee North Dakota State Senate 600 Boulevard Avenue Bismarck, ND 58505

Dear Senator Holmberg:

I am writing to you to express the support of the Minot Area Chamber of Commerce for HB 1009 which contains funding for the North Dakota State Fair. For the record, I have registered with the Secretary of State to lobby on behalf of the Minot Chamber and my lobbyist number is #267.

Before I identify individual funding items, let me take this opportunity to say thank you for the funding that the 2009 legislature provided to rebuild the Grandstand at the North Dakota State Fair. It is indeed a grand structure, and something all North Dakotans can be proud of. As a drawing card for the Fair, the Grandstand should bring in more people to see how the Fair showcases our number one economic activity, agriculture.

Specifically, the Chamber is in support of the request for premium dollars which are paid out to exhibitors of winning entries at the Fair and as I'm sure you will hear from the FFA and 4-H youth, the premiums serve as a motivation for them. The second item is the bond payment, which is \$210,000, and the bond will be paid off during the 2011-2013 blennium.

It would also be helpful, as the legislature looks at funding infrastructure improvements, to have you consider adding the improvements to the parking areas and more specifically the handicap parking areas. The Expo Barn is 30 years old and the NDSF has already made many improvements to this facility over the years, including replacing the roof on the wings of the barn. The roof of the main bay must still be repaired and State funding of this project could help to see that it is completed in a timely manner.

Thank you for the opportunity to provide this testimony.

Respectfully,

L. John MacMartin, CCE

John MacMartin

resident











Annual Report

what a grand grand

ndstatefair.com

2010 NORTH DAKOTA STATE FAIR ANNUAL MEETING

Call to Order & Comments Gary Knell, President

Welcome 🚲 🔆

Minot Area Chamber of Commerce

Introduction of Board Members

Gary Knell

Confirmation of County Delegates Renae Korslien, Manager

Minutes of 2009: Annual Meeting Kandi Mikkelson; Secretary

Honorary Membership

Gary Knell

4-H Report

State: 4-H Office

State FFA: Office

Fair Manager's Report

Renae Korslien

Fair Dates

Renae Korslien

Foundation:

Todd Berning

Election of Directors

Gary Knell District 3: Dennis Wendel

District 6: Kandi Mikkelson

District 9: Lee Ann Karsky

Open Questions & Discussion

Gary Knell

TABLE OF CONTENTS


MAP - DISTRICTS OF NORTH DAKOTA STATE FAIR
FAIR DATES
ATTENDANCE RECORDS
FAIR OFFICIALS
DISTRICTS - DIRECTORS4
STAFF & SUPERINTENDENTS5-13
REPRESENTATIVES ON ARENA BOARD
CARNIVAL14
HONORARY MEMBERS14-17
SPONSORS18
ANNUAL STATEMENT19-25
GRANDSTAND SUMMARY26-27
PREMIUMS28
THIRTY-ONE YEAR COMPARISON29
GROWTH30
ENTRY COMPARISON31
SALES TAX RECAP32
NEWSPAPER CLIPPINGS SUMMARY32
CAPITAL IMPROVEMENTS33-40
MONEY PAID TO STATE GOVERNMENT41
BOARD MINUTES SUMMARY42
SEPTEMBER 2010 AUDIT REPORT45



The 2010 North Dakota State Fair

Thank you for recognizing the important role the State Fair plays in North Dakota. The State Fair is grateful for the continued interest of the ND legislature. With your support the 2010 State Fair was full of successes.

- The Fair finished construction of the North Dakota State Fair Grandstand within budget and prior to the start of the 2010 State Fair.
- The 2010 total nine day attendance was 308,641, the largest attendance we've seen in 45 years!
- Total competitive exhibits and entries totaled 44,794.
- The Grandstand Country Showpass and KISS concert sold out for the first time in the Fair's history.
- All of the 600 commercial vendor spaces were sold out prior to the start of the Fair.






Competitive Exhibits at the State Fair

The North Dakota State Fair continues to be the showplace for the best of North Dakota. Categories put on display at the Fair include Ag Products, Arts & Crafts, Beef, Culinary, Dairy, Education, Flowers, Goats, Swine, Horses, Meat Products, Needlework, Photography, Poultry, Rabbits, Sheep & Wool and Writing. In 2010 the North Dakota State Fair was home to 44,794 static and livestock exhibits.

4-H and FFA at the State Fair

The State Fair recognizes the vital role that 4-H and FFA play in growing the next generation of North Dakotans. The exhibits put on display by these students help educate North Dakotans on the very important role that agriculture plays within our state.



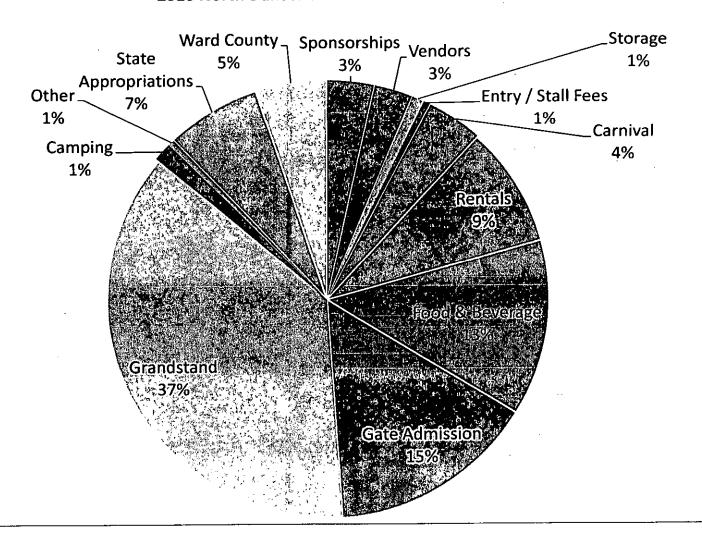
In planning for the 2011 and 2012 North Dakota State Fairs the Fair is asking for the approval of HB1009 as it is currently written and includes:

- 1. **Premium dollars.** Premiums, prizes paid out to the exhibitors of winning entries at the Fair, serve as motivation to North Dakota's youth.
- 2. **Bond payment.** This is a request for the \$210,000 bond payment, which will be paid off during the 2011-2013 biennium.

The Fair is also asking the legislature to consider funding the following repairs on the Fairgrounds:

- Asphalt. Asphalt on the Fairgrounds is in continual need of repair. Each year we invest money
 from our operating funds to repair damaged areas. This year we need to repair additional areas
 on the Fairgrounds including the asphalt that houses the majority of our handicapped parking.
 The estimate we received for this project is \$1,765,000.
- Expo Barn. This 30 year old barn is used year round and each day of the Fair it houses livestock, putting North Dakota's ag products on display. We have already replaced the roof on the wings of the barn and installed new exhaust fans but the roof of the main bay must still be repaired at an estimated cost of \$283,106.


2010 North Dakota State Fair Revenue Sources



2010 North Dakota State Fair FFA Entries by School

School	Total Entries
Belfield	61
Berthold	71
Beulah	681
Bismarck	976
Bottineau	112
Bowman	33
Carrington	341
Center	235
Colfax- Richland 44	2338
Crosby- Divide Co	5
Des Lacs/Burlington	228
Dickinson	6
Drake	42
Enderlin	2
Fessenden	423
Garrison	408
Glen Ullin	. 50
Grant Co.	50
Granville	1754
Grenora	2
Gwinner	34
Harvey	799
Hazen	8
Hebron	15
Hettinger	_20
Jamestown	8
Kenmare	99
Killdeer	72
Kindred	741
Lakota	60
LaMoure	72
Larimore	58
Leeds	26
Lidgerwood	69
Lisbon	96
Maddock	36
Mandan	104
Max	154
McClusky	316
Medina	52

School	Total Entries
Minot	2342
Mohall	159
Mott/Regent	20
Napoleon	172
New England	2
New Salem	207
Oakes/SC	2529
Park River	20
Parshall	. 57
Powers Lake	8
Rolette	84
Rolla	41
Rugby	124
Scranton	205
Skills - Dickinson	2
Skills - Minot	15
South Heart	5
St John	8
Stanley	162
Tappen	65
Tioga	_ 2
Towner	278
Turtle Lake/Mercer	37
Velva	362
Wahpeton	4029
Washburn	95
Watford City	58
Westhope/Newburg_	12
Williston	23
Wishek	85
Wyndmere	57



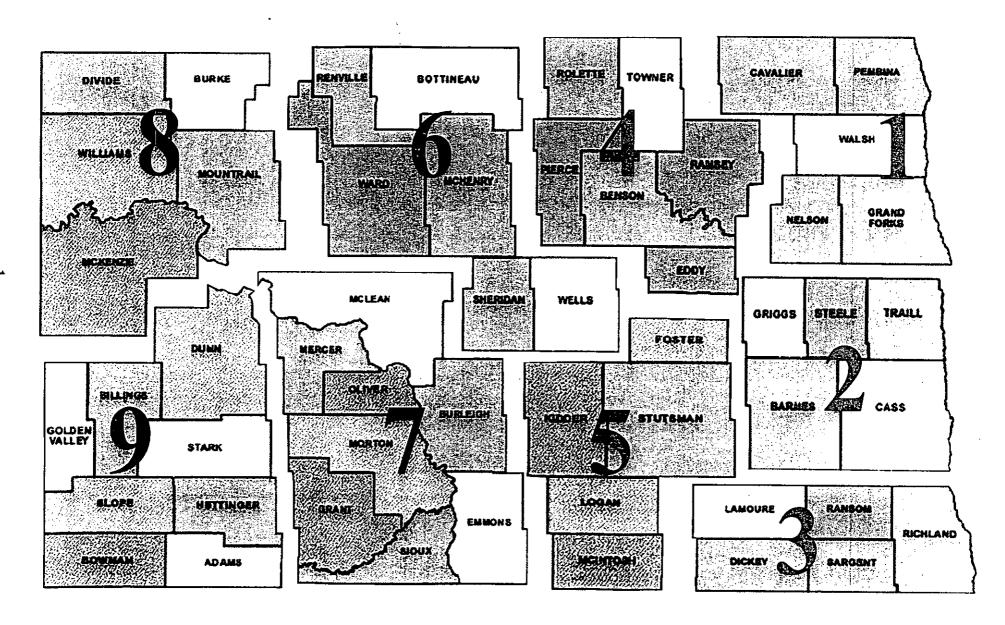
2010 North Dakota State Fair 4-H Entries by County

County	Total Entries
Adams	25
Barnes	381
Benson	115
Fort Berthold	0
Bottineau	121
Bowman	82
Burke	44
Burleigh	388
Cass	621
Cavalier	103
Dickey	210
Divide	102
Dunn	57
Eddy	140
Emmons	106
Foster	150
Golden Valley	0
Grand Forks	232
Grant	62
Griggs	81
Hettinger	81
Kidder	153
LaMoure	110
Logan	39
McHenry	594
McIntosh	·57
McKenzie	213
McLean	390
Mercer	346
Morton	150
Mountrail	405
Nelson	166
Oliver	45
Pembina	338
Pierce	83
Ramsey	340
Ransom	133
Renville	216
Richland	211

County	Total Entries
Rolette	82
Sargent	0
Sheridan	98
Sioux	0
Slope	15
Stark-Billings	215
Steele	19
Stutsman	458
Towner	151
Traill	161
Walsh	246
Ward	1060
Wells	117
Williams	327



Districts of the North Dakota State Fair Association



ND STATE FAIR DATES & ATTENDANCE

1966 July 16-22	152,769	1989 July 21-29	230,566
1967 July 15-21	144,596	1990 July 20-28	226,949
1968 Aug 25-31	143,662	1991 July 19-27	240,291
1969 Aug 21-27	127,369	1992 July 24-Aug 1	244,236
1970 July 23-29	150,223	1993 July 23-31	244,248
1971 July 19-25	157,884	1994 July 22-30	250,150
1972 July 17-23	188,355	1995 July 21-29	260,041
1973 July 16-22	197,857	1996 July 19-27	248,154
1974 July 15-21	206,327	1997 July 18-26	233,004
1975 July 21-27	227,259	1998 July 24-Aug 1	236,140
1976 July 19-25	231,937	1999 July 23-31	210,840
1977 July 18-24	249,536	2000 July 21-29	206,584
1978 July 17-23	258,674	2001 July 20-28	208,601
1979 July 16-22	254,864	2002 July 19-27	211,126
1980 July 18-26	251,345	2003 July 18-26	217,587
1981 July 17-25	261,376	2004 July 23-31	243,024
1982 July 16-24	285,067	2005 July 22-30	244,874
1983 July 15-23	300,790	2006 July 21-29	247,970
1984 July 20-28	296,597	2007 July 20-28	248,501
1985 July 19-27	279,782 ⁻	2008 July 18-26	239,449
1986 July 18-26	237,314	2009 July 24-Aug 1	296,919
1987 July 17-25	247,569	2010 July 23-31	308,641
1988 July 22-30	248,267		

FAIR BOARD PRESIDENT

09/65 - 10/70	Morris Harrington
11/70 - 10/80	Jack Wilkinson
11/80 - 01/84	Robert Velure
02/84 - 11/88	Delbert Clark
12/88 - 11/99	Ed Schmidt
12/99 - 11/04	Jerry Effertz
12/04 - Present	Gary Knell

FAIR BOARD VICE PRESIDENT

09/65 - 10/70	Jack Wilkinson
11/70 - 01/79	Bob Kemp
02/79 - 10/80	Bill Plath
11/80 - 01/84	D. D. Clark
02/84 - 11/88	Dan Duerre
12/88 - 11/01	Tim Faller
11/01 - Present	Charles Meikle

FAIR BOARD SECRETARY

09/65 - 10/76	Morris Nelson
11/76 - 10/84	Merwyn Larsen
11/84 - 11/88	Delores Stromme
12/88 - 11/05	Dick Jensen
12/05 - Present	Kandi Mikkelson

FAIR BOARD TREASURER

09/65 - 10/74	Ed Goerger
11/74 - 10/82	Steve Tuchscherer
11/82 - 01/84	Dan Duerre
02/84 - 11/88	Ed Schmidt
12/88 - 05/92	Delores Stromme
11/92 - 11/01	Charles Meikle
11/01 - 11/04	Gary Knell
12/04 – 11/07	Tim Clark
11/07 - Present	Lee Ann Karsky

STATE FAIR DISTRICTS AND DIRECTORS

District #1
09/65 - 08/78
09/78 - 11/94
12/94 - Present

Robert Kemp, Hamilton*
Wayne Trottier, Northwood
Neil Fleming, Cavalier

District #2

09/65 - 10/74 11/74 - 05/80 06/80 - 10/93 11/93 - 11/08 12/08 - Present Paul Cripe, Amenia*
Bill Plath, Davenport*
D. D. Clark, Cooperstown*
Tim Clark, Fargo
Kelly Hanson, Hannaford

District #3

09/65 - 10/74 11/74 - 10/83 11/83 - 02/89 03/89 - Present

Ed Goerger, Barney Floyd Fode, Jud* Fran Vculek, Crete* Dennis Wendel, LaMoure

District #4

09/65 - 10/66 11/66 - 10/82 11/82 - 05/92 06/92 - Present Harold Hofstrand, Leeds Steve Tuchscherer, Rugby* Delores Stromme, Devils Lake Connie Hanson, Devils Lake

District #5

09/65 - 07/83 11/83 - Present Jack Wilkinson, Montpelier* Charles Meikle, Spiritwood

District #6

09/65 - 10/80 11/80 - 06/89 07/89 - 11/04 12/04 - Present W. M. Harrington, Minot* Dan Duerre, Mohall* Jerry Effertz, Velva Kandi Mikkelson, Minot

District #7

09/65 - 10/76 11/76 - 11/00 11/00 - Present Morris Nelson, Washburn Ed Schmidt, Max Gary Knell, Hazen

District #8

09/65 - 10/75 11/75 - 10/84 11/84 - 5/07 6/07 - Present Newman Power, Crosby* Merwyn Larsen, Flaxton Dick Jensen, Williston* Butch Haugland, Ambrose

District #9

09/65 - 10/77 11/77 - 01/84 02/84 - 11/01 11/01 - 1/02 5/02 - Present Chris Roen, Bowman*
Robert Velure, Hettinger*
Tim Faller, Hettinger
Darwin Wilkie, Bowman
Lee Ann Karsky, Dickinson

^{*}Deceased

NORTH DAKOTA STATE FAIR STAFF

FAIR	MAN	IAG	ER

 11/65 - 07/69
 Myles Johnson*

 08/69 - 01/71
 Merle Dahle

 02/71 - 12/75
 Vern Stevick

 01/76 - 01/06
 Gerald Iverson

 01/06 - 12/09
 Robert Wagoner

 12/09 - Present
 Renae Korslien

ALL SEASONS ARENA MANAGER

 1975 - 1976
 Robert Bliss

 1976 - 01/06
 Gerald Iverson

 01/06 - 12/09
 Robert Wagoner

 12/09 - Present
 Renae Korslien

ASSISTANT MANAGER

1966 - ? Arvel Graving (part-time) 10/76 - 01/80 Lew Gates 11/81 - 11/90 Ron Staiger

05/08 – 12/09 Ron Staiger
Renae Korslien

OPERATIONS DIRECTOR

1966 - 1984 Gordon Johnson (County Fair Prior 1966)

1984 - 1985 Maurice Goeser 1985 - 2009 Dennis Voeller

CONTRACTS & EVENT COORDINATOR

2009 – 2010 Dennis Voeller

MAINTENANCE STAFF

 10/79 - 03/90
 Lester Tandberg

 1984 - 1992
 Gordon Johnson

1987 - 1994 Ron Fix

1988 - 1994Terry Withers1981 - PresentCraig Rudland1990 - 1995Jimmy Wimberly

 1994 -1995
 Tim Healy

 1994 - 1999
 Dan Schmidt

 1995 - 2000
 Ken Sisk

 1995 - Present
 Steve Hoff

 1998 – 2009
 Trevor Rudland

 1993 – 2004
 Rick Rostad

 2000 - 08/01
 Ray Webb

2004 – Present Todd Evanoff
2009 – Present Craig Marten
2010 – Present Dan Christensen

MAINTENANCE STAFF (con't) 2010 - Present

Dave Wierenga

	OFFICE PERSONNEL	Causia Laucan
	1969 - 1971	Connie Larson
	1972 - 1973	Becky Vogel
	1974	Charlane Hargrave
	1975 - 1976	Sally Brendle
	1977	Sally Brendle & Jane Bartholomay
	1978 - 1979	Jane Bartholomay
	1980	Jane Bartholomay, Laurie Fischer
	1981	Jane B., Laurie Fischer, Kandi Reinisch
	1982 – 1988	Laurie Fischer, Kandi Reinisch, Renae Korslien
	1989	Kandi Reinisch, Renae Korslien, Jane Bartholomay, Wendy Fix
	1990	Kandi Reinisch, Renae Korslien, Jane Bartholomay
	1991	Kandi Reinisch, Renae Korslien, Jane Bartholomay,
		Kristi Bertsch, Mechell Inman, Connie Johnson
	1992	Kandi Reinisch, Renae Korslien, Kristi Bertsch,
		Jane Bartholomay, Connie Johnson
	1993	Kandi Reinisch, Renae Korslien, Kristi Bertsch,
		Jane Bartholomay, Connie Johnson, Barb Quimby
	1994	Kandi Reinisch, Renae Korslien, Jane Bartholomay,
)		Connie Johnson, Sherri Koslofsky, Teresa Hynson
	1995	Renae Korslien, Jane Bartholomay, Teresa Hynson,
		Deanna Ness
	1996	Renae Korslien, Teresa Hynson, Deanna Ness,
		Vickie Cofer, Leslie Herslip
	1997	Renae Korslien, Teresa Hynson, Deanna Ness,
		Shawna Jaeger, Leslie Herslip
	1998	Renae Korslien, Teresa Hynson, Mandy Biberdorf,
		Shawna Jaeger, Leslie Herslip, Leah Moberg,
		Deanna Ness
	1999	Renae Korslien, Teresa Hynson, Mandy Biberdorf,
		Shawna Jaeger, Leslie Herslip, Cheyanne Erickson
	2000	Renae Korslien, Mandy Nelson, Jenny Adriance-Exner, Tanya
		Senechal, Alisha Kinzley
	2001	Renae Korslien, Mandy Nelson, Stephanie Schoenrock, Stacie
		Stein, Shelly Parish, Dana Gilstad, Kelly McDermott
	2002	Renae Korslien, Mandy Nelson, Stephanie Schoenrock,
		Stacie Stein, Shelly Parish, Jennifer Guidinger,
		Stacy Wolla, Kelly McDermott
	2003	Renae Korslien, Shelly Parish, Stephanie Schoenrock,
1		Jennifer Guidinger, Kim Reiswig, Denise Johnson
,	2004	Renae Korslien, Shelly Parish, Stephanie Schoenrock
		Jennifer Guidinger, Kim Rieswig, Denise Johnson
	2005	Renae Korslien, Shelly Parish, Jessica Bullinger,
		Amanda Hilliard, Kim Rieswig, Denise Johnson

OFFICE PERSONNEL (con't)

2006

2007

2008 - 2009

2010 - Present

Renae Korslien, Shelly Parish, Jessica Bullinger, Janelle Wald, Stacey Folstad-Magandy

Renae Korslien, Shelly Parish, Jessica Bullinger, Cheryl Jorgenson, Stacey Folstad-Magandy, Tracy Pelzer

Renae Korslien, Stacey Folstad-Magandy, Tracy Pelzer, Kristie Moldenhauer, Shannon Pearson

Tracy Pelzer, Stacey Folstad-Magandy, Kristie Moldenhauer, Shannon Pearson, Ashley Marburger, Kelsey Reinisch

STATE FAIR DEPARTMENTS

		STATE FAIR DEPARTMENTS
Ì	BEEF	
	1966 - 1971	Darrell Sundsbak
	1972 - 1975	Lynn Frey
	1976 - 1979	Bill Goheen
	1980	Steve Musch & Bill Goheen
	1981	Bill Goheen, Larry Widdel & Milt Korslien
	1982 - 1983	Larry Widdel, Milt Korslien & Bryan Sundsbak
	1984	Larry Widdel & Milt Korslien
	1985 - 1993	Milt Korslien & Mike Sundsbak
	1994 – 2005	Mike Sundsbak & Mary Peterson
	2006 – Present	Mike Sundsbak & Josh Sundsbak
	2000 - Present	Mike Suliusbak & Justi Suliusbak
	DAIRY	
	1966 - 1969	Bruce Martin
	1970	Bill Frost
	1971	Carl Sand
	1972 - 1973	Gaylen Sailer
	1974 - 1975	Tom B. Frost
	1976	Dale Carpentier
	1977	Neil Westergaard
	1978	Jeff Hagel
	1979 - 1982	Jeff Hagel & Debbie Hansen
	1983 - 1994	Debbie Hansen & Jack Hansen
	1995 - 1997	Kevin Misek & LaRee Misek
	1998 - 2000	Roger Scheibe
	2001 - 2002	Bill Davis
	2003 - 2005	Heidi Jo Brandt
	2006	Chris Kubal & Rachel Karsky
	2007	Rachel Karsky
	2008-Present	Don Ost
	SWINE & SHEEP	
	1966 - 1969	Phil Hanson
	1970 - 1971	Gladys Trottier
	1972	Tom Hanson
	1973 - 1975	Mark Schmidt & Garvin Osteroos
	1976	Jim Mostad
	1977 - 1982	Charles Weiser & Mark Schmidt
	1983	Mark Schmidt, Garvin Osteroos & Charles Weiser
	1984 - 1986	Mark Schmidt & Garvin Osteroos
	1987	Sonja Duerre & Taunia Martin
	1988 - 1989	Sonja Duerre & Leann Erickson
	1990	Leann Erickson
	1991 - 1992	Leann Erickson-Schafer
	1993	Ruth Scheresky
	1994	Leann Schafer & Ruth Scheresky
	1005 1000	Branda Navadvarsky

Brenda Novodvorsky

1995 - 1998

	•
SWINE & SHEEP (cont) 1999 2000 - 2002 2003 - 2004 2005 - Present	Brenda Novodvorsky & Brian Zimprich Brian Zimprich & Jessie Larson Brian Zimprich & Stephanie Johnson Brian & Stephanie Zimprich
GOATS 1982 - 1985 1986 1987 1988 - 1990 2004 - 2008 2009 2010 - Present	Mr. & Mrs. David Beuchler Ramona Keller & Charlene Martwick No Show Ramona Keller & Charlene Martwick Rodney Dannehl Luke Black Jason Mongeon
LLAMAS 1991 - 1993 1994 - 1996 1997 - 1998 1999 - 2000 2001 - 2003 2004 - 2008	Darlene Hochsprung Greg Jacobs Penny Sigloh Dave Sigloh Karla Erickson Sandy Dick
POULTRY & RABBITS 1983 - 1984 1985 - 1986 1987 1988 - 1989 1990 - 1997 1998 1999 2000 - 2001 2002 2003 - 2004 2005 - 2006 2007 2008-Present	Ken Eraas & Sonja Duerre Sonja Duerre Don Vitko Don Vitko & Gordon Jensen Don Vitko & Charlotte Pollestad Don Vitko & Carroll Lindstrom Vicki Olson, Ken & Susan Loe, Charlotte Pollestad & Sandy Wilson Vicky Olson and Ken & Susan Loe Vicky Olson, Deb Prock and Ken & Susan Loe Deb Prock, Ken & Susan Loe Deb Prock, Susan Tanser, Ken Loe Griffin Gessner, Susan Tanser, Ken Loe Griffin Gessner, Tracy Loe, Ken Loe Don Ost, Nicolle Maruskie, Christina Swartout
AG PRODUCTS 1966 - 1968 1969 - 1970 1971 1972 1973 1974 - 1975 1976 - 1979	Clifford Bakken & Milt Korslien Milt Korslien Alan Korslien & Milt Korslien Leonard Enander & Blaine Kotasek Blaine Kotasek Brad Cogdill George Senechal

AG PRODUCTS (con't) Laurie Smestad 1980 Ernie Medalen 1981 - 1999 Tracev Hartwig 2000 - 2002 Tracey Hartwig & Kristin Hoffarth 2002 Tracey Hartwig 2004 - Present **EDUCATION** Zona Vick 1967 - 1991Linda Christensen 1992 - 1999Linda Christensen, Diane Anderson 2000 - 2001Diane Anderson, Rob Anderson 2002 - 2003Diane Anderson, Kim Mau 2004 - 2006 Kim Hegre 2007 - Present **DOMESTIC ARTS Betty Kunz** 1966 1967 - 1969 **Betty Kunz** 1970 Naomi Coyne & Janice Thom 1971 Marion Siverling & Janice Thom 1972 Lorraine Vogel & Janice Thom 1973 - 1976 Janice Thom 1977 - 1990 Janice Thom-Anderson 1991 - 1993 Janet Sabol & Marian Askim 1994 - 1996 Janet Sabol 1997 - 1998 Janet Sabol, Fern Laudenschlager & Carmen 1999 - 2000 Reddina Fern Laudenschlager & Carmen Redding 2001 Fern Laudenschlager 2002 - Present **PLANTS & FLOWERS** 1994 - 1997 Carol Berg Carol Berg & Scott Bethke 1998 - 2000 Carol Berg 2001 - 2008Wanda Bachmeier & Karla Thompson 2009 - Present HORSES Fred Ehr 1966 - 1972 Larry Fredrich & Jean Fredrich 1973 Larry Fredrich & Ron Burns 1974 Don Anderson, Ron Burns & Jean Fredrich 1975 - 1977 Ron Burns & Jean Fredrich 1978-1992 Judy Erickson, Jean Fredrich & Ron Burns 1993-1999 Jean Fredrich, Debbie Raszler & Ron Burns 2001

Kylie Behm

2007

2008

Jean Fredrich & Debbie Raszler

_	HORSES (con't)	
	2009	Matt Amsden
	2010	Jean Fredrich
	4-H BUILDING	
	1966 - 1969	Ward County Extension Service
	1970 - 1971	Arlene Klosterman
	1972 - 1978	Mary Ruelle
	1979	Mary Ruelle & Marie Felan
	1980 - 1982	Marie Felan & Ladonna Elhardt
	1983 - 1988	Marie Felan & Blanche Schaan
	1989	Marie Felan & Marcy Hansen
	1990 - 2005	Marcy Hansen
	2006 – Present	Shelly Marum
	4-H BARN	
	1966	Francis Hennessy
	1967 - 1970	·
	1971 - 1972	Raymond Kopp
	1973 - 1978	Darrell Sundsbak
	1979	Quentin Stevick
	1980 - 1981	Odd Osteroos
_	1982 - 1983	Del Rae Martin & Odd Osteroos
	1984	Taunia Martin, Odd O. & Jodi Hennessy
	1985	Taunia Martin & Jodi Hennessy
	1986 -1987	Jim Hennessy
	1988 - 1990	Kevin Hansen
	1991 - 1992	Randy Gaebe
	1993 - 1994	Josh Dohrmann
	1995	Justin Larson
	1996 - 1999	Brian Zimprich
	PHOTOGRAPHY	
	1966 - 1974	Minot Camera Club
	1975 - 1978	Ruth Hoffman
	1979	Figure Skating Club
	1980 - 1983	Eileen McEown
	1984 - 1994	Eileen McEown & Doug Kary
	1995 - 1997	Eileen McEown & Kandi Mikkelson
	1998	Kandi Mikkelson & Diane Halvorson
	1999 – 2005	Minot Art Association
	2006 – Present	Taube Museum of Art
	2000 - Present	Table Museum of Art
	ARTS & CRAFTS	
	1966 - 1975	City Art League
	1976 - 1977	George Godfrey
	1978 - 1982	Pearl Briggs
	1983	Margaret Braaten & Francis Domer

	·
ARTS & CRAFTS (con't) 1984 1985 - 1987 1988 1989 - 1990 1991 - 1998 1999 - 2005 2006 - Present	Ila Lovdahl & Roxanne Johnson Ila Lovdahl & Bonny Duhamel Ila Lovdahl & Bonny Kemper Ila Lovdahl & Dawn Brenno Dawn Brenno & CeCe Reynolds Minot Art Association Taube Museum of Art
PUBLICITY 1966 - 1970 1971 - 1972 1973 - 1974 1975 - 1983 1984 - 1988 1989 1990 - 1993 1994 - 1998 1999 2000 - Present	John Elliott Shirley Frey Cleo Cantlon Cleo Cantlon & Debbie Richter Cleo Cantlon & Nancy Omdahl Molla Romine Cleo Cantlon Cleo Cantlon Cleo Cantlon & Kandi Mikkelson Cleo Cantlon
TREASURER'S OFFICE 1966 - 1990 1968 - 1988 1974 - 1988 1985 - 1997 1998 - 1999 2000 - Present	Morris Lawrence Doug Hultberg Renae Korslien Margie Newman Melanie Emmel/Susan Schmutzler Melanie Emmel/Margie Newman
SHERIFF'S DEPARTMENT 1966 - 1978 1979 - 1982 1983 1984 1985 - 1990 1991 1992 - 1999 2000 - 2001 2002 - Present	Olaf Haaland & Ed Heilman Leon Schwan & Art Anderson Art Anderson & Earl Maker Art Anderson & Les Moe Art Anderson & Art Olson Vern Erck & Art Olson Vern Erck & Bob Bankes Vern Erck & John Glibota Vern Erck & Todd Keller
BEER GARDENS 1971 - 1972 1973 - 1975 1976 - 1985 1986 - 1987 1988 - Present	Richard Larson Bob Turneau Guy Feland Carroll Burtness M & S Concession

GRANDSTAND TICKETS 1967 – 1970

1971

Mrs Gordon (Esma) Finke James Schultz

GRANDSTAND TICKETS (con't)

1972 Leonard Enander 1973 - 1975 Luelle Nermyr 1976 - 1983 Sandy Vigestad

1984 Magic City Figure Skating Club

1985 Pam Hopkins

1986 - 1990 Pam Hopkins & Gloria Maragos

1991 - 1995 Robin Voeller 1996 - 2000 Ray Preston

2001 Susie Schmutzler & Robin Voeller 2002 – 2007 Robin Voeller & Donna Beeter

2008 – Present Kathy Haskins, Joan Hodgson & Marsha Yoder

FAIR'S REPRESENTATION ON ALL SEASONS ARENA BOARD

 1975 - 1976
 Morris Nelson

 1975 - 1980
 Morris Harrington

 1976 - 1982
 Steve Tuchscherer

1982 - 1989 Dan Duerre 1975 - 1992 Jim Peterson 1980 - 2000 Ed Schmidt 1989 - 1992 Jerry Effertz Dick Jensen 1993 - 1994 Ken Kitzman 1993 - 1997 1994 - 2004Jerry Effertz 1997 - 1998 Jim Stafslien 1999 - 2000 Jim Lee

2000 – Present Greg Schaefer 2001 - Present Charles Meikle 2004 – Present Gary Knell

FAIR FOUNDATION DIRECTORS

 1991 - 1992
 Delores Stromme

 1991 - 1993
 Ed Schmidt

 1991 - 1993
 Dick Jensen

 1991 - 1993
 Jerry Effertz

 1991 - 1993
 Delbert Clark

 1991 - 1993
 Chuck Meikle

 1991 - 1993
 Wayne Trottier

1991 - 1993 Tim Faller

1991 - 2001 Dennis Wendei 1992 - 2001 Connie Hanson

1993 - 1996 Hjalmer Carlson 1993 - 1997 Ken Kitzman

1993 - 2001 Craig Galbreath 1996 - 2000 Ralph Christensen

 1996 - 2001
 Bob Horne

 1996 - 1997
 Wayne Trottier

 2001 - 2001
 Kandi Mikkelson

FAIR FOUNDATION DIRECTORS (con't)

2001 - 2001 Milt Korslien 2001 - 2001 Ed Schmidt 2001 - 2001 Gordon Johnson

FAIR FOUNDATION ADMINISTRATOR

 1996
 Wanda Neuhalfen

 1997 - 1998
 Blake Krabseth

 1999 - 2000
 Astrid Braun

 2001 - 2001
 Greg Malmedal

CARNIVAL

Nov. 1965 Collins Show for 1966-1967 Nov. 1967 - Present Murphy Brothers Exposition

HONORARY MEMBERS OF STATE FAIR ASSOCIATION

November 16, 1967

State Department of Cooperative Extension Service

State Department of Vocational Agriculture

N.D.S.U. Animal Science Department

ND Hereford Association

ND Angus Association

ND Shorthorn Association

ND Charolais Association

ND Swine Breeders Association

ND Sheep Breeders Association

ND County Agents Association

ND Vocational Ag Instructors Association

ND Association of Soil Conservation Districts

Greater North Dakota Association

ND Crop Improvement Association

ND Dairy Industries

ND Farm Bureau

ND Feed Manufacturers Association

ND Stockmens Association

ND Press Association

ND Broadcasters Association

ND Implement Dealers Association

ND Farmers Union Association

ND Quarter Horse Association

ND Arabian Association

ND Appaloosa Association

National Farmers Organization

Legislative Research Committee

November 16, 1967 (con't)

ND Polled Hereford Association

ND Holstein Association

ND Milking Shorthorn Association

ND Championship Horse Show Association

ND Association of Extension Home Economists

ND Beekeepers Association

ND Durum Wheat Growers Association

ND Wheat Growers Association

ND Bankers Association

ND Thoroughbred Association

ND Palomino Association

State Historical Society

ND Association of Fairs

November 1977

Vern Stevick, Des Lacs

Merle Dahle, Minot *

Morris Nelson, Washburn

November 1977 (cont)

Paul Cripe, Amenia *

Ed Goerger, Barney*

Newman Power, Crosby*

November 1978

Chris Roen, Bowman *

November 1981

Ralph Christensen, Minot *

Morris Harrington, Minot *

Jim Peterson, Minot *

November 1982

Darrell Sundsbak, Minot

Don Erickson, Makoti *

November 1983

Hugh McCutcheon, Minot *

Steve Tuchscherer, Rugby *

Morris Lawrence, Minot*

November 1984

Jack Wilkinson, Montpelier*

Floyd Fode, Jud *

Robert Velure, Bismarck *

November 1985 Merwyn Larsen, Flaxton Tom Martindale, Fargo

November 1986
Al Fragodt, Fargo *
George Christensen, Minot *

November 1987
Brynhild Haugland, Minot*

November 1988 Chester Reiten, Minot

November 1989 Fran Vculek, Oakes* Dan Duerre, Mohall*

November 1990
Milt Korslien, Minot
Forrest Schmidt, New Salem *

November 1991 Zona Vick, Minot Ron Burns, Surrey

November 1992 Gordon Johnson, Minot Delores Stromme, Colorado

November 1993 Richard Debertin, Berthold

November 1994
Kandi Mikkelson, Minot
Delbert Clark, Cooperstown*

November 1995
Wayne Trottier, Northwood

November 1996 Joel Janke, Bismarck

November 1997 Cleo Cantlon, Minot

November 1998
City of Minot

November 1999 Mike Sundsbak, Des Lacs Jean Fredrich, Des Lacs

November 2000 Ward County

November 2001 Ed Schmidt, Max

November 2002 Norsk Hostfest Tim Faller, Hettinger Duane Straight, Minnesota

November 2003 Sharon Anderson, Fargo

November 2004
KMOT TV
KXMC TV
Minot Daily News
Clear Channel Communications
Fox/ABC Television

November 2005 Marcy Hansen, Ryder Jerry Effertz, Velva

November 2006 Jerry Iverson, Binford

November 2007
Richard Jensen "Dick" Jensen*

November 2008 Fern Laudenschlager, Minot

November 2009 Tim Clark, Turtle Lake Karen Kresbach, Minot

*Deceased

North Dakota State Fair 2010 Sponsors

Acme Electric Tool Crib of the North
All American City Glass
American Infrastructure
Bank of ND - CollegeSave

Bayer Crop science
BBDO (Dodge)
Berthold Farmer's Elevator
Best Western - Kelly Inn
Blue Cross Blue Shield
Bobcat
Border States Electric
Bremer Bank

C&C Plumbing
Cenex / CHS
Central Power
CHS Nutrition - Payback

Clear Channel Communications
Cloverdale Meats
Coca-Cola
Comfort Inn
Community Ambulance
Coors Light
Crystal Sugar
Dacotah Bank
Dairyland Seed
Dakota Square Mall

Davidson Construction, Inc.

Dow AgroSciences

Eide Bailly

Farm & Ranch Guide

Farm Credit Services

Farm Credit Services of ND
Fisher Motors
Fox 24 TV

Gooseneck Implement
Gourmet Chef
Grand International
Green Thumb Greenhouse
Holiday Inn Riverside

Integrity Viking Funds
Investors Real Estate Trust
Kenmare News

KMOT-TV
KXMC
LaMoure Feed & Seed
Land O' Lakes
Lowe's Garden Center
Maintenance Plus, Inc.
Marketing Werks, Inc. / LEGO
Minot CVB
Minot Area Chamber of

Commerce
Minot Daily News
Minot Electric, Inc.
Minot Park District

Minot Street Department
Montana Dakota Utilities
Morelli's Distributing
Mosbrucker Rodeo
Murphy Brothers Expositions
MSI Services & Solutions
ND Tourism
NDSU Extension Service
North Dakota 4-H
NDa REC / ND Living

ND Beef Commission
ND Cattle Women
ND Corn Council
ND FFA
ND Game and Fish

ND Pork Council ND State Parade ND Tourism

ND Stockmen's Assoc.
New Town Cenex
Nodak Race Club
North Country Mercantile
Northern Brake Service

Northern Tier F.C.U. of Minot NorthStar Steel Inc. Odor Eaters

Paladin Resources, Inc.
Praxair
Sandhills Feed & Equipment
Schocks Safe & Lock
Security Fence
Sign D'Zyn
Sleep Inn & Suites
SRT
State Farm Mutual Auto
Insurance
Straight's Concessions
Sunny 101.9
SunPrairie Grain

Super Pumper
Swanston Equipment
The Fox 94.9
The Vegas Motel
Town and Country Credit Union
Tractor Supply Company
Trinity Health
Trinity Medical Group
Tri-N-Propane
United Community Bank

United Rentals
Verendrye Electric Cooperative
Wal-Mart
Waste Management
Western Agency Inc.

WGO 102.9 Wilbur-Ellis XCEL

Xpress Mart YellowBook USA

Fair Annual Statement 2010

	2010	2009
BEGINNING BALANCE	\$2,291,404.23	\$1,856,082.21
RECEIPTS		
STORAGE	\$58,690.30	\$54,630.00
GROUNDS, BUILDING, EQUIP RENT	\$577,172.26	\$546,293.02
NODAK	\$7,575.43	\$7,800.00
INDOOR	\$151,678.10	\$150,493.31
OUTDOOR	\$217,507.01	\$184,215.47
INDEPENDENT	\$153,330.08	\$117,419.34
CARNIVAL	\$273,606.04	\$274,597.93
GRANDSTAND	\$2,430,888.00	\$1,895,259.36
OUTSIDE GATES	\$989,141.07	\$947,738.89
CAMPING	\$92,439.00	\$85,313.00
ENTRIES & STALL FEES	\$31,415.50	\$35,218.50
SPONSORSHIPS	\$222,150.00	\$187,483.30
MISCELLANEOUS	\$18,249.39	\$19,181.55
BEER GARDENS	\$517,129.91	\$397,587.20
STATE APPROP (PREMIUMS & BOND)	\$453,575.00	\$243,575.00
INTEREST ON INVESTMENTS	\$9,639.13	\$17,086.44
WARD COUNTY MILL LEVY	\$335,795.40	\$284,198.14
TOTAL FAIR REVENUE	\$6,539,981.62	\$5,448,090.45
STATE APPROP (CAP IMPROVEMENTS)	\$13,003,452.11	\$1,334,141.37
TOTAL REVENUE	\$19,543,433.73	\$6,782,231.82
REVENUE PLUS OPENING CASH	\$21,834,837.96	
TOTAL EXPENSES	(\$19,016,827.58)	
BALANCE SEPTEMBER 30, 2010****	\$2,818,010.38	

^{****}Does not include restricted cash amounts of \$115,000 & \$250,000

CONTINUED

ACCOUNTS RECEIVABLE	\$1,299,568.78
2009/2011 Continued Assistance	\$210,000.00
Grandstand Appropriations	\$1,026,562.32
Equipment & Building Rentals	\$63,006.46
ACCOUNTS PAYABLE	\$1,489,094.63
Bond	\$605,000.00
Debt Service Reserve	(\$221,000.00)
Grandstand	\$1,078,906.27
OMB Payables	\$26,188.36

EXPLANATION OF RECEIPTS MISCELLANEOUS

ATM Fees	\$934.50
Auction Items	\$5,823.40
Belt Buckles	\$1,300.00
Canadian Exchange	\$6.48
Check Charges	(\$226.34)
Copies/Faxes	\$172.35
Hay & Straw	\$7,737.00
T-Shirts & Koozies	\$2,444.00
Pins	\$3.00
Table Covers	\$15.00
Theft-Reimbursement Court	\$40.00
	\$18,249.39

FAIR ANNUAL STATEMENT 2010

EXPENSES	2010	2009		
SALARIES & WAGES	\$1,064,294.88	\$1,046,727.69		
BOARD MEETINGS/TRAVEL	\$51,955.38	\$59,581.95		
STAFF TRAVEL/TRAINING	\$38,908.35	\$42,645.14		
UTILITIES	\$382,760.67	\$372,234.09		
TELEPHONE	\$18,343.61	\$16,845.08		
RENT OF EQUIPMENT	\$8,196.38	\$9,151.10		
POSTAGE & FREIGHT	\$14,269.37	\$16,678.84		
REPAIR EQUIPMENT	\$23,412.87	\$12,063.70		
BUILDINGS & GROUNDS MAINTENANCE	\$269,387.62	\$153,367.50		
PROFESSIONAL FEES	\$251,139.43	\$271,590.54		
INSURANCE, DUES, MEMBERSHIPS, T & L	\$54,843.91	\$58,970.77		
OFFICE SUPPLIES	\$13,198.76	\$12,053.19		
ADVERTISING	\$270,444.48	\$259,147.48		
PROMOTIONS	\$59,423.95	\$92,788.17		
MISCELLANEOUS EXPENSES	\$3,487.00	\$16,708.75		
GAS & OIL	\$29,720.97	\$30,035.83		
NEW EQUIPMENT	\$87,411.08	\$97,750.14		
CAPITAL IMPROVEMENTS	\$386,123.23	\$114,710.05		
BOND PAYMENTS	\$221,998.86	\$224,861.07		
GRANDSTAND	\$2,125,645.38	\$1,549,279.50		
OTHER ENTERTAINMENT	\$153,015.78	\$131,692.04		
CONCESSIONAIRES	\$9,739.33	\$10,397.98		
4-H	\$104,173.63	\$97,306.62		
FFA	\$126,792.85	\$108,854.32		
BEEF	\$26,821.90	\$26,741.39		
DAIRY	\$19,868.90	\$8,431.35		
HORSES	\$69,274.94	\$59,705.24		
SHEEP & WOOL	\$18,368.76	\$17,409.69		
SWINE	\$14,631.87	\$13,690.11		
GOATS/LLAMAS	\$4,122.90	\$3,793.82		
RABBITS	\$6,577.60	\$6,271.80		
POULTRY	\$3,186.26	\$2,739.61		
ARTS & CRAFTS	\$3,704.42	\$2,287.89		
DOMESTIC ARTS	\$13,824.51	\$11,934.40		
EDUCATION	\$7,682.91	\$8,461.65		
PHOTOGRAPHY	\$1,915.17	\$1,483.49		
WRITING	\$1,009.46	\$1,579.72		
AG PRODUCTS	\$1,373.14	\$1,445.57		
GATES	\$52,324.96	\$45,211.48		
TOTAL FAIR EXPENSES	\$6,013,375.47	\$5,016,628.75		
CAPITAL IMPROVEMENTS (STATE APPROP)	\$13,003,452.11	\$1,334,141.37		
TOTAL EXPENSE	\$19,016,827.58	\$6,350,770.12		

Fair Annual Statement

Explanation of Expenses

PROFESSIONALS		NEW EQUIPMENT		
Aerial Photography	\$238.00	Benches	\$970.65	
Armored Car Service	\$1,336.46	Bobcat	\$4,969.00	
Attorney Fees	\$2,395.21	Cages-Turkey	\$736.99	
Audit	\$9,168.00	Cash Registers	\$3,862.60	
Camping Superintendents	\$8,998.59	Commercial Water Reel/Hose	\$781.78	
Carnival Inspection	\$5,132.00	Computers	\$1,160.98	
Chair Setup for Hostfest	\$1,666.66	Crash Barriers	\$1,734.03	
City Bus Service	\$3,412.50	Electric Distribution Panel	\$882.87	
Classified Ads	\$2,191.78	EZ Go Cart	\$2,400.00	
Cleaning-Fair	\$49,000.00	File Cabinet	\$1,595.00	
Cleaning-Midway Tables	\$6,800.00	Garbage Cans	\$3,612.43	
Cleaning-Hostfest/Rodeo	\$12,490.92	Gator	\$7,550.00	
Cleaning-Motor Magic/Races	\$4,200.00	Hog/Sheep Panels	\$347.31	
Combination Lock Changes	\$75.00	Leaf Blower	\$365.99	
Computer Back-up/Time clock Service	\$869.72	Mower-Push	\$1,000.00	
East Lot/Horse Parking Attendants	\$6,000.00	Mower-Riding	\$13,850.00	
Fire Alarm/Monitoring	\$681.06	PA System	\$650.00	
Golf Cart Rental	\$9,168.00	Pipe & Drape	\$2,113.48	
Mosquito Control	\$5,575.93	Plasma Cutter	\$1,758.71	
Paper Picking	\$4,674.66	Projector	\$899.99	
Photos	\$84.00	Scrubber	\$16,500.00	
Porta Pot Rental	\$12,317.00	Shuttle Bus	\$2,812.31	
Publicity	\$1,220.00	Stock Panels	\$2,904.00	
Radio Rental	\$1,623.00	Striper	\$3,473.00	
Security	\$89,995.69	Tables	\$4,468.72	
Shuttle Service	\$4,000.00	Tires/Castors	\$1,975.90	
Storage Trailer Removal	\$250.00	Tools	\$1,933.13	
Ticket Shredding	\$53.25	Trailer-Umbrellas	\$40.04	
Veterinary	\$4,422.00	Trash Cart	\$894.00	
Water Sweeper	\$3,100.00	Vacuum Cleaner	\$581.64	
TOTAL	\$251,139.43	Weed Trimmer	\$586.53	
		TOTAL	\$87,411.08	
GATES		CONCESSIONAIRES		
Supplies	\$2,849.10	Awards	\$120.00	
Payroll	\$30,782.00	Gifts	\$936.00	
Printing	\$18,673.86	Payroll	\$5,948.68	
Refunds	\$20.00	Picnic	\$2,734.65	
TOTAL	\$52,324.96	TOTAL	\$9,739.33	
UTILITIES				
Electricity	\$235,089.06	INSURANCE, DUES, T & L		
Garbage Hauling	\$83,090.54	Dues & Memberships	\$3,489.50	
Natural gas	\$47,143.77	Insurance	\$51,300.41	
Sewer & Water	\$17,437.30	Tax & License	\$54.00	
TOTAL	\$382,760.67	TOTAL	\$54,843.91	

	BOND PAYMENT	\$221,998.86	Grandstand Appropriations	\$13,003,452.11
		• •	TOTAL	\$386,123.23
	TOTAL	\$153,015.78	West Lot Comfort Station	\$156,152.95
	Strolling	\$6,282.49	West Lot Re-grade	\$10,066.25
	Stage 7-Sports Extreme	\$14,620.00	Umbrellas-Food Court	\$23,159.33
	Stage 6-Fur Traders	\$17,350.00	Ticket Booth	\$7,236.92
•	Stage 5-Wild Kingdom	\$16,227.07	Industrial Lot Re-grade	\$18,925.00
	Stage 4-Racing Pigs	\$3,020.10	Grandstand-Non-Appropriated	\$58,018.92
•	Stage 3-Extreme Canines	\$13,040.00	Food Court Utilities	\$33,854.86
	Stage 2-Juke Box Junkie	\$12,999.93	Expo Barn Partial Re-Roof	\$34,210.00
	Stage 1-Kids Kingdom/Petting Zoo	\$9,191.20	Electric Upgrade Carnival RV Lot	\$7,360.00
	Special Displays	\$10,895.94	East Lot RV Embank	\$25,000.00
	Special Competitions	\$744.84	Cash Room Night Deposit	\$4,769.00
	Showdeo	\$946.88	Carpet-Norsk Room & TJs	\$7,370.00
	Senior Festival	(\$967.58)	CAPITAL IMPROVEMENTS	
	Run the Route	\$2,400.31 \$947.14	IOIAE	335,423.55
	Pony Pull	\$2,466.31	TOTAL	\$59,423.95
	Pioneer Village	\$4,450.00	Video	\$2,540.00
	Pedal Pull	\$663.83	T-Shirts & Koozies	\$3,308.94
	Kids Clubhouse	\$3,871.23	Sponsor Support	\$1,137.31 \$7,870.83
	Horse Pull	\$4,533.05 \$3,871.25	Special Friends	\$454.45 \$1,137.51
	Freddie Flickertail	\$4,599.65	Special Display	\$454.43
	Flickertail Gardens	\$12,640.00	Special Campaigns	\$10,876.98
	Fireworks	\$7,700.00	Signs	\$10,876.98
	Dodge ball	\$548.80	Shirts	\$2,324.80
	Dance Schools	\$1,784.00	Rodeo Queen	\$1,287.02
	Dakota Talent	\$138.00	Refreshments	\$931.41
	County Fair Winners	\$300.00	Printing	\$5,208.46
	Country Showdown	\$5,260.10	Photographers Pride Day	\$310.00
	Cattle Dog Show Clowns	\$3,260.10	Motor Magic	\$1,171.69
		\$1,415.00 \$820.00	Mega ride	\$420.00 \$10,6 62 .70
	Amateur Talent	•	Media Lodging	\$1,639.24
	3 on 3	\$158.05	Governors Picnic	
	ENTERTAINMENT STAGES		Flowers	\$258.38 \$812.96
			Film Processing	\$63.95
	TOTAL	\$2,125,645.38	Festival Tent	\$300.00
P	Supplies	\$7,123.51	Family Day	\$310.00
	Sound	\$44,400.00	DMX Samily Day	\$415.81
*	Rain Insurance	\$51,537.50	Co-op Day	\$361.78
_		•		\$543.90
	Printing Professionals	\$3,792.33 \$29,364.49	Clippings Collectibles	· ·
		\$5,792.55	• '	\$1,030.55
	Payroll	\$68,813.65	Christmas Party/Cards	\$1,736.03
	Parade	\$2,661.76	Belt Buckles	\$303.10
	Equipment	\$4,562.26	Annual Report	\$1,145.77
	Catering Entertainers	\$15,830.65 \$1,895,559.01	Ag Awards Annual Meeting	\$398.60 \$697.50
	GRANDSTAND	61E 020 CE	PROMOTIONS	ć200 c 0
	CRANDSTAND		DDOMOTIONS	

DEPARTMENT EXPENSES

4-H	•	FFA	
Premiums	\$61,140.50	Premiums	\$101,970.29
Hay & Straw	\$150.00	Hay & Straw	\$150.00
Judges	\$8,653.46	Judges	\$3,784.08
Office Supplies	\$2,033.95	Offices Supplies	\$431.79
Payroll	\$17,082.98	Payroll	\$154.00
Picnics	\$397.50	Picnics	\$397.50
Printing	\$2,905.26	Printing	\$2,046.13
Professionals	\$3,630.98	Professionals	\$2,207.66
Ribbons/Trophies	\$8,179.00	Ribbons/Trophies	\$15,651.40
TOTAL	\$104,173.63	TOTAL	\$126,792.85
BEEF		DAIRY	
Premiums	\$12,085.25	Premiums	\$16,869.97
Hay & Straw	\$5,606.50	Hay & Straw	\$88.47
Judges	\$1,701.40	Judges	\$715.50
Office Supplies	\$75.55	Office Supplies	\$347.81
Payroll	\$2,445.00	Payroll	\$1,013.88
Printing	\$326.92	Printing	\$95.23
Professionals	\$4,289.75	Professionals	\$488.96
Ribbons/Trophies	\$291.53	Ribbons/Trophies	\$249.08
TOTAL	\$26,821.90	TOTAL	\$19,868.90
HORSE		RABBIT	
Premiums	\$14,638.20	Premiums	\$473.25
Dues & Memberships	\$385.00	Dues	\$290.00
Hay & Straw	\$7,032.61	Hay & Straw	\$134.27
Judges	\$5,199.59	Judges	\$3,319.58
Office Supplies	\$733.46	Office Supplies	\$201.47
Payroll	\$13,569.52	Payroll	\$1,101.00
Printing	\$3,714.59	. Printing	\$453.53
Professionals	\$19,397.72	Professionals	\$120.00
Ribbons/Trophies	\$4,604.25	Ribbons/Trophies	\$484.50
TOTAL	\$69,274.94	TOTAL	\$6,577.60
EDUCATION		WRITING	
Premiums	\$2,476.25		
Office Supplies	\$317.19	Premiums	\$947.00
Payroll	\$2,366.22	Printing	\$41.23
Printing	\$1,907.75	Ribbons	\$21.23
Ribbons	\$615.50		
TOTAL	\$7,682.91	TOTAL	\$1,009.46

SHEEP		SWINE	
Premiums	\$11,912.25	Premiums	\$7,264.75
Hay & Straw	\$848.04	Hay & Straw	\$821.04
Judges	\$903.50	Judges	\$2,235.70
Office Supplies	\$47.30	Office Supplies	\$38.54
Payroll	\$1,661.93	Payroll	\$1,661.94
Printing	\$522.61	Printing	\$368.15
Professionals	\$2,030.20	Professionals	\$1,950.22
Ribbons/Trophies	\$442.93	Ribbons/Trophies	\$291.53
TOTAL	\$18,368.76	TOTAL	\$14,631.87
GOAT		POULTRY	
Premiums	\$1,621.00	Premiums	\$952.50
Hay & Straw	\$27.00	Dues	\$25.00
Judges	\$1,394.87	Hay & Straw	\$195.14
Dues	\$60.00	Judges	\$345.00
Office Supplies	\$4.38	Office Supplies	\$59.94
Payroll	\$555.00	Payroll	\$682.75
Printing	\$77.23	Printing	\$220.58
Professionals	\$233.34	Professionals	\$445.00
Ribbons/Trophies	\$150.08	Ribbons/Trophies	\$260.35
TOTAL	\$4,122.90	TOTAL	\$3,186.26
ARTS & CRAFTS		DOMESTIC ARTS	
Premiums	\$1,257.00	Premiums	\$5,041.05
Judges	\$250.00	Judges	\$1,006.00
Office Supplies	\$654.90	Office Supplies	\$454.14
Payroll	\$500.00	Payroll	\$5,023.78
Printing	\$782.17	Printing	\$1,037.23
Ribbons/Trophies	\$260.35	Ribbons/Trophies	\$1,262.31
TOTAL	\$3,704.42	TOTAL	\$13,824.51
PHOTOGRAPHY		AG PRODUCTS	
Premiums	\$404.00		
Judges	\$200.00	Premiums	\$506.00
Office Supplies	\$109.31	Office Supplies	\$18.39
Payroll	\$500.00	Payroli	\$450.00
Printing	\$399.06	Printing	\$159.62
Ribbons/Trophies	\$302.80	Ribbons/Trophies	\$239.13
TOTAL	\$1,915.17	TOTAL	\$1,373.14

2010 Grandstand Summary

				Accumulated
				Total
		2010 Grandstand Showpass Reserv	/ed \$594,540.00	
		Stand	ing \$674,700.00	
			\$1,269,240.00	\$1,269,240.00
Friday	Evening	Brooks & Dunn	Showpass	
July 23	Ū	Novelties	\$15,870.00	
		Sound & Lights	(\$6,342.86)	
		Contract Price	(\$560,000.00)	
			(\$550,472.86)	\$718,767.14
Saturday	Evening	KISS	\$867,000.00	
July 24	•	Novelties	\$28,768.00	
		Sound & Lights	(\$6,342.86)	
,		Contract Price	(\$714,600.31)	
		·	\$174,824.83	\$893,591.97
Sunday	Evening	Eric Church	Showpass	
July 25		Novelties	\$2,789.00	
		Sound & Lights	(\$6,342.86)	
		Contract Price	(\$35,000.00)	
			(\$38,553.86)	\$855,038.11
Monday	Evening	Enduro Race	Showpass	
July 26		Day of Show Sales	\$13,465.00	·
,		Contract Price	(\$9,000.00)	
			\$4,465.00	\$859,503.11
Tuesday	Evening	Demolition Derby	Showpass	· ·
July 27	Ū	Day of Show Sales	\$13,165.00	
		Contract Price	(\$9,000.00)	
			\$4,165.00	\$863,668.11
Tuesday	Evening	NPRA Championship Bull Riding	\$13,207.00	
July 27	Arena	Contract Price	(\$12,231.70)	
•			\$975.30	\$864,643.41
Wednesday	Evening	Front Fenders & Collectors Car Show	Showpass	
July 28	-	Day of Show Sales	\$4,624.00	
,		Sound & Lights	(\$6,342.86)	
		Contract Price	(\$2,500.00)	
			(\$4,218.86)	\$860,424.55
Wednesday	Evening	NPRA Championship Bull Riding	\$14,686.00	
July 28	Arena	Contract Price	(\$13,522.00)	
•			\$1,164.00	\$861,588.55

(2010 Grandstand Summary Continued)

Thursday	Evening	Buckcherry	\$145,175.00	
July 29		Novelties	\$7,134.00	
		Sound & Lights	(\$6,342.86)	
		Contract Price	(\$100,000.00)	
			\$45,966.14	\$907,554.69
Thursday	Evening	Ranch Rodeo	\$11,172.00	
July 29	Arena	Contract Price	(\$4,705.00)	
•			\$6,467.00	\$914,021.69
Friday	Evening	Darius Rucker	Showpass	
July 30	2.29	Novelties	\$2,039.00	
,		Sound & Lights	(\$6,342.86)	
		Contract Price	(\$110,000.00)	
			(\$114,303.86)	\$799,717.83
Saturday	Evening	Sugarland	Showpass	
July 31		Novelties	\$9,999.00	
		Sound & Lights	(\$6,342.84)	
		Contract Price	(\$325,000.00)	
			(\$321,343.84)	\$478,373.99

\$478,373.99

MISCELLANEOUS GRANDSTAND EXPENSES

Ticket Takers, stage hands, sellers, props & advertising, spot lights & operators, are found as part of the financial statement including wages, advertising, professional and miscellaneous fees.

Premiums

_	2001	2002	2003	2004	2005	2006	2007	2008	2009	2010
Ag Products	\$1,027.06	\$817.06	\$940.28	\$699.87	\$705.35	\$643.48	\$721.57	\$499.50	\$812.62	\$745.13
Arts & Crafts	\$1,559.04	\$1,557.06	\$1,802.20	\$1,779.22	\$1,600.95	\$1,131.84	\$1,322.88	\$1,131.00	\$1,255.12	\$1,517.35
Beef	\$14,016.87	\$15,032.56	\$11,767.30	\$11,385.02	\$12,392.35	\$13,538.30	\$13,948.44	\$17,101.00	\$10,409.44	\$12,376.78
Culinary	\$1,293.01	\$1,282.00	\$1,349.09	\$1,524.96	\$1,385.23	\$1,312.32	\$1,172.85	\$1,107.50	\$1,800.39	\$2,801.36
Dairy	\$ 6,101.45	\$6,545.99	\$6,123.76	\$5,524.18	\$4,808.15	\$4,777.65	\$5,421.14	\$6,620.50	\$5,964.01	\$17,119.05
Education	\$3,179.24	\$3,034.92	\$3,151.22	\$3,149.20	\$3,357.20	\$2,760.91	\$3,012.83	\$2,436.00	\$2,968.76	\$3,091.75
Flowers	\$1,428.00	\$1,203.50	\$1,326.49	\$1,488.89	\$1,616.72	\$1,349.83	\$1, 444 .21	\$1,372.00	\$1,717.62	\$2,138.93
4-H	\$59,934.37	\$58,842.31	\$63,782.56	\$63,144.27	\$62,514.51	\$61,702.31	\$59,778.96	\$64,798.21	\$66,617.45	\$69,319.50
FFA	\$68,243.85	\$68,134.95	\$70,935.31	\$83,354.53	\$92,136.53	\$89,127.66	\$95,291.01	\$98,432.31	\$100,348.77	\$117,621.69
Goats/Llamas	\$1,339.85	\$1,165.83	\$1,208.71	\$1,614.82	\$1,379.70	\$1,738.15	\$1,429.62	\$1,263.00	\$1,641.46	\$1,771.08
Swine	\$8,375.07	\$3,811.24	\$4,929.16	\$6,326.70	\$5,142.95	\$7,139.70	\$6,152.82	\$9,142.75	\$5,811.19	\$7,556.28
Horses	\$14,497.82	\$12,823.88	\$13,650.84	\$12,206.67	\$12,442.08	\$12,685.07	\$13,733.78	\$8,126.60	\$15,803.51	\$19,242.45
Meat Products	\$0.00	\$0.00	\$0.00	\$0.00	\$0.00	\$0.00	\$0.00	. \$0.00	\$0.00	\$0.00
Needlework	\$1,744.01	\$1,597.58	\$1,483.82	\$1,566.50	\$1,429.28	\$1,395.07	\$1,082.71	\$1,537.25	\$1,002.09	\$1,363.07
Photography	\$629.80	\$423.83	\$679.78	\$892.25	\$571.00	\$457.55	\$494.77	\$421.00	\$471.24	\$706.80
Poultry	\$1,277.53	\$1,465.88	\$1,510.16	\$1,244.96	\$992.15	\$696.05	\$630.38	\$711.00	\$903.12	\$1,212.85
Rabbits	\$434.47	\$385.90	\$372.99	\$422.47	\$542.86	\$372.90	\$454.46	\$467.25	\$64 3.59	\$957.75
Sheep & Wool	\$9,869.73	\$7,684.58	\$8,165.96	\$8,590.64	\$9,663.55	\$8,832.41	\$10,374.44	\$10,819.50	\$10,992.00	\$12,355.18
Writing	\$1,219.21	\$1,066.81	\$1,071.93	\$1,133.41	\$833.10	\$1,028.85	\$915.19	\$650.00	\$962.56	\$968.23
Ribbons/Awards*	•	*	•	*	*	•	•	•	*	•
*INCLUDED IN DEPAR	\$196,170.38	\$186,875.88	\$194,251.56	\$206,048.56	\$213,513.66	\$210,690.05	\$217,382.06	\$226,636.37	\$230,124.94	\$272,865.23

*INCLUDED IN DEPARTMENTS





THIRTY-ONE YEARS COMPARISON BY MAJOR ENTERPRISES

	SPONSORSHIPS	INDEPENDENT	INDOOR	OUTDOOR	STORAGE	ENTRY &	CARNIVAL	NODAK	RENTALS	BEER GARDENS	GATE ADMISSION	GRANDSTAND	PARKING & CAMPING	MISC.	PREMIUM ADS	INTEREST	
1978	1	\$22,896.43	\$39,363.11	\$14,737.50	\$7,524.50	\$15,944.00	\$69,554.87	\$20,968.96	522,318.22	\$29,490.24	\$152,956.54	\$142,211.54	\$13,089.00	\$7,496.58	\$5,555.00	l	l
1979		\$25,722.12	\$39,684.54	\$15,237.50	\$8,503.00	\$16,899.00	\$79,761.14	\$16,808.77	\$32,400.38	\$43,100.70	\$153,947.91	\$198,932.57	\$12,914.10	\$13,565.66	\$4,350.00		ĺ
1980		\$31,381.48	\$42,584.86	\$19,139,50	\$10,549.00	\$16,998.00	\$74,391.06	\$18,474.81	\$31,724.37	\$53,443.95	\$216,498.96	\$241,332.05	\$14,523.27	\$22,172.48	\$5,974.00		
1981		\$41,696.26	\$45,737.26	\$19,885.00	\$12,710,00	\$26,152.25	\$102,292.41	\$14,827.70	\$29,745.13	\$59,356.48	\$257,881.62	\$316,358.30	\$13,812.00	\$6,607.79	\$4,903.00		ĺ
1982*		\$49,739.51	\$56,438.21	\$27,352.25	\$22,838.70	\$30,856.50	\$99,381.80	\$0.00	\$46,572.40	\$115,854.26	\$366,872.48	\$439,430.59	\$25,108.50	\$3,628.67	\$5,402.00	·	
1983*		\$48,126.87	\$60,250.94	\$44,083.10	\$26,951.00	\$34,865.50	\$110,626.99	\$1,914.18	\$48,140.85	\$109,745.68	\$404,695.94	\$508,874.93	\$29,495.45	\$14,554.19	\$4,075.00		
1984*		\$44,458.76	\$94,346.97	\$49,723.31	\$28,260.20	\$32,952.55	\$121,993.47	\$4,505.12	\$65,959.55	\$108,243.73	\$431,711.88	\$655,260.94	\$31,211.25	\$3,405.70	\$4,106.00		
1985		\$45,014.41	\$99,473.38	\$57,047.57	\$31,737.00	\$34,416.00	\$131,336.10	\$3,889.17	\$83,373.04	\$137,369.75	\$490,700.64	\$631,659.53	\$33,542.50	\$14,818.29	\$4.284.00		
19861	\$20,814.32	\$43,442.32	\$103,824.11	\$61,210.97	\$31,538.00	\$30,815.00	\$130,085.99	\$4,227.47	\$108,900.36	\$134,103.35	\$416,721.54	\$425,597.49	\$28,027.55	\$4,250.22	\$5,463.00		
1987*	\$45,986.00	\$40,661.89	\$110,387.10	\$57,798.29	\$30,134.45	\$35,081.75	\$117,387.29	\$5,541.70	\$120,772.77	\$163,340.20	\$425,208.68	\$442,379.88	\$15,496.06	\$2,142.58	\$5,355.00		ĺ
1988*	\$50,274.92	\$46,291.68	\$122,047.00	\$50,968.37	\$34,325.68	\$30,969.40	\$118,958.41	\$5,426.20	\$151,871.86	\$162,500.07	\$493,537.68	\$487,521.90	\$48,610.50	\$4,589.87	\$4,556.00		
1989*	\$85,023.00	\$44,529.18	\$130,196.46	\$50,635.37	\$27,907.78	\$31,216.16	\$99,724.73	\$4,573.00	\$268,613.54	\$98,992.52	\$455,256.81	\$398,649.94	\$46,100.01	\$24,039.24	\$6,630.00		
1990*	\$71,061.32	\$45,091.70	\$131,235.31	\$46,785.41	\$31,362.42	\$31,853.50	\$122,319.79	\$4,804.00	\$326,597.41	\$109,418.39	\$445,413.32	\$338,316.41	\$45,326.15	\$24,118.72	\$5,666.00	\$24,344.65	
1991*	\$85,988.96	\$44,373.85	\$117,739.77	\$46,945.79	\$23,339.72	\$38,280.50	\$102,880.84	\$6,482.72	\$287,158.70	\$132,308.49	\$448,565.04	\$435,046.60	\$53,511.39	54,475.22	\$6,108.00	\$27,659.65	
1992*	\$97,741.64	\$41,868.60	\$127,624.03	\$51,635.19	\$17,156.80	\$38,000.50	\$131,149.93	\$10,518.72	\$367,283.90	\$143,605.61	\$553,994.99	\$408,845.99	\$54,751.00	\$3,470.21	\$6,923.00	\$28,115.41	
1993*	\$101,054.36	\$43,883.06	\$129,228.76	\$58,499.80	\$16,380.00	\$39,030.47	\$135,425.75	\$7,549.41	\$400,772.97	\$152,802.25	\$655,506.54	\$441,703.11	\$14,626.65	\$4,187.85	\$7,371.00	\$10,677.29	ĺ
1994*	\$130,744.40	\$55,814.54	\$128,456.86	\$61,731.66	\$20,687.00	\$34,463.00	\$144,453.57	\$10,739,37	\$415,217.91	\$174,067.05	\$674,797.36	\$448,634.40	\$14,669.30	\$12,014.07	\$6,630.00	\$17,535.22	
1995*	\$136,986.01	\$68,725.14	\$132,869.30	\$82,919.28	\$21,672.80	\$40,092.56	\$140,970.52	\$6,900.95	\$450,751.80	\$173,513.14	\$725,672.84	\$520,336.06	\$13,345.90	\$92,862.69	\$6,305.00	\$28,521.74	
1996*	\$138,785.00	\$61,633.56	\$136,229.01	\$75,629.08	\$20,771.00	\$35,110.40	\$141,904,76	\$5,524.19	\$398,787.58	\$172,227.15	\$673,812.54	\$488,180.99	\$16,689.95	\$57,618.51	\$5,300.00	\$36,366.08	
1997*	\$142,002.66	\$72,511,06	\$145,753.96	\$81,870.55	\$21,713.00	\$35,212.40	\$150,585.00	\$8,729.27	\$384,100.02	\$162,113.74	\$626,894.25	\$433,419.44	\$19,204.88	\$102,564,71	\$6,145.00	\$24,610.93	
1998*	\$188,844.45	\$76,925.14	\$152,441.55	\$79,444,99	\$21,854.00	\$32,623.50	\$149,959.49	\$8,691.84	\$503,034.35	\$191,582.05	\$696,266.12	\$472,482.81	\$20,441.06	\$21,014.22	\$5,096.66	\$34,135.23	
1999*	\$106,152.35	\$67,661.75	\$139,659.77	\$84,236.45	\$21,169.00	\$36,305.04	\$154,054.57	\$6,260.00	\$473,424.51	\$204,240.45	\$657,932.30	\$596,424.00	\$22,011.75	\$49,903.09	\$5,490.00	\$32,354.05	
2000*	\$270,156.46	\$74,915.88	\$139,210.07	\$95,344.59	\$21,348.00	\$42,778.60	\$156,132.79	\$6,875.00	\$523,100.17	\$136,492.60	\$639,841.13	\$525,900.91	\$19,526.56	\$33,365.72	\$4,370.00	\$45,946.73	
2001*	\$223.832.22	\$73,141.03	\$140,116.71	\$92,236.46	\$24,655.00	\$40,877.26	\$159,380.23	\$5,261.00	\$520,963,96	\$166,742.10	\$636,275.15	\$527,586.53	\$22,847.98	\$22,604.53	\$4,925.00	\$35,230.93	
2002*	\$206,884.50	\$77,207,87	\$138,760.30	\$93,226.26	\$21,966.00	\$43,493.00	\$150,469.25	\$4,690.00	\$508,582.44	\$202,503.43	\$653,787.84	\$657,464.23	\$28,855.00	\$132,859.96	\$5,225.00	\$14,589.17	
2003*	\$215,794.73	\$79,451.64	\$139,816.18	\$108,456.60	\$20,977.00	\$45,455.00	\$161,831.69	\$17,300.00	\$475,762.00	\$231,815.22	\$696,861.92	\$793,258.80	\$33,716.00	\$11,896.74	\$4,240.00	\$7,444.58	1
2004*	\$206,581.78	\$87,703.07	\$155,927.58	\$114,298.23	\$22,624.00	\$45,939.25	\$177,497.37	\$10,221.00	\$511,261,19	\$232,070.34	\$819,910.88	\$720,336.19	841,909.50	\$13,089.81	\$0.00	\$5,708.53	
2005*	\$221,203.89	\$85,737,71	\$154,731.18	\$146,266.43	\$33,380.00	\$41,371.00	\$187,093.82	\$12,341.32	\$679,986.33	\$288,217.70	\$632,471.53	\$1,067,409.59	\$51,438.00	\$16,094.79	\$0.00	\$13,878.03	
2006*	\$220,618.25	\$89,222.68	\$162,628.36	\$136,690.08	\$37,067.00	\$41,973.00	\$178,038.05	\$7,389.55	\$505,409,21	\$236,483.27	\$776,308.20	\$1,029,390.20	\$57,020.00	\$15,364.95	\$0.00	\$35,781.03	
2007*	\$230,981.60	\$102,558.06	\$150,196.61	\$129,393.87	\$33,191.00	\$42,663.00	\$182,536.14	\$11,443.51	\$545,453.78	\$272,700.75	\$764,280.13	\$1,199,863.58	\$75,384.00	\$7,503.97	\$0.00	\$39,089.78	
2008-	\$198,968.28	\$120,553.91	\$145,047.02	\$151,825.10	\$34,779.80	834,653.00	\$241,630.87	\$9,500.00	\$627,499.09	\$291,494.68	\$801,574.49	\$1,208,718.81	\$77,265.00	\$12,690.28	\$0.00	\$34,886.82	
2009*	\$187,483.30	\$117,419.34	\$150,493.91	\$184,215.47	\$54,630.00	\$35,218.50	\$274,597.93	\$7,800.00	\$546,293.02	\$397,587.20	\$947,738.69	\$1,895,259.36	\$85,313.00	\$19,181.55	\$0.00	\$17,086.44	
2010* Based inc	\$222,150.00 come instead of 10.	\$153,330.08		\$217,507.01	\$58,690.30	\$31,415.50	\$273,606.04	\$7,575.43	\$577,172.26	\$517,129.91	\$989,141.07	\$2,430,888.00	\$92,439.00	\$18,249.39	\$0.00	\$9,639.13	

The Beer Gardens changed from gross to net in 1989.

I	
)
FAIR'S	IA
STATE FAIR'S	=
	•
	4

•	Year	Attendence	"Livestock Entries (Open Class Only)	All FFA Entries	All Entries	*Other Divisions	Total Entries	Premiums Paid	Income	Expenses
	1975	227,259	2,318	613	5,038	2,159	10,428	\$66,006	\$398,691	\$406,963
	1976	231,937	3,418	1,292	6,200	2,340	11,970	\$44,262	\$472,132	\$396,783
Percentage Increase 21 Year Comparison	11977	249,636	2,862	1,210	6,354	3,768	13,194	990'99\$	\$524,72\$	\$430,083
on a Dollar Basis 1991-2010	1978	255,674	2,703	1,728	6,482	4,448	14,372	\$67,242	\$644,677	\$400,496
	1979	254,864	2,977	1,646	864'9	6,000	16,822	\$85,607	\$748,616	\$735,661
	1980	251,345	2,772	6,263	6,310	5,314	19,649	\$97,564	\$183,292	\$863,121
	1981	251,376	3,342	1,171	44,4	6,143	22,090	\$112,351	\$1,046,066	986,0968
	1882	285,067	3,746	6,629	6,257	5,493	22,026	\$108,257	\$1,387,068	\$1,448,009
	1961	300,790	\$44.5	6,308	7,017	5,617	23,368	\$117,264	\$1,560,999	\$1,426,699
	1861	296,597	4,268	6,479	7,600	5,911	24,248	\$120,083	\$2,140,821	\$2,123,436
	1986	279,782	4,146	6,362	7,362	5,872	27,22	\$140,617	\$2,178,466	\$2,156,62\$
	1986	237,314	4,022	6,629	8,430	6,321	26,402	\$127,751	\$1,664,021	\$1,854,850
	1987	247,589	4.14	8,731	9,327	6,284	28,536	\$161,215	\$1,603,674	\$1,747,844
	1948	248,267	4,622	1,737	9,793	7,692	31,744	\$160,336	\$1,936,119	\$1,957,875
	1989	230,566	4,705	8,762	10,991	7,483	32,841	\$164,176	\$1,961,023	\$1,896,224
	1990	226,949	4,972	10,019	11,636	7,409	34,035	\$167,170	\$1,544,496	\$2,074,316
	1991	240,291	6,408	10,588	10,866	8,179	36,041	\$169,217	\$2,039,732	\$1,697,486
	1892	244,236	44,4	289'8	11,382	7,780	35,201	\$179,218	\$2,071,677	\$2,333,713
,	1883	244,248	5,497	8,632	11,896	7,221	34,246	\$147,497	\$2,585,799	\$2,357,436
A Claritation of the Control of the	787	250,150	6,391	9,636	11,282	¥1.	33,443	\$147,381	\$2,566,972	\$2,497,946
Cate Admission 121%	1895	260,041	6,482	10,220	11,925	6,782	35,409	\$146,288	\$3,070,638	\$2,784,103
Grandstand Admission	1886	248,164	835,8	1,362	11,489	6,467	33,596	\$143,637	\$2,678,819	\$2,995,226
e u	1881	233,004	7,104	10,329	11,039	7,036	35,564	\$165,747	\$2,611,161	\$2,673,766
.13%	1881	236,140	6,941	11,827	10,863	7,120	36,861	\$173,327	\$2,900,516	\$2,714,689
Camivai	1959	210,540	7,215	12,718	11,135	7,128	38,196	\$180,425	\$3,128,884	\$3,098,148
e e	2000	206,684	6,371	14,238	11,804	6,692	40,806	\$188,324	\$3,000,633	\$3,047,769
**************************************	2001	208,601	7,302	14,262	11,676	7,808	40,967	\$196,170	\$3,269,316	\$3,190,199
Indoor Concessions	2002	211,126	7,517	16,604	11,809	7,609	42,639	\$188,676	\$3,307,383	\$2,982,681
***	2003	217,587	7,261	16,614	12,704	8,002	43,491	\$194,252	\$3,625,568	\$3,694,527
246%	2004	243,024	5,094	17,677	12,476	7,662	46,098	\$208,049	\$3,554,346	\$3,576,048
	2005	244,874	7,341	20,168	11,783	1,801	46,883	\$213,514	\$4,459,492	\$3,951,718
	2006	247,970	8,580	21,216	11,021	6,771	45,588	\$210,690	\$3,964,308	\$4,206,077
	2007	248,601	996'9	21,405	10,669	6,537	44,976	\$217,347	\$4,456,104	\$4,119,248
	2008	238,449	6,476	18,271	10,374	6,140	40,261	\$228,636	\$4,613,383	\$4,331,289
	2008	296,919	6,087	18,961	10,288	6,420	41,763	\$230,126	\$5,448,090	\$5,016,629
-	2010 Income and Expe	308,641 senses include the trans	6,193 Her of State Premium Appro	22,228 sprietions and Bor	10,039 Iding Assistance for	6,337 the State Feir, bu	44,797 I no State funded C.	22,228 10,039 6,337 44,797 \$172,865 isions and Bonding Assistance for the State Felt, but no State Nanded Capital Improvements.	\$6,539,962	\$6,013,376

		1982	1983	1984	1985	1986	1987	1988	1989	1990	1991	1992	1993	1994	1995	1996	1997	1998	1999	2000	2001	2002	2003	2004	2005	2006	2007	2008	2009	2010
	Number of Beef	291	387	434	589	374	433	374	418	407	371	411	369	339	408	345	336	367	298	233	359	448	355	327	230	258	246	333	230	215
	Entries	312	408	511	597	485	717	597	457	660	579	736	533	656	584	479	482	536	472	380	496	558	493	461	495	530	491	494	412	333
	Number of Dairy	170	178	122	249	209	151	164	179	169	180	200	135	139	126	84	71	126	191	162	71	91	130	135	75	110	116	125	98	120
	Entries	228	262	243	383	421	313	335	435	379	391	424	228	254	184	126	124	212	222	259	122	98	199	307	102	129	154	133	125	153
	Number of Swine	99	107	106	86	70	69	78	69	47	disease	50	92	95	63	80	56	49	175	147	420	407	305	311	300	308	469	409	300	273
	Entries	126	111	108	106	118	89	99	123	56	disease	89	137	146	107	111	93	90	279	155	434	422	527	617	566	599	512	461	427	464
	Number of Sheep	511	600	492	605	473	582	426	544	563	573	625	639	574	629	683	636	512	679	597	447	340	340	403	504	396	518	484	356	376
	Entries	786	863	728	827	658	849	670	770	677	844	924	947	1039	772	1115	845	679	893	847	640	485	588	560	648	597	647	624	623	530
	Number of Gosts/Liames	122	107	95	83	55	0	43	25	13	32	36	38	41	59	56	50	46	55	33	25	18	16	40	51	71	47	65	70	75
	Entries	139	122	102	120	62	0	79	28	21	82	68	108	114	152	106	112	99	91	62	60	58	56	75	84	130	102	110	100	109
	Number of Poutry		33	89	159	436	351	813	621	687	766	881	457	663	578	429	269	378	213	259	279	409	295	269	176	261	208	230	225	260
	Entries		33	88	158	472	384	813	673	767	676	981	557	713	578	429	269	378	213	259	262	367	317	261	168	249	198	217	249	315
۲	Number of Rabbits		44	37	42	60	43	113	82	114	124	159	162	168	243	318	1149	1388	870	598	252	300	350	508	360	268	274	305	340	316
_	Entries		44	41 ′	45	65	41	113	82	127	124	159	182	186	243	318	1149	1388	1204	798	547	549	871	1089	899	592	1220	1006	1045	1264
	Number of Horses	636	776	672	593	601	667	598	593	588	722	647	631	650	637	734	726	755	692	897	872	1079	909	812	775	915	673	611	589	560
	Entries	2155	2603	2437	1910	1741	1821	1916	2137	2285	3510	3060	2805	3283	3862	3874	4030	3559	3841	5017	4741	4980	4833	4724	4379	3754	3041	2380	3106	3025
	Ag Products	442	382	315	426	386	488	391	339	390	389	396	292	389	420	533	519	356	246	260	498	217	362	326	300	334	306	188	170	172
	Domestic Arts & Meats	863	764	842	678	735	1049	1153	1123	1077	1860	1064	870	857	981	779	718	785	821	727	626	583	736	671	710	723	589	448	502	501
	Sunilowers & Snacks				8.	12	5	12	7	4	0	0	0	0	0	0	0	0	0	0	0	0	0	0	0	0	0	0	0	0
	Needlework	849	855	839	750	865	708	1039	1139	851	917	928	833	689	714	584	679	679	613	605	603	493	579	589	453	451	348	304	342	321
	Flowers	418	312	263	399	564	493	490	449	476	471	637	523	542	736	436	398	537	543	548	607	406	907	948	971	920	920	948-	1002	739
	Fine Arts	325	344	335	266	290	304	. 418	482	475	514	563	556	548	552	511	495	456	555	377	329	348	344	. 355	371	235	222	269	266	326
	Photography	339	359	444	425	492	488	725	611	575	555	517	354	357	322	426	497	472	483	433	365	438	448	533	455	451	506	410	464	615
	Number of FFA	6529	6308	6479	6352	6629	8731	9737	9762	10019	10588	9598	9632	9636	10220	9362	10329	11927	12718	14238	14282	15604	15534	17677	20168	21216	21405	18271	18960	22228
	Number of 4-H	6257	7017	7600	7352	8430	9327	9793	10991	11635	10886	11382	11896	11282	11925	11489	11099	10863	11135	11604	11575	11909	12704	12475	11783	11021	10669	10374	10295	10039
	School Entries	1062	1365	1648	1700	1745	2021	2566	2586	2979	2948	3129	3337	2285	2753	2779	3350	3535	3553	3805	4191	4671	4249	4061	4159	3542	3175	3573	3474	3477
	Writing Entries	1100	1132	1125	1160	1200	750	780	700	566	475	490	440	451	293	427	365	255	270	400	304	430	350	150	150	100	452	100	125	140
	Dairy Bake-off &	95	104	100	60	0	0	0	O	0	0	0	0	0	0	0	0	0	0	0	0	0	0	0	G	- 0	0	0	0	. 0
	Crisco Contest					32	0	20	27	16	0	0	0	0	0	0	0	0	0	0	0	0	0	0	0	0	0	0	0	0
	Special Food Shows								20	0	50	56	15	16	11	12	17	45	44	33	85	23	27	19	32	15	19	6	75	46

22,025 23,388 24,248 23,722 25,402 28,536 31,744 32,941 34,035 36,041 35,201 34,246 33,443 35,409 33,898 35,588 36,851 38,196 40,805 40,967 42,639 44,124 46,098 46,893 45,588 44,976 40,310 41,762 44797 J

SALES TAX RECAP & NEWSPAPER CLIPPING SUMMARY

* (TAXES COLLECTED FROM NON FILERS/NOT REGISTERED WITH NORTH DAKOTA)

1975	*Sales Tax Collected \$7,952	*Taxable Dollars \$198,809	Newspaper Clippings 519
1975	\$10,179	\$254,475	544
1977	\$8,828	\$294,278	892
1978	\$10,811	\$360,382	830
1979	\$12,280	\$409,346	984
1980	\$12,145	\$404,818	1191
1981	\$17,254	\$575,135	1001
1982	\$20,610	\$686,998	1116
1983	\$26,419	\$660,474	1299
. 1984	\$30,200	\$755,000	1328
1985	\$28,717	\$717,918	1395
1986	\$33,000	\$825,000	1353
1987	\$46,876	\$852,291	1215
1988	\$49,030	\$891,436	1609
1989	\$37,896	\$631,605	1789
1990	\$38,526	\$770,521	1915
1991	\$42,014	\$840,286	. 1755
1992	\$45,941	\$918,825	1783
1993	\$43,388	\$867,764	1521
1994	\$48,524	\$970,473	1790
1995	\$53,041	\$1,060,825	1892
1996	\$52,327	\$1,046,542	1511
1997	\$54,073	\$1,081,460	1504
1998	\$55,235	\$1,104,704	1247
1999	\$45,953	\$919,055	1417
2000	\$50,134	\$1,002,680	1191
2001	\$45,121	\$902,431	1102
2002	\$41,064	\$821,272	1244
2003	\$49,702	\$969,571	1039
2004	\$60,800	\$1,207,381	920
2005	\$67,628	\$1,352,569	1611
2006	\$4 6,315	\$926,290	1019
2007 ***	\$29,825	\$596,491	1035
2008	\$49,570	\$991,414	910
2009	\$55,827	\$1,116,540	929
2010	\$78,643	\$1,572,855	718

MAJOR CAPITAL IMPROVEMENTS Source of Revenue

(also includes State and Local support of facilities)

The ND State Fair was authorized by the 1965 State Legislature with the 1st Fair held July 17-23 of 1966.

<u>YEAR</u> 1969	PROJECT 4-H & FFA BARN	STATE FUNDS \$25,000	LOCAL FUNDS	FAIR FUNDS
•	1/4 Mile Race Track	, ==,,	\$20,000	
1971	Horse Barn		\$16,000	\$39,000
1975	Caretakers House All Seasons Arena	\$500,000	\$1,700,000	\$27,000
1976	FFA Building Horse Barn & Stalls Paving & Lighting Interest	\$250,000 \$200,000	\$94,000	\$200,000 \$28,713
1977	New Shop Kiddies Barn Interest		\$8,000	\$11,000 \$29, 42 3
978	Warehouse Expo Barn & Stalls & Wash Trailer Park Sewer/Water/Electric System	\$500,000 \$40,000 \$60,000	\$1,700 ·	\$3,000
	3/8 Mile Race Track Security Fencing Toilets Interest		\$30,000	\$25,000 \$75,000 \$27,000 \$23,779
1979	Grandstand Seats Jaycees Building New Sidewalks Interest		\$60,000	\$35,000 \$8,000 \$16,658
1980	Avenue of Flags Crops & Gardens Bldg Parking Lot - Land Interest		\$2,500	\$2,500 \$70,000 \$95,000 \$13,976
1981	Fencing Paving Around Barns Front Sign Sewer & Water Drains on Ind. Midwa Parking Barriers & Signs Expanding Outdoor Horse Arena Interest	y		\$5,913 \$60,170 \$5,980 \$4,125 \$3,160 \$1,000 \$12,524

EAR	PROJECT	STATE FUNDS	LOCAL FUNDS	FAIR FUNDS
1982	Expanding Outdoor Horse Arena			\$1,000
	Landscape Machinery Area South of	Com. Bldg.		\$3,000
	New Aluminum Seats for Grandstand			\$40,000
	New Stalls for Goats & Sheep			\$7,500
	New Parking Lot Sign			\$6,250
	Fencing East Lot			\$4,000
	New Stage			\$49,000
	1st Phase of Electrical			\$6,440
	Renovation	\$110,600		
	Steel Post & Chain Fences Around G	irounds	•	\$10,038
	Concrete Benches		\$650	**
	Beer Garden Addition		\$6,500	\$8,868
	Electrical Service for Oil Show	_		\$1,400
	Construction Parking Lot N of Ground	ds		\$7,300
	Stage			\$48,658
	Pave Shuttle Bus Route			\$2,004 \$44.847
	Interest			\$11,847
1983	Stage Cover		\$7,800	\$15,800
	Electrical	\$39,400		\$38,614
	Comfort Station			\$73,022
	Signage			\$5,652
	Sheriff's Office			\$1,029
	Landscaping			\$1,094
	Livestock Pens			\$3,815
	Interest			\$10,007
1984	Parking Lot Landscaping			\$23,852
	Trees & Shrubs			\$1,999
	Signage			\$6,565
	Grandstand Gates & Entries			\$2,710
	Ticket Office Addition			\$4,194
	Pave Front of Grandstand			\$8,800
	Curbs			\$2,970
	In-field Transformer			\$2,700
	Spotlight Stand			\$750
	Commercial Building II			\$473,324
	Comfort Station Architect	1		\$960 \$6.877
	Landscaping at Stage II, Remove Ro	ad		\$6,877
	Interest			\$18,601
1985	All Seasons Arena Companion Struc			
	& Office under contract with inter	est	M4 400 440	6400 050
	payments pledged as of 1/8/85	•	\$1,486,418	\$433,658 \$500
	Landscape around Pond			\$590
	Paving Front Grandstand			\$5,325 \$4,450
	Remodel Picnic Area			\$4,459

1986	PROJECT Signage Trees	STATE FUNDS	LOCAL FUNDS	FAIR FUNDS \$764 \$1,080
	Waterline			\$8,678
	Beer Gardens			\$263,633
	Interest		\$25,950	\$44,338 \$22,004
•	Paving West Arena Sewer Improvement		\$45,000 \$166,181	\$22,961 \$1,908
	Paving		Ψ100,101	\$13,775
	Beer Gardens Heating	:		\$24,611
	Beer Gardens Fencing		#24.240	\$1,142
	Concessions Area Arena II Land		\$21,210	\$70,000
	Arches			\$6,733
	East Parking Lot Paving			\$420
	Trees		000 004	\$320
	Interest		\$88,234	\$70,423
1987	Arches		\$35,000 \$9,845	\$23,673 \$8,600
	Paying by Arch Dairy Barn Lighting		φ 3 ,0 4 3	\$8,000 \$1,041
	Morton Shop	٠		\$9,357
	Stage III			\$4,800
	Interest		\$78,152	\$120,339
1988	Cultural Concessions Area		\$8,057	
	Cultural Building Theater/Conference Room/			
•	Kitchen/Equipment/Restrooms		\$1,594,660	\$1,377,706
	Parking Lot			
	Gym Dandy's Center	\$70,000		\$330,000
	Dressing Room Backstage Bathroom			\$7,920 \$1,884
	Free Stage			\$1,000
	Defaulted Pledges		(\$357,000)	\$357,000
	Pedestrian Control		400 440	\$3,937
	Restaurant I		\$60,119	\$1,825
•	Honeywell Air Cleaners Interest		\$65,595	\$1,823 \$86,831
1989	Carnival Bathroom		4-0,0-0	\$14,605
1909	Commercial III/Sidewalk			\$8,424
	Gate Change/Shuttle Route			\$10,055
	Dressing Rooms		• • • • • • •	\$2,701
	Pepsi Gate		\$15,000 \$106.045	\$1,569
	Restaurant II Visibility Barrier Fence		\$106,045	\$3,135
	State Appropriation	\$201,027		(\$201,027)
	Interest		\$73,975	\$71,547

YEAR 1	PROJECT	STATE FUNDS	LOCAL FUNDS	FAIR FUNDS
1990	Camping			\$5,176
	Comm II/Heating & Air			\$139,559
	Comm II Restaurant		\$86,706	·
	Horse Barn			\$3,000
	Beer Gardens/Concrete			\$443
	Shuttle Route			\$1,849
	Coffee Room			\$495
	State Appropriation	\$210,000		(\$210,000)
•	Interest		\$72,821	\$247,093
1991	Camping/Elec/Sewer		\$7,200	\$10,000
	Comm II/Heat, Air, Lights			\$5,727
	Horse Barn II/Liner			\$1,312
	Cultural Bidg/Arbitration			\$13,834
	Ticket Booths			\$3,179
	Ticket Office/Electric			\$545
	Handicap Access/Grandstand			\$3,597
	Land			\$5,000
	Surface Drainage/Culverts			\$1,400
	Arena I Retrofit		\$370,000	
	Interest			\$329,883
1992	Expo Barn Concrete		\$27,339	
	Fence			\$6,293
	Ticket Booths			\$3,810
	State Appropriations	\$210,000		(\$210,000)
	Interest			\$261,620
1993	Horse Barn Concrete		\$74,116	
	City/Arena Maintenance Repairs		\$30,000	
	State Appropriations	\$210,000		(\$210,000)
	Interest			\$239,414
1994	West Lot		\$225,645	\$27,626
	Barn Moving		\$119,350	
	Grandstand Restrooms			\$40,407
	County/Building & Grounds Repair		\$57,524	
	City/Arena Maintenance Repairs		\$80,000	
	Interest			\$303,850
1995	West Lot			\$19,550
	Moving Reader Board Sign			\$7,350
	East Lot	\$30,000	\$20,000	\$91,261
	City/Arena Maintenance Repairs	, ,	\$80,000	, ,— -
	County/Building & Grounds Repair		\$67,818	
	State Appropriations	\$210,000	+1	(\$210,000)
	Interest/Debt Service	+= .0,000		\$186,333
				\$100,000

1996	PROJECT Midway Transformer Midway Parking Stage Roof Street Lights	STATE FUNDS	LOCAL FUNDS	\$1,000 \$1,000 \$24,709 \$119,233 \$5,500
•	City/Arena Maintenance Repairs County/Building & Grounds Repair Interest		\$80,000 \$69,849	, \$179,319
•	Flickertail Concrete			\$4,358
	Game and Fish Pond Fountain		\$103,000	\$2,324
	Sprinkler System	•	000 000	\$3,828
	City/Arena Maintenance Repairs County/Building & Grounds Repair		\$80,000 \$68,870	
	State Appropriations Interest	\$210,000		(\$210,000) \$171,886
1998	Flat Track - Drag Strip		\$290,344	
	County/Building & Grounds Repair City/Arena Maintenance Repair		\$85,678 \$80,000	
	Arena I Restrooms Pond Fountain			\$70,000 \$674
	Grounds Keeper's Garage			\$11,008
	Grounds Keeper's House Interest			\$5,230 \$165,602
	Expansion		\$241,881	\$4,664
1999	New Asphalt			\$112,049
	Fence Relocation North of Fair North Road Relocation		\$50,000	\$7,782 \$12,500
	Pavilion Project			\$829
	Electrical for Machinery Row West Lot Camping Improvements			\$15,487 \$11,781
	East Lot Fence Remove/Replace Industrial Lot Gravel		\$51,000	\$410
	Gate Repair/Install Barrier		\$51,000	\$835
	City/Arena Maintenance		\$80,000 \$01,605	
•	County City/Magic Place		\$91,605 \$6,916,560	
•	State Appropriations Interest	\$210,000		(\$210,000) \$156,18 4
2000	City/Magic Place/Renovation		\$1,445,519	
	City Kiddie barn relocation/parking		\$57,566	\$16,683
	Porter land			\$6,000
	Porter land fencing			\$2,324
	State Fair Park			\$33,090

(EAR 2000 (cont)	PROJECT West lot camping County	STATE FUNDS	LOCAL FUNDS \$95,328	FAIR FUNDS \$9,119
	Interest			\$148,137
2001	Carnival lot relocation Super Cross Track Super Cross Fence Super Cross Water Point State Appropriations City County Interest	\$210,000	\$30,000 \$15,000 \$6,000 \$95,320 \$180,140	\$93,892 (\$210,000) \$138,066
2002	Asphalt Camping Electrical East Lot Camping Electrical West Lot Office Cupboards City County Interest		\$15,030 \$10,104 \$99,681 \$190,367	\$32,210 \$1,942 \$135,639
2003	Air Conditioned Jaycees Air Conditioned Commercial I City County East Lot Electrical Upgrade Gate Arches Midway Restrooms Office Cupboards and Desks State Approriations Street Light (sand box) Interest	\$210,000	\$100,965 \$195,615	\$7,322 \$29,268 \$9,271 \$32,498 \$154,621 \$3,519 (\$210,000) \$1,284 \$83,597
2004	Arena Hallway Flooring City County Independent Midway Renovation Interest Office Cupboards and Desks Street Light West Lot Electrical Upgrade Interest		\$116,240 \$203,393	\$59,249 \$31,412 \$2,176 \$2,408 \$6,200 \$79,541

	2005	PROJECT Electrical Upgrades	STATE FUNDS	LOCAL FUNDS	FAIR FUNDS \$11,538
	2003	City County		\$133,300 \$212,371	411,000
		Gate Arches Lighting Office Cupboards			\$1,917 \$1,230
•		State Appropriations West Lot Electrical Upgrade	\$210,000	\$50,311	(\$210,000) \$23,852
•		Interest			\$73,073
	2006	All Seasons Arena Seating Upgrade City County		\$500,395 \$115,000 \$220,000	\$200,000
		East Lot RV		V	\$113,261
		West Lot Electrical & Grass Lots			\$2,500
		Interest			\$65,410
	2007	All Seasons Arena Seating Upgrade		\$7,511	\$26,940
		Asphalt City	\$28,488	\$169,495	
		County		\$236,789	
		Expo Barn Fan			\$14,258
		East Lot RV Interest			\$4,312 \$52,365
		State Appropriations	\$210,000		(\$210,000)
	2008	Asphalt	\$2,157		
		City		\$235,828	
		County Electrical RV Upgrade		\$281,032	\$15,500
		Commercial III Air Conditioner			\$36,069
		Grandstand Project	\$120,200		0.40.500
		Interest			\$43,586
	2009	Arena I Break Room			\$10,385
		Ashpalt Electrical Upgrade East Lot RV	\$234,356		\$39,617
		Electrical Upgrade Carnival RV	•		\$9,737
_		Electrical Upgrade South HB II			\$15,000
•		FFA Air Conditioner			\$18,505
		Grandstand Approp 2007-2009	\$129,800		\$4,046
		Grandstand Approp 2009-2011 Interest Paid	\$969,986		\$34,861
		North Road			\$12,500.
		Umbrella's Food Court			\$19,351
	-	City		\$260,885	
		County State Appropriations	\$210,000	\$284,198	(\$210,000)
		orate Appropriations	42.10,000		(4210,000)

DDG IEGT	CTATE ELIMING	LOCAL ELIMING	FAIR FUNDS
	STATE FUNDS	LOCAL FUNDS	
_			\$18,925
Umbrella's Food Court	•		\$23,159
West Lot Comfort Station		\$30,500	\$156,153
Carpet-Norsk Room & TJs			\$7,370
			\$4,769
•			\$25,000
			\$7,360
			\$34,210
•			\$33,855
			\$10,066
•			\$7,237
			· · · · · · · · · · · · · · · · · · ·
•		4007 707	\$102,751
•		, ,	
County		\$335,795	
Interest			\$31,999
Grandstand	\$13,003,452		\$58,019
Misc. Items Listed			\$835,291
TOTAL =	\$18,824,466	\$21,304,363	\$9,017,545
	Carpet-Norsk Room & TJs Night Deposit Vault East Lot RV Embankment Electrical Upgrade Carnival RV Expo Barn Re-Roof Wings Food Court Utilities Regrade West Lot Ticket Booth Asphalt City County Interest Grandstand Misc. Items Listed	Industrial Lot Regrade Umbrella's Food Court West Lot Comfort Station Carpet-Norsk Room & TJs Night Deposit Vault East Lot RV Embankment Electrical Upgrade Carnival RV Expo Barn Re-Roof Wings Food Court Utilities Regrade West Lot Ticket Booth Asphalt City County Interest Grandstand \$13,003,452	Industrial Lot Regrade Umbrella's Food Court West Lot Comfort Station \$30,500 Carpet-Norsk Room & TJs Night Deposit Vault East Lot RV Embankment Electrical Upgrade Carnival RV Expo Barn Re-Roof Wings Food Court Utilities Regrade West Lot Ticket Booth Asphalt City \$297,787 County \$335,795 Interest Grandstand \$13,003,452 Misc. Items Listed

1966

MAJOR IMPROVEMENTS: Non-specified improvements include the purchase of props, tables, chairs, display curtains, stock panels, tractors, vehicles and other equipment. The remodeling of the plumbing of 3 bathrooms in the Arts & Crafts Building; the remodeling of the grandstand ticket office; the addition of a mens toilet in the Arts & Crafts Building; \$8,000 worth of hand dryers; new staging; sodding of boulevards; replanting of grass; remodeling of the beer gardens & 4-H building; ticket booths; installation of new gates, fences & dividers; the demolition of two horse barns, the old hog & sheep bar, two race barns, an old log barn, two houses & the old office. The construction of a show mobile stage; a new underground drainage system; dredging of the pond; construction of a horse arena; cattle tie outs; new parking lot roadway & lights; aluminum benches; more portable bleachers; aluminum picnic tables; re-roofing of the dairy barn; painting of the domestic arts building, beef barn & dairy barn; new soffits on the horse barn; miscellaneous fencing; remodeling the pub bar & diaper stations; painting the grandstand. In all over \$835,291 worth of additional significant changes & improvements.

***Major improvements do not include general routine maintenance repairs, the purchase of consumable supplies, or replacement of equipment.

Footnote: A small portion of the interest credited to the support of Fair funding from 1976-1984 could possibly be credited to local funds. Also, the interest is included each year because the total of the project was entered when it was built.

MONEY PAID TO STATE GOVERNMENT BY AND BECAUSE OF STATE FAIR

2010 ESTIMATE REVENUE TO STATE GOVERNMENT FOR 12 MONTHS \$1,300,000

Sales taxes collected by state tax department

Taxes paid by North Dakota businesses on sales made during State Fair Estimated to be more than three times that of out-of-staters

State income taxes paid on income earned at the State Fair

Wages, salaries, professionals & businesses

Wholesale cigarette license and taxes

Gaming license as required by state law

Carnival gaming fees paid by Murphy Brothers

State Workers Compensation paid by State Fair

State Workers Compensation paid by others because of State Fair business

Taxes on beer paid to state by wholesalers

Use tax

State Beer License

County Beer License

Fees to Brand Inspector

Electrical, plumbing & health inspections

Food stand licenses

Gaming taxes

Unemployment insurance

Trucking permit

Sales taxes because of tourism to and through North Dakota

Gas taxes, etc (Minot est \$26M impact from Fair and other events hosted by the State Fair)

State income taxes paid by those providing services to Fair businesses

Summary of State Fair Board of Directors Actions 2010-2011

- 1. Minutes of previous meeting approved.
- 2. Financial statements approved
- 3. Annual report, year-end report and audit approved
- 4. Fair and Arena budgets approved
- 5. Renae Korslien travel expenses approved
- 6. Keep all livestock barns locked until 3pm day before the fair
- 7. Do not charge for primitive camping off grounds
- 8. Robert Wagoner terminated as General Manager
- 9. Renae Korslien named Interim Manager
- 10. Kranzler Kingsley contract issued for 2011, 2012
- 11.Non-Steroidal anti-inflammatory drugs or NSAIDS be added to drug screen tests
- 12. No Livestock will unload until inspected by a veterinarian
- 13. Five paid livestock entries of the same breed be on the entries from that year
- 14.Renae Korslien named General Manager
- 15. Total Structures issued an engineer's report on current stage roof
- 16. Grandstand bid packages awarded
- 17. Garrison Diversion grant application for the West Lot restrooms
- 18. The organizing of the North Dakota State Fair Foundation approved
- 19.Early releases granted
- 20.Cleo Cantion is writing a History Book on the North Dakota State Fair
- 21.Back into premium book that "no butt fans allowed in alleys and that exhibitors are responsible to clean up their area".
- 22.4-H Education Coordinator for North Dakota, Katie Tyler was introduced
- 23. Performance and retention bonus policy established



Financial Statements September 30, 2010 and 2009

North Dakota State Fair Association

North Dakota State Fair Association Table of Contents September 30, 2010 and 2009

Financial Statements	
Independent Auditor's Report	1
Management's Discussion and Analysis Balance Sheets	3
Balance Sheets	7
Statements of Revenues, Expenses and Changes in Net Assets	
Statements of Cash Flows	9
Statement of Appropriations	11
Notes to Financial Statements	12
Supplementary Information	
Report on Internal Control over Financial Reporting and on Compliance and Other Matters Based of Financial Statements Performed in Accordance with Government Auditing Standards	
Schedule of Findings, Recommendations, and Agency Responses	24
Independent Auditor's Specific Comments Requested by the North Dakota Legislative Audit and F	iscal Review



Independent Auditor's Report

The Board of Directors
North Dakota State Fair Association
Minot, North Dakota

We have audited the accompanying financial statements of the business-type activities of the North Dakota State Fair Association, enterprise fund of the State of North Dakota, as of and for the years ended September 30, 2010 and 2009, which comprise the Association's basic financial statements as listed in the table of contents. These financial statements are the responsibility of the North Dakota State Fair Association's management. Our responsibility is to express an opinion on these financial statements based on our audits.

We conducted our audits in accordance with auditing standards generally accepted in the United States of America and the standards applicable to financial audits contained in Government Auditing Standards, issued by the comptroller General of the United States. Those standards require that we plan and perform the audit to obtain reasonable assurance about whether the financial statements are free of material misstatement. An audit includes examining, on a test basis, evidence supporting the amounts and disclosures in the financial statements. An audit also includes assessing the accounting principles used and significant estimates made by management, as well as evaluating the overall financial statement presentation. We believe that our audit provides a reasonable basis for our opinion.

As discussed in Note 1, the financial statements of the North Dakota State Fair Association are intended to present the financial position, changes in financial position, and cash flows of the State of North Dakota that are attributable to the transactions of the North Dakota State Fair Association. They do not purport to, and do not, present fairly the financial position of the State of North Dakota as of September 30, 2010 and 2009 and the changes in financial position and cash flows for the years ended in conformity with accounting principles generally accepted in the United States of America.

In our opinion, the financial statements referred to above present fairly, in all material respects, the respective financial position of the North Dakota State Fair Association as of September 30, 2010 and 2009, and the changes in its financial position and its cash flows for the years then ended in conformity with accounting principles generally accepted in the United States of America.

In accordance with Government Auditing Standards, we have also issued a report dated November 4, 2010, on our consideration of North Dakota State Fair Association's internal control over financial reporting and our tests of its compliance with certain provisions of laws, regulations, contracts and grant agreements and other matters. The purpose of that report is to describe the scope of our testing of internal control over financial reporting and compliance and the results of that testing, and not to provide an opinion on the internal control over financial reporting or on compliance. That report is an integral part of an audit performed in accordance with Government Auditing Standards and should be considered in assessing the results of our audit.

The Management's Discussion and Analysis on pages 3 - 6, is not a required part of the basic financial statements but is supplementary information required by accounting principles generally accepted in the United States of America. We have applied certain limited procedures, which consisted principally of inquiries of management regarding the methods of measurement and presentation of the supplementary information. However, we did not audit the information and express no opinion on it.

Bismarck, North Dakota November 4, 2010

Ed Sailly LLP

This section of the Association's annual financial report presents our analysis of the financial performance during the fiscal year that ended September 30, 2010. Please read it in conjunction with the financial statements, which follow this section.

Financial Highlights

- The Association's net assets increased by \$14,315,138 or 106.2% in fiscal year 2010.
- During fiscal year 2009, the Association's net assets increased by \$1,075,135 or 8.67%.
- During fiscal year 2010, the Association's operating revenues increased \$762,639 or 14.6%, while operating expenses increased \$678,340 or 11%.
- In 2009, the Association's operating revenues increased \$1,010,788 or 24%, while operating expenses increased \$817,824 or 15.8%.
- Fair revenues in fiscal year 2010 increased to \$5,728,818 or 17.7% over last year.
- In fiscal year 2009, fair revenues increased to \$4,865,397 or 23.6% over fiscal year 2008.
- During fiscal year 2010, the property and equipment additions totaled \$15,877,444.
- During fiscal year 2009, the property and equipment additions totaled \$1,290,881.
- Depreciation expense for the current fiscal year totaled \$1,035,825.
- Depreciation expense for fiscal year 2009 totaled \$930,201.

Overview of the Financial Statements

This annual report consists of three parts: Management's Discussion and Analysis, Financial Statements, and Supplementary Information. The Financial Statements also include notes that explain in more detail some of the information in the financial statements.

Required Financial Statements

The Financial Statements of the Association report information about the Association using accounting methods similar to those used by private sector companies. These statements offer short and long-term financial information about its activities. The Balance Sheet includes all of the Association's assets and liabilities and provides information about the nature and amounts of investments in resources (assets) and the obligations to Association creditors (liabilities). It also provides the basis for computing rate of return, evaluating the capital structure of the Association and assessing the liquidity and financial flexibility of the Association. All of the current year's revenues and expenses are accounted for in the Statement of Revenues, Expenses, and Net Assets. This statement measures the success of the Association's operations over the past year and can be used to determine whether the Association has successfully recovered all its costs through its user fees and other charges, profitability and credit worthiness. The final required financial statement is the Statement of Cash Flows. The primary purpose of this statement is to provide information about the Association's cash receipts and cash payments during the reporting period. The statement reports cash receipts, cash payments, and net changes in cash resulting from operations, investing, and financing activities and provides answers to such questions as where did cash come from, what was cash used for, and what was the change in cash balance during the reporting period.

Financial Analysis of the Association

One of the most important questions asked about the Association's finances is "Is the Association as a whole better off or worse off as a result of the year's activities?" The Balance Sheet, and the Statement of Revenues, Expenses and Changes in Net Assets report information about the Association's activities in a way that will help answer this question. These two statements report the net assets of the Association and changes in them. You can think of the Association's net assets-the difference between assets and liabilities-as one way to measure financial health or financial position. Over time, increases or decreases in the Association's net assets are one indicator of whether its financial health is improving or deteriorating. However, you will need to consider other non-financial factors such as changes in economic conditions, population declines, and competitive forms of entertainment.

Net Assets

To begin our analysis, a summary of the Association's Balance Sheets is presented in the following:

Condensed Balance Sheets (In Thousands of Dollars)

	2010		2009		2008		Dollar Change		Total Percent Change
Current and other assets Capital assets	\$	5,157 24,401	\$	3,513 10,843	\$	3,155 10,495	\$	1,644 13,558	46.80% 125.04%
Total assets	_\$	29,558	<u>\$</u>	14,356	<u>_s</u>	13,650	<u> </u>	15,202	105.89%
Long-term debt outstanding Other liabilities	\$	595 1,169	\$	776 101	\$	957 289	\$	(181) 1,06 8	-23.32% 1057.43%
Total liabilities	_\$	1,764	\$	877	<u>s</u>	1,246	<u>\$</u>	887	101.14%
Invested in capital assets, net of related debt Restricted Unrestricted	\$	23,806 472 3,516	\$	10,067 473 2,939	\$	9,537 476 2,391	\$	13,739 (1) 577	136.48% -0.21% 19.63%
Total net assets	_\$	27,794	\$	13,479	<u>s</u>	12,404	\$	14,315	106.20%

As can be seen from the table above, net assets increased over \$14 million. This increase is due to the addition of the Grandstand and an increase in cash due to increased revenue from the 2010 Fair. Total liabilities increased \$887 thousand to \$1,764 thousand due to grandstand construction payables.

Net assets increased over \$1 million in fiscal year 2009 from fiscal year 2008. The increase was due to the construction in progress on the Grandstand and an increase in case due to increased revenue from the 2009 Fair. Liabilities in fiscal year 2009 decreased \$369 thousand to \$877 thousand from the prior year.

Condensed Statements of Revenues, Expenses and Changes in Net Assets (In Thousands of Dollars)

		2010		2009		2008		Dollar hange	Total Percent Change
Operating Revenues									
Fair proceeds and other revenue	\$	5,728	\$	4,865	\$	3,936	\$	863	17.74%
Arena revenue		210		320		244		(110)	-34.38%
Other revenue		23		14		8		9	64.29%
		5,961		5,199		4,188		762	14.66%
Nonoperating Revenues									
Local grants		634		545		517		89	16.33%
Interest and investment income		8		15		33		(7)	-46.67%
(Loss)/Gain on sale of fixed assets		(54)		(2)		5		<u>(52)</u>	2600.00%
•		588		558		555		30	5.38%
Total Revenue		6,549		5,757		4,743		792	13.76%
Operating Expenses									
General expenses		4,076		3,555		2,860		521	14.66%
Depreciation expense		1,036		930		['] 911		106	11.40%
Salaries, wages and vacation pay		1,291		1,276		1,174		15	1.18%
Premiums, trophies and awards		273		237		235		36	15.19%
		6,676		5,998		5,180		678	11.30%
Non Operating Expenses									
Interest expense		29		32		41		(3)	-9.38%
Bond issuance costs	٠	3		3		3		-`´	0.00%
Amortization		9		9		9		•	0.00%
		41		44		53_		(3)	-6.82%
Total Expenses		6,717		6,042		5,233		675	11.17%
Transfers -									
State Appropriations		14,483		1,360		561		13,123	964.93%
,							-		
Change in Net Assets		14,315		1,075		71		13,240	
Net Assets, Beginning of Year		13,479		12,404		12,333		1,075	
Net Assets, End of Year	<u>s</u>	27,794	\$	13,479	\$	12,404	<u>s</u>	14,315	106.20%

While the Balance Sheet shows the change in financial position of net assets, the Statement of Revenues, Expenses, and Changes in Net Assets, provides answers as to the nature and source of these changes. As can be seen above, the majority of the increase is in the change of net assets due to the building of the grandstand.

Depreciation expense for the current fiscal year has increased \$106 thousand. Depreciation expense for fiscal year 2009 increased \$19 thousand from the prior year.

Capital Assets

As of September 30, 2010, the Association had invested more than \$40 million in infrastructure including land, buildings, improvements and equipment. Approximately 96 percent of that total is related to land and structures. Maintenance and upkeep of those structures and improvements is a continual ongoing process for the Association. Annual yearly costs for building and grounds upkeep exceed \$285 thousand, excluding payroll costs for Association employees engaged in repair and upkeep procedures.

Current year additions to the capital asset category totaled approximately \$15.877 million, due to the Grandstand construction. See footnote 4 for additional details.

As of September 30, 2009, the Association had invested more than \$25 million in infrastructure including land, buildings, improvements and equipment. Approximately 93 percent of that total was related to land and structures.

Long-Term Debt

At year end, the Association had \$605 thousand in long and short-term debt down from \$795 thousand in the prior year for a decrease of 23.8 percent. The decrease is due to the annual payment of the current portion of the debt. See footnote 5 for additional details. In fiscal year 2009, the Association had \$795 thousand in long and short-term debt down from \$985 thousand in fiscal year 2008 for a decrease of 19 percent.

Economic Factors and Next Year's Operations

The North Dakota State Fair Association is in the entertainment business, and as such is dependent upon many factors affecting the entertainment spending decisions of its customers. Factors such as condition of the agriculture economy, oil industry, Minot Air Force Base, Canadian exchange rates, weather, and competing entertainment providers such as casinos can all have significant impact on turnout for the annual State Fair. Fair attendance figures have increased in the past couple of years because of the strong local economy.

Contacting the Association's Financial Manager

This financial report is designed to provide our state citizens, customers, and creditors with a general overview of the Association's finances and to demonstrate the Association's accountability for the money it receives. If you have questions about this report or need additional financial information, contact the North Dakota State Fair Association office at P.O. Box 1796, Minot, ND 58702-1796.

	2010	2009		
Liabilities and Net Assets		,		
Current Liabilities				
Trade accounts payable	\$ 1,105,092	\$ 31,446		
Accrued interest payable	9,215	12,000		
Current portion of accrued employee leave	20,000	20,000		
Bonds payable	185,000	190,000		
Total current liabilities	1,319,307	253,446		
Noncurrent Liabilities				
Accrued employee leave, net of current portion	34,466	37,134		
Bonds payable, net of unamortized				
discount (2010 - \$10,215; 2009 - \$18,969)	409,785	586,031		
Total noncurrent liabilities	444,251	623,165		
Total liabilities	1,763,558	876,611		
Net Assets				
Invested in capital assets, net of related debt	23,805,904	10,067,160		
Restricted for debt service	471,856	473,219		
Unrestricted	3,516,350	2,938,593		
Total net assets	27,794,110	13,478,972		
Total liabilities and net assets	\$ 29,557,668	\$ 14,355,583		

	2010	2009
Operating Revenues	ф. с 7 20 010	m 4966307
Fair proceeds and other revenue	\$ 5,728,818	\$ 4,865,397
Arena revenue	209,876	319,984
Other revenue	22,907	13,581
Total operating revenues	5,961,601	5,198,962
Operating Expenses		
General expenses	4,075,876	3,554,803
Depreciation expense	1,035,825	930,201
Salaries, wages and vacation pay	1,291,636	1,276,161
Premiums, trophies and awards	272,866	236,698
Total operating expenses	6,676,203	5,997,863
Operating Loss	(714,602)	(798,901)
Nonoperating Revenues (Expenses)		
Local grants	633,582	545,080
Interest and investment income	8,287	9,241
Net increase (decrease) in fair value of investments	(11)	5,308
Loss on disposal of fixed assets	(54,024)	(1,522)
Interest expense	(29,214)	(32,136)
Bond issuance costs	(3,335)	(3,335)
Amortization of bond discount	(8,754)	(8,754)
Total nonoperating revenues	546,531	513,882
Loss Before Transfers	(168,071)	(285,019)
Transfers - State Appropriations	14,483,209	1,360,154
Change in Net Assets	14,315,138	1,075,135
Net Assets, Beginning of Year	13,478,972	12,403,837
Net Assets, End of Year	\$ 27,794,110	\$ 13,478,972

	2010	2009
Operating Activities Cash received from customers Cash payments for goods and services Cash payments to employees	\$ 5,986,095 (3,268,117) (1,294,304)	\$ 5,429,676 (3,995,581) (1,267,080)
Net Cash from Operating Activities	1,423,674	167,015
Non-Capital Financing Activities Local grants received State appropriations received	633,582 453,575	545,080 1,360,154
Net Cash from Non-Capital Financing Activities	1,087,157	1,905,234
Capital and Related Financing Activities Payments for capital acquisitions State appropriations received Proceeds from sale of fixed assets Principal payments on bonds Interest paid	(14,647,347) 13,003,072 - (190,000) (31,999)	(1,290,882) 10,600 (190,000) (34,861)
Net Cash used for Capital and Related Financing Activities	(1,866,274)	(1,505,143)
Investing Activities Receipts of interest and dividends Purchase of US Treasury Notes Proceeds from the sale of US Treasury Notes	8,298 (221,011) 221,000	3,933 (438,681) 443,989
Net Cash from Investing Activities	8,287	9,241
Net Change in Cash and Cash Equivalents	652,844	576,347
Cash and Cash Equivalents, Beginning of Year	3,203,549	2,627,202
Cash and Cash Equivalents, End of Year	\$ 3,856,393	\$ 3,203,549

	2010	2009
Reconciliation of Operating Income		
to Net Cash from Operating Activities		
Operating loss	\$ (714,602)	\$ (798,901)
Adjustments to reconcile operating loss		
to net cash from operating activities	1.025.925	020 201
Depreciation Changes in operating assets and liabilities	1,035,825	930,201
Customer receivables	24,494	230,714
Prepaid expenses	6,979	(9,591)
Trade accounts payable	1,073,646	(194,489)
Accrued leave	(2,668)	9,081
Net Cash from Operating Activities	<u>\$ 1,423,674</u>	\$ 167,015
Summary of Cash and Cash Equivalents		
Unrestricted cash in banks	\$ 3,605,522	\$ 2,951,326
Restricted cash in banks	250,871	252,223
		<u></u>
	\$ 3,856,393	\$ 3,203,549
Supplemental Disclosure of		
Noncash Capital Financing Activities		
Amortization of bond discount	\$ 8,754	\$ 8,754
Amortization of bond issuance costs	<u>\$ 3,335</u>	\$ 3,335

North Dakota State Fair Association Statement of Appropriations Year Ended September 30, 2010

	2009-2011 Appropriation	7/1/2009- 9/30/2009 Expenditures	10/1/2010- 9/30/2010 Expenditures	Unexpended Appropriations at 9/30/2010	
Debt Service	\$ 210,000	\$ -	\$ 190,000	\$ 20,000	
Grandstand	15,000,000	970,366	14,029,634	-	
Premiums	487,150	236,698	250,452		
	\$ 15,697,150	\$ 1,207,064	\$ 14,470,086	\$ 20,000	

The following schedule shows the appropriated and non-appropriated portion of premiums, operating expenses, interest expense and bond principal payments for the two-year period ended September 30, 2010. Non-appropriated expenditures are made in accordance with NDCC 4-02.1-15.

	FY 2010 Appropriated	FY 2010 Non-appropriated	FY 2009 Appropriated	FY 2009 Non-appropriated	Fiscal Years 2009-2010 Total
Premiums Operating expenses Interest expenses Asphalt Grandstand Principal payments on bonds	\$ 250,452 	\$ 22,414 6,403,337 29,214 104,368	\$ 236,698 - 16,412 1,100,166 15,000	\$ - 5,761,165 32,136 - -	\$ 509,564 12,164,502 61,350 16,412 15,234,168 205,000
	\$ 14,470,086	\$ 6,559,333	\$ 1,368,276	\$ 5,793,301	\$ 28,190,996

Note 1 - Nature of Operations and Summary of Significant Accounting Policies

The North Dakota State Fair Association is an Enterprise Fund of the State of North Dakota. The purpose of the State Fair Association is to conduct an annual exhibition of the state's resources and products in order to promote the state.

The accompanying financial statements of the North Dakota State Fair Association follow the pronouncements of the Governmental Accounting Standards Board (GASB), which is the nationally accepted standard-setting body for establishing generally accepted accounting principles for governmental entities. In addition, the Association follows all nonconflicting pronouncements of the Financial Accounting Standards Board (FASB) issued and effective subsequent to November 30, 1989.

The accounting policies of the North Dakota State Fair Association conform to generally accepted accounting principles as applicable to local governmental units. The following is a summary of the more significant policies:

Reporting Entity

For financial reporting purposes, the North Dakota State Fair Association has included all funds, and has considered all potential component units for which the North Dakota State Fair Association is financially accountable, and other organizations for which the nature and significance of their relationship with the North Dakota State Fair Association are such that exclusion would cause the North Dakota State Fair Association's financial statements to be misleading or incomplete. The North Dakota State Fair Association has no component units. Governmental Accounting Standards Board has set forth criteria to be considered in determining financial accountability. This criteria includes appointing a voting majority of an organization's governing body and (1) the ability of the North Dakota State Fair Association to impose its will on that organization or (2) the potential for the organization to provide specific financial benefits to, or impose specific financial burdens on the North Dakota State Fair Association.

Revenue Recognition

Revenue is recognized on the accrual basis for financial reporting. Appropriations received but not spent are recorded as due to the State General Fund on the accompanying balance sheet.

Infrastructure, Buildings, and Equipment

Infrastructure, buildings and equipment are stated at cost except for donated assets which are reported at fair value on the date received. Expenditures exceeding \$5,000 for renewals and improvements that significantly add to the productive capacity or extend the useful life of an asset are capitalized. Expenditures for maintenance, repairs and improvements less than \$5,000 are currently charged to expense.

Depreciation is provided for over the estimated useful lives of the individual assets using the straight-line method. The estimated useful lives used in the computation of depreciation are as follows:

Infrastructure Buildings Equipment 5-25 years

20-40 years

3-15 years

Pension Costs

Pension costs are funded as they accrue.

Cash and Cash Equivalents

For purposes of reporting cash flows, the Association considers all Treasury bills, commercial paper, certificates of deposit and money market funds which have an original maturity of three months or less to be cash equivalents.

Accounts Receivable

Accounts receivable are carried at original invoice amount less a reserve estimate made for doubtful accounts. Management's estimate of the allowance for doubtful accounts is based on historical loss levels and an analysis of the collectibility of individual accounts. Accounts receivable are due within 30 days after which they are charged interest at 18% annually.

Due from State General Fund

The North Dakota State Fair receives funds from the State of North Dakota General Fund for certain activities designated during the State budget appropriations. The State allocates these funds to the State Fair Association after the Association has spent them on the applicable activities, so occasionally depending on the timing of the expenditures and when the funds are received from the State this can result in a due from the State General Fund.

Prepaid Items

Certain payments to vendors reflect costs applicable to future accounting periods and are recorded as prepaid items in the fund financial statements.

Bond Issuance Costs and Bond Discounts

Bond issuance costs and bond discounts are amortized over the life of the bonds using the straight-line method.

Operating Revenues

For purposes of differentiating operating revenues from nonoperating revenues, the Association considers support received from the City of Minot and Ward County to be non-operating revenues. The stated purpose of the support from the mentioned entities is to help offset the operating expenses related to the fair and ice arena activities. Expenses related to the maintenance and operations of these facilities are classified as operating expenses.

Restricted Resources

It is the Association's policy to first apply restricted resources when an expense is incurred for which both restricted and unrestricted resources are available.

Compensated Absences

Employees accrue annual leave at a rate of eight hours per month for the first three years of continuous service. The accrual rate is increased to ten hours per month after three years, twelve hours per month after seven years, fourteen hours per month after thirteen years, and sixteen hours per month after eighteen years of service. The maximum amount of leave that may be carried forward each calendar year is 240 hours. All unpaid leave is payable upon termination.

Permanent employees also earn sick leave at a rate of eight hours per month. Sick leave is being carried over from year to year. If an employee leaves after ten continuous years of service, the employee will be paid for ten percent of any unused accumulated sick leave.

Advertising Costs

Advertising costs are expensed as incurred. Total advertising expense for the years ended September 30, 2010 and 2009, is \$270,877 and \$259,148, respectively.

Estimates

Management uses estimates and assumptions in preparing financial statements in accordance with generally accepted accounting principles. Those estimates and assumptions affect the reported amounts of assets and liabilities, the disclosure of contingent assets and liabilities, and the reported revenues and expenses. Actual results could vary from the estimates that were used.

Note 2 - Cash

Custodial Credit Risk

State law generally requires that all state funds be deposited in the Bank of North Dakota. NDCC 21-04-02 provides that public funds belonging to or in the custody of the state shall be deposited in the Bank of North Dakota. Also, NDCC 6-09-07 states, "all state funds... must be deposited in the Bank of North Dakota" or must be deposited in accordance with constitutional and statutory provisions.

Note 3 - Investments

As of September 30, 2010 and 2009, the Association has the following investments:

Investment	Maturity	2010 Y Fair Value			2009 Fair Value		
U.S. Treasury note	10/21/10	\$	220,985	\$	220,996		

State law generally requires that all state funds be deposited in the Bank of North Dakota. NDCC 21-04-02 provides that public funds belonging to or in the custody of the state shall be deposited in the Bank of North Dakota. The North Dakota State Fair Association only invests in investments offered by the State Treasurer.

Interest Rate Risk

Interest rate risk is the risk that changes in interest rates of debt securities will adversely affect the fair value of an investment. The price of a debt security typically moves in the opposite direction of the change in interest rates. The Association does not have a formal investment policy that limits investment maturities as a means of managing its exposure to potential fair value losses arising from future changes in interest rates.

Note 4 - Capital Assets

The components and changes in components of capital assets at September 30, 2010 and 2009 are as follows:

	Balance 09/30/09	Additions/ Depreciation Expense	Deletions	Balance 09/30/10
Capital Assets Not Being Depreciated				
Land	\$ 390,816	\$ -	\$ -	\$ 390,816
Construction in process	1,220,366	-	(1,220,366)	-
Capital Assets Being Depreciated				
Infrastructure	3,263,396	202,589	-	3,465,985
Buildings	19,195,762	15,590,338	(188,013)	34,598,087
Equipment	1,781,536	84,517	(144,870)	1,721,183
-	25,851,876	15,877,444	(1,553,249)	40,176,071
Less accumulated depreciation				
Infrastructure	(2,302,361)	(122,507)	-	(2,424,868)
Buildings	(11,147,004)	(855,899)	134,053	(11,868,850)
Equipment	(1,559,320)	(57,419)	135,075	(1,481,664)
	(15,008,685)	(1,035,825)	269,128	(15,775,382)
Net	\$_10,843,191	\$ 14,841,619	\$ (1,284,121)	\$ 24,400,689

	Balance 09/30/08		Additions/ Depreciation Expense		Deletions		Balance 09/30/09	
Capital Assets Not Being Depreciated Land	\$	390,816	\$	_	\$	_	\$	390,816
Construction in process	Ф	120,200	Φ	1,100,166	Ф	_	Ф	1,220,366
Capital Assets Being Depreciated		120,200		1,100,100				1,220,500
Infrastructure		3,170,130		93,266		_		3,263,396
Buildings		19,403,252		55,348		(262,838)		19,195,762
Equipment		1,739,435		42,101		-		1,781,536
• •		24,823,833		1,290,881		(262,838)		25,851,876
Less accumulated depreciation						• 1		
Infrastructure		(2,182,605)		(119,756)		-		(2,302,361)
Buildings		(10,637,950)		(759,771)		250,717	,	(11,147,004)
Equipment		(1,508,646)		(50,674)				(1,559,320)
	_	(14,329,201)		(930,201)		250,717		(15,008,685)
Net	<u>\$</u>	10,494,632	<u>\$</u> _	360,680	\$	(12,121)	\$_	10,843,191

Note 5 - Long - Term Debt

Changes in Bonds Payable and Accrued Employee Leave

The following is a summary of changes in bonds payable and accrued employee leave for the year ended September 30, 2010 and 2009:

	Balance /30/2009	Ad	ditions	Re	tirements		Balance /30/2010	Current Portion
Bonds Payable	\$ 795,000	\$	•	\$	(190,000)	\$	605,000	\$ 185,000
Accrued Employee Leave	57,134		-		(2,668)		54,466	20,000
·	Balance /30/2008	_Ad	ditions	Re	tirements	-	Balance /30/2009	 Current Portion
Bonds Payable	\$ 985,000	\$	-	\$	(190,000)	\$	795,000	\$ 190,000
Accrued Employee Leave	48,053		9,081		-		57,134	20,000

Maturities of Bonds Payable

Maturities of principal and interest on bonds are as follows:

Year Ended September 30,	Principal		Interest		Total
2011 2012	\$ 185,6 420,0		23,483 9,660	\$	208,483 429,660
	\$ 605,0	000\$_	33,143	_\$_	638,143

The following summarizes the Association's bond outstanding at September 30, 2010.

Description and Due Date	Interest Rate	Original Issue Amount
Refunding Revenue Bonds Series 2001 12/01/02 - 12/01/11	3.5 - 4.6	\$ 2,205,000

Refunding Revenue Bonds Series 2001

Interest on the 2001 Series Bonds is payable semi-annually on June 1 and December 1 of each year. The bonds maturing on December 1, 2011 are not subject to optional redemption prior to maturity except under extraordinary circumstances. The bonds are presented on the balance sheet net of unamortized discount of \$10,215 and \$18,969 for the years ended September 30, 2010 and 2009, respectively. The bonds are secured by the Association's net revenues, designated appropriations from the North Dakota Legislature, a Reserve Account in the amount of \$221,856, and by an Emergency Reserve Account in the amount of \$250,000.

Note 6 - Appropriations

The North Dakota State Fair Association receives premium appropriations from the State of North Dakota. These premium appropriations are restricted for the purpose of providing premiums to fair exhibition winners. Premium appropriations expended for the years ended September 30, 2010 and 2009, were \$250,452 and \$236,698, respectively.

The North Dakota State Fair Association receives debt service appropriations from the State of North Dakota. These amounts are restricted for the purpose of bond payments. Debt service appropriations expended for September 30, 2010 and 2009 totaled \$190,000 and \$15,000, respectively.

The North Dakota State Fair Association receives capital outlay appropriations from the State of North Dakota. These amounts are restricted for the purpose of asphalt repairs and the new grandstand project. Asphalt appropriations expended for September 30, 2010 and 2009 totaled \$0 and \$16,412, respectively. Grandstand appropriations expended for September 30, 2010 and 2009 totaled \$14,029,634 and \$1,100,166, respectively.

Note 7 - Pensions

The North Dakota State Fair Association participates in the North Dakota Public Employees' Retirement System (NDPERS) administered by the State of North Dakota. The following is a brief description of the plan.

Description of Plan

NDPERS is a cost-sharing multiple-employer defined benefit pension plan covering substantially all classified employees of the North Dakota State Fair Association. The plan provides retirement, disability and death benefits. If an active employee dies with less than five years of credited service, a death benefit equal to the value of the employee's accumulated contributions, plus interest, is paid to the employee's beneficiary. If the employee has earned more than five years of credited service, the surviving spouse will be entitled to a single payment refund, life-time monthly payments in an amount equal to 50% of the employee's accrued normal retirement benefit, or 60 monthly payments equal to the employee's accrued normal retirement benefit calculated as if the employee were age 65 the day before death occurred (or, effective August 1, 1995, monthly payments in an amount equal to the employees' accrued 100% joint and survivor retirement benefit if the member had reached normal retirement age prior to date of death). If the surviving spouse dies before the employee's accumulated pension benefits are paid, the balance will be payable to the surviving spouse's designated beneficiary.

Eligible employees, who become totally disabled after a minimum of 180 days of service, receive monthly disability benefits that are equal to 25% of their final average salary with a minimum benefit of \$100. To qualify under this section, the employee must meet the criteria established by the Retirement Board for being considered totally disabled.

Employees are entitled to unreduced monthly pension benefits equal to 2.0% of their final average salary for each year of service beginning when the sum of age and years of credited service equal or exceed 85, or at normal retirement age (65). The plan permits early retirement at ages 55-64, with five or more years of service. NDPERS issues a publicly available financial report that includes financial statements and the required supplementary information for NDPERS. That report may be obtained by writing to NDPERS; 400 E. Broadway, Suite 505; P.O. Box 1214; Bismarck, ND 58502-1214.

Funding Policy

NDPERS is funded by employee contributions (set by statute) of 4% of regular compensation. During the 1983-1985 biennium the State implemented the employer pickup provision of the IRS code whereby a portion or all of the required employee contributions are made by the employer. The State is paying the full employee contribution. Employer contributions of 4.12 percent of covered compensation are set by statute. The required contributions are determined using an entry age normal actuarial funding method. The North Dakota Retirement Board was created by the State legislature and is the governing authority of NDPERS. Benefit and contribution provisions are administered in accordance with Chapter 54-52 of the North Dakota Century Code. The North Dakota State Fair Association's required and actual contributions to NDPERS for the fiscal years ending September 30, 2010, 2009, and 2008, were \$32,287, \$33,230, and \$29,494, respectively.

Note 8 - Lease Agreements

The North Dakota State Fair Association, as lessor, has entered into lease agreements with local organizations for the use of Association buildings. The lessees have use of the facilities for established months of each year and the Association has use of the facilities for the period which coincides with fair time.

Lease terms are as follows:

	Term and Expiration Date	Anr	Annual Rental	
Gymagic Gymnastics Agreement	5 years through September 2012,	\$	24,000	
All Seasons Arena Ice Contract	Annual with renewal option		105,900	
Norsk Hostfest Contract	5 years through October 2011		156,400	
Minot Curling Club Contract	5 years through April 20, 2012		6,000	

The leases are accounted for as operating leases. The Gymagic Gymnastics and the Minot Curling Club leases are noncancelable. The All Seasons Arena Ice Contract and Norsk Hostfest contracts cancelable in the event the facilities specified within the contracts are destroyed. The annual rent for the Norsk Hostfest lease will start increasing in fiscal year 2010 as stated within the agreement.

The minimum aggregate lease revenue over the next five years is as follows:

Years Ended September 30,	A	Amount	
2011 2012	\$	292,300 30,000	
	\$	322,300	

The North Dakota State Fair Association entered into an operating lease commitment for lease of mailing equipment on June 1, 2007. The non-cancelable lease requires monthly payments of \$66 through May 31, 2012.

Annual lease commitments under this obligation are as follows:

Years Ended September 30,	Amount	
2011 2012	\$	792 52 8
	\$	1,320

Note 9 - Risk Management

The North Dakota State Fair Association is exposed to various risks of loss related to torts; theft of, damage to, and destruction of assets; errors and omissions; injuries to employees; and natural disasters. The following are funds/pools established by the State for risk management issues:

The 1995 Legislative Session established the Risk Management Fund (RMF), an internal service fund, to provide a self-insurance vehicle for funding the liability exposures of State agencies resulting from the elimination of the State's sovereign immunity. The RMF manages the tort liability of the State, its agencies' employees and the University System. All State agencies participate in the RMF and their fund contribution was determined using a projected cost allocation approach. The statutory liability of the State is limited to a total of \$250,000 per person and \$1,000,000 per occurrence.

In 1986 State agencies and political subdivisions of the State of North Dakota joined together to form the North Dakota Insurance Reserve Fund (NDIRF), a public entity risk pool currently operating as a common risk management and insurance program for over 2,000 State agencies and political subdivisions. The North Dakota State Fair Association pays an annual premium to NDIRF for its general liability, auto, and inland marine insurance coverage. The coverage by NDIRF is limited to losses of one million dollars per occurrence.

The Association also participates in the North Dakota Fire and Tornado Fund and the State Bonding Fund. The agency pays an annual premium to the Fire and Tornado Fund to cover property damage to building and personal property. Replacement cost coverage is provided by estimating replacement cost in consultation with the Fire and Tornado Fund. The Fire and Tornado Fund is reinsured by a third party insurance carrier for losses in excess of one million dollars per occurrence during a 12 month period. The State Bonding Fund currently provides the agency with blanket fidelity bond coverage in the amount of \$2,000,000 for its employees. The State Bonding Fund does not currently charge any premium for this coverage.

The agency participates in the North Dakota Workforce Safety and Insurance Fund (WSI), an Enterprise Fund of the State of North Dakota. The WSI is a state insurance fund and a "no fault" insurance system covering the State's employers and employees financed by premiums assessed to employers. The premiums are available for the payment of claims to employees injured in the course of employment.

There have been no significant reductions in insurance coverage from the prior year and settled claims resulting from these risks have not exceeded insurance coverage in any of the past two fiscal years.

Note 10 - Commitments

The North Dakota State Fair Association entered into a lease and concessions arrangement with M & S Concessions. The lessee is responsible to provide for its own concession equipment. In the event that the lease is not renewed or terminated, the Association is committed to purchase the equipment and improvements installed by the lessee at a price equal to "depreciated value." Depreciated value means the original cost of the equipment or improvements, less 10% per year from the date of installation to the date of termination. Estimated depreciated value at September 30, 2010 is approximately \$298,222.



Supplementary Information September 30, 2010 and 2009

North Dakota State Fair Association



Report on Internal Control over Financial Reporting and on Compliance and Other Matters Based on an Audit of Financial Statements Performed in Accordance with Government Auditing Standards

The Board of Directors
North Dakota State Fair Association
Minot, North Dakota

We have audited the financial statements of the North Dakota State Fair Association, as of and for the year ended September 30, 2010, and have issued our report thereon dated November 4, 2010. We conducted our audit in accordance with auditing standards generally accepted in the United States of America and the standards applicable to financial audits contained in *Government Auditing Standards*, issued by the Comptroller General of the United States.

Internal Control over Financial Reporting

In planning and performing our audit, we considered North Dakota State Fair Association's internal control over financial reporting as a basis for designing our auditing procedures for the purpose of expressing our opinion on the financial statements, but not for the purpose of expressing an opinion on the effectiveness of North Dakota State Fair Association's internal control over financial reporting. Accordingly, we do not express an opinion on the effectiveness of North Dakota State Fair Association's internal control over financial reporting.

Our consideration of internal control over financial reporting was for the limited purpose described in the preceding paragraph and was not designed to identify all deficiencies in internal control over financial reporting that might be significant deficiencies or material weaknesses and therefore, there can be no assurance that all deficiencies, significant deficiencies, or material weaknesses have been identified. However, as described in the accompanying schedule of findings, recommendations, and agency responses, we identified certain deficiencies in internal control over financial reporting that we consider to be material weaknesses and other deficiencies that we consider to be significant deficiencies.

A deficiency in internal control exists when the design or operation of a control does not allow management or employees, in the normal course of performing their assigned functions, to prevent, or detect and correct misstatements on a timely basis. A material weakness is a deficiency, or combination of deficiencies, in internal control such that there is a reasonable possibility that a material misstatement of the entity's financial statements will not be prevented, or detected and corrected on a timely basis. We consider deficiency 10-2 as described in the accompanying schedule of findings, recommendations, and agency responses to be a material weakness.

A significant deficiency is a deficiency, or combination of deficiencies in internal control that is less severe than a material weakness, yet important enough to merit attention by those charged with governance. We consider deficiency 10-1 as described in the accompanying schedule of findings, recommendations, and agency responses to be a significant deficiency.

Compliance and Other Matters

As part of obtaining reasonable assurance about whether the North Dakota State Fair Association's financial statements are free of material misstatement, we performed tests of its compliance with certain provisions of laws, regulations, contracts, and grant agreements, noncompliance with which could have a direct and material effect on the determination of financial statement amounts. However, providing an opinion on compliance with those provisions was not an objective of our audit and, accordingly, we do not express such an opinion. The results of our tests disclosed no instances of noncompliance or other matters that are required to be reported under Government Auditing Standards.

The North Dakota State Fair Association's responses to the findings identified in our audit are described in the accompanying schedule of audit findings. We did not audit the North Dakota State Fair Association's responses and accordingly, we express no opinion on them.

This report is intended solely for the information and use of the Legislative Audit and Fiscal Review Committee, management, federal awarding agencies, and other state officials and is not intended to be and should not be used by anyone other than these specified parties.

Bismarck, North Dakota

Ed Sailly LLP

November 4, 2010

Current Audit Findings and Recommendations

10-1 Segregation of Duties - Significant Deficiency

Condition: The Association has a lack of segregation of duties in certain areas due to a limited staff.

<u>Criteria</u>: A good system of internal accounting control contemplates an adequate segregation of duties so that no one individual handles a transaction from its inception to its completion.

Cause: The control deficiency could result in the improper recording of a transaction.

<u>Effect</u>: Inadequate segregation of duties could adversely affect the Association's ability to detect misstatements in amounts that would be material in relation to the financial statements in a timely period by employees in the normal course of performing their assigned function.

<u>Recommendation</u>: While we recognize that your office staff may not be large enough to permit complete segregation of duties in all respects for an effective system of internal control, all accounting functions should be reviewed to determine if additional segregation is feasible and to improve efficiency and effectiveness of financial management of the Association.

Management's Response: At the present time the North Dakota State Fair has segregated the duties of all key accounting personnel in the most efficient manner possible, given its limited staff. Due to cost constraints, there will be no further administrative employees added.

10-2 Preparation of Financial Statements - Material Weakness

<u>Criteria</u>: Proper controls over financial reporting include the ability to prepare financial statements and accompanying notes to the financial statements that are materially correct.

<u>Condition</u>: The Association does not have an internal control system designed to provide for the preparation of the financial statements being audited. As auditors, we were requested to draft the financial statements and accompanying notes to the financial statements. This circumstance is not unusual in an organization of your size. It is the responsibility of management and those charged with governance to make the decision whether to accept the degree of risk associated with this condition because of cost or other considerations.

<u>Cause</u>: The control deficiency could result in a misstatement to the presentation of the financial statements.

<u>Effect</u>: Inadequate controls over financial reporting of the Association result in more than a remote likelihood that the Association would not be able to draft the financial statements and accompanying notes to the financial statements that are materially correct without the assistance of the auditors.

Recommendation: While we recognize that this condition is not unusual for an organization your size, it is important that you be aware of this condition for financial reporting purposes. Management and the Board should continually be aware of the financial reporting of the Association and changes in reporting requirements.

Management's Response: Since it is not cost-effective for an for an organization our size to have staff to prepare audit-ready financial statements, we have chosen to hire Eide Bailly, a public accounting firm, to prepare the audit financial statements as part of their annual audit of the North Dakota State Fair.



Independent Auditor's Specific Comments Requested by the North Dakota Legislative Audit and Fiscal Review Committee

The Board of Directors North Dakota State Fair Association Minot, North Dakota

The Legislative Audit and Fiscal Review Committee require that certain items be addressed by independent certified public accountants performing audits of state agencies. The items and our responses regarding the September 30, 2010, audit of the North Dakota State Fair Association are as follows:

Audit Report Communications

1.	What type of opinion	was issued on the financia	I statements?
----	----------------------	----------------------------	---------------

Unqualified.

2. Was there compliance with statutes, laws, rules, and regulations under which the agency was created and is functioning?

Yes.

3. Was internal control adequate and functioning effectively?

See schedule of findings for deficiencies in internal control, we consider the deficiency described in finding 10-1 to be a significant deficiency in internal control over financial reporting and deficiency 10-2 to be a material weakness in internal control over financial reporting.

4. Were there any indications of lack of efficiency in financial operations and management of the agency?

No.

5. Has action been taken on findings and recommendations included in prior audit reports?

In regards to the segregation of duties finding in the prior year the Association feels they have segregated the duties of all key accounting personnel in the most efficient manner possible, given its limited staff. Due to cost constraints, they will not be adding administrative employees, so this is a repeat finding in the current year. This is the same for preparation of financial statements; it is not cost-effective for them to hire another employee who would be capable of preparing audit-ready financial statements so this will be a repeat finding again in the current year.

6. Was a management letter issued? If so, provide a summary below, including any recommendations and the management responses.

Yes. See Management letter for any findings and recommendations.

Audit Committee Communications

1. Identify any significant changes in accounting policies, any management conflicts of interest, any contingent liabilities, or any significant unusual transactions?

We noted no significant changes in accounting policies, no conflicts of interest, no contingent liabilities, and no significant unusual transactions.

2. Identify any significant accounting estimates, the process used by management to formulate the accounting estimates, and the basis for the auditor's conclusions regarding the reasonableness of those estimates?

The North Dakota State Fair Association estimates the depreciation of fixed assets. Management determines the useful life of the assets based on planned use, subtracts the estimated salvage value, and depreciates the remaining cost of the asset over the useful life. The auditor's conclusion of the reasonableness of the useful lives is based on the past history of similar assets used by the organization.

The North Dakota State Fair Association also estimates the allowance for uncollectible accounts based on the history of balance write-offs and the aging of accounts receivable in the current year, the auditor's conclusion is that the allowance for uncollectible accounts is reasonable.

3. Identify any significant audit adjustments?

No material audit adjustments in the current year.

4. Identify any disagreements with management, whether or not resolved to the auditor's satisfaction, relating to the financial accounting, reporting, or auditing matter that could be significant to the financial statements?

None.

5. Identify any serious difficulties encountered in performing the audit.

None.

6. Identify any major issues discussed with management prior to retention.

None.

7. Identify any management consultations with other accountants about auditing and accounting matters.

None.

8. Identify any high-risk information technology systems critical to operations based on the auditor's overall assessment of the importance of the system to the agency and its mission or whether any exceptions identified in the six audit report questions to be assessed by auditors are directly related to the operations of an information technology system.

None.

This report is intended solely for the information and use of the Legislative Audit and Fiscal Review Committee, management, and federal awarding agencies, and is not intended to be and should not be used by anyone other than these specified parties.

Bismarck, North Dakota

Ede Saelly LLP

November 4, 2010

