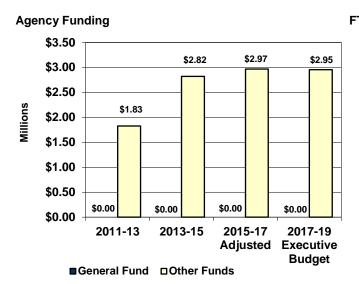
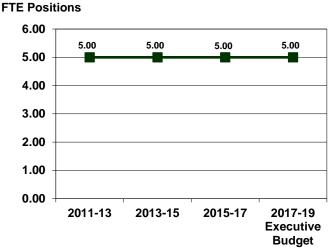
Department 140 - Office of Administrative Hearings Senate Bill Nos. 2017 and 2077

Executive Budget Comparison to Prior Biennium Appropriations

	FTE Positions	General Fund	Other Funds	Total
2017-19 Executive Budget	5.00	\$0	\$2,954,315	\$2,954,315
2015-17 Adjusted Legislative Appropriations	5.00	0	2,965,651	2,965,651
Increase (Decrease)	0.00	\$0	(\$11,336)	(\$11,336)





Executive Budget Comparison to Base Level

	General Fund	Other Funds	Total
2017-19 Executive Budget	\$0	\$2,954,315	\$2,954,315
2017-19 Base Level	0	2,951,611	2,951,611
Increase (Decrease)	\$0	\$2,704	\$2,704

Executive Budget Highlights

	General Fund	Other Funds	Total
1. Provides funding for state employee salary and benefit increases, of which \$5,101 is for salary increases and \$14,310 is for health insurance increases	\$0	\$19,411	\$19,411
2. Reduces funding for base payroll changes	\$0	(\$16,707)	(\$16,707)

Continuing Appropriations

Administrative hearings fund - North Dakota Century Code Section 54-57-07 - Appropriates funding received by the Office of Administrative Hearings for salaries, wages, benefits, operating expenses, and equipment for the purpose of providing requested administrative law judges to agencies, to any unit of local government in North Dakota, to any tribal government in North Dakota, or to the judicial branch.

Deficiency Appropriation

There are no deficiency appropriations for this agency.

Significant Audit Findings

At this time, there are no significant audit findings for this agency.

Major Related Legislation

At this time, no major legislation has been introduced affecting this agency.

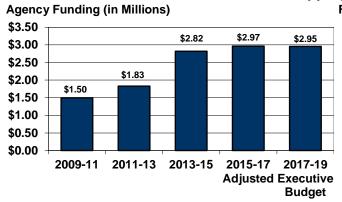
Office of Administrative Hearings - Budget No. 140 Senate Bill Nos. 2017 and 2077 Base Level Funding Changes


	Executive Budget Recommendation					
	FTE Position	General Fund	Other Funds	Total		
2017-19 Biennium Base Level	5.00	\$0	\$2,951,611	\$2,951,611		
2017-19 Ongoing Funding Changes						
Base payroll changes			(\$16,707)	(\$16,707)		
Salary increase			5,101	5,101		
Health insurance increase			14,310	14,310		
Total ongoing funding changes	0.00	\$0	\$2,704	\$2,704		
One-time funding items						
No one-time funding items				\$0		
Total one-time funding changes	0.00	\$0	\$0	\$0		
Total Changes to Base Level Funding	0.00	\$0	\$2,704	\$2,704		
2017-19 Total Funding	5.00	\$0	\$2,954,315	\$2,954,315		

Department 140 - Office of Administrative Hearings

Historical Appropriations Information

Total Other Funds Appropriations Since 2009-11





Total Other Funds Appropriations					
	2009-11	2011-13	2013-15	2015-17 Adjusted	2017-19 Executive Budget
Total other funds appropriations	\$1,498,712	\$1,827,199	\$2,818,896	\$2,965,651	\$2,954,315
Increase (decrease) from previous biennium	N/A	\$328,487	\$991,697	\$146,755	(\$11,336)
Percentage increase (decrease) from previous biennium	N/A	21.9%	54.3%	5.2%	(0.4%)
Cumulative percentage increase (decrease) from 2009-11 biennium	N/A	21.9%	88.1%	97.9%	97.1%

Major Increases (Decreases) in Total Other Funds Appropriations

2011-13 Biennium

Added funding for increased professional services due to increased caseload	\$239,300
2. Added funding for rent increase	\$17,600

2013-15 Biennium

Added funding for increased professional fees due to increased caseload \$900,006

2015-17 Biennium

Added funding for increased salaries and wages \$38,110
Added funding for Information Technology Department desktop support services \$17,600

2017-19 Biennium (Executive Budget Recommendation)

1. No major changes recommended for this agency