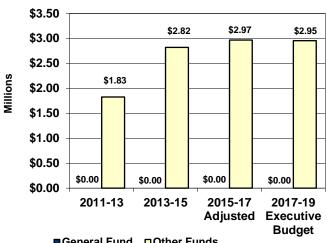
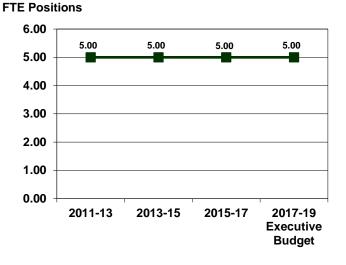
Department 140 - Office of Administrative Hearings Senate Bill No. 2017

| | FTE Positions | General Fund | Other Funds | Total |
|---|---------------|--------------|-------------|-------------|
| 2017-19 Dalrymple Executive Budget | 5.00 | \$0 | \$2,954,315 | \$2,954,315 |
| 2015-17 Adjusted Legislative Appropriations | 5.00 | 0 | 2,965,651 | 2,965,651 |
| Increase (Decrease) | 0.00 | \$0 | (\$11,336) | (\$11,336) |

Dalrymple Executive Budget Comparison to Prior Biennium Appropriations

Agency Funding





■General Fund □Other Funds

Dalrymple Executive Budget Comparison to Base Level

| | General Fund | Other Funds | Total |
|------------------------------------|--------------|-------------|-------------|
| 2017-19 Dalrymple Executive Budget | \$0 | \$2,954,315 | \$2,954,315 |
| 2017-19 Base Level | 0 | 2,951,611 | 2,951,611 |
| Increase (Decrease) | \$0 | \$2,704 | \$2,704 |

First House Action

Attached is a comparison worksheet detailing first house changes to base level funding and the executive budget.

Dalrymple and Burgum Executive Budget Highlights (With First House Changes in Bold)

| Provides funding for state employee salary and benefit increases, of which \$5,101 is for salary increases and \$14,310 is for health insurance increases. (The Burgum budget removed funding for salary increases and provided for employees to pay for a portion of health insurance.) The Senate removed funding for the salary increases. | General Fund \$0 | Other Funds \$19,411 | Total \$19,411 |
|---|---------------------|-------------------------|--------------------------|
| 2. Reduces funding for base payroll changes | \$0 | (\$16,707) | (\$16,707) |
| 3. The Burgum budget reduced special fund appropriations by 1 percent | \$0 | (\$29,543) | (\$29,543) |

Continuing Appropriations

Administrative hearings fund - North Dakota Century Code Section 54-57-07 - Appropriates funding received by the Office of Administrative Hearings for salaries, wages, benefits, operating expenses, and equipment for the purpose of providing requested administrative law judges to agencies, to any unit of local government in North Dakota, to any tribal government in North Dakota, or to the judicial branch.

Deficiency Appropriation

There are no deficiency appropriations for this agency.

Significant Audit Findings

At this time, there are no significant audit findings for this agency.

Major Related Legislation

House Bill No. 1174 - Relating to liability for false medical assistance claims. Allows for the Attorney General to pursue claims through administrative proceedings to determine a civil penalty.

House Bill No. 1328 - Provides guidance regarding the venue of administrative hearings relating to the 24/7 sobriety program.

House Bill No. 1336 - Relating to administrative hearings regarding environmental or health safety audits.

Office of Administrative Hearings - Budget No. 140 Senate Bill No. 2017 Base Level Funding Changes

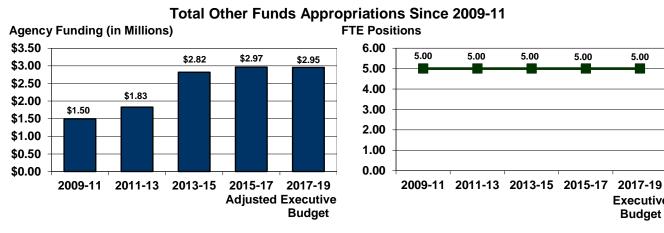
| | Burgum Executive Budget Recommendation (Changes to Dalrymple Budget in Bold) | | | Senate Version | | | | |
|--|---|-----------------|---|---|-----------------|-----------------|---------------------------|--------------------------------|
| | FTE Position | General Fund | Other Funds | Total | FTE Position | General Fund | Other Funds | Total |
| 2017-19 Biennium Base Level | 5.00 | \$0 | \$2,951,611 | \$2,951,611 | 5.00 | \$0 | \$2,951,611 | \$2,951,611 |
| 2017-19 Ongoing Funding Changes Base payroll changes Salary increase | | | (\$16,707) | (\$16,707) 0 | | | (\$16,707) | (\$16,707) 0 |
| Health insurance increase Employee portion of health insurance Reduce appropriation by 1 percent | | | 14,310 (7,496) (29,543) | 14,310 (7,496) (29,543) | | | 14,310 (29,543) | 14,310 <i>0</i> (29,543) |
| Total ongoing funding changes | 0.00 | \$0 | (\$39,436) | (\$39,436) | 0.00 | \$0 | (\$31,940) | (\$31,940) |
| One-time funding items No one-time funding items | | | | \$0 | | | | \$0 |
| Total one-time funding changes | 0.00 | \$0 | \$0 | \$0 | 0.00 | \$0 | \$0 | \$0 |
| Total Changes to Base Level Funding | 0.00 | \$0 | (\$39,436) | (\$39,436) | 0.00 | \$0 | (\$31,940) | (\$31,940) |
| 2017-19 Total Funding | 5.00 | \$0 | \$2,912,175 | \$2,912,175 | 5.00 | \$0 | \$2,919,671 | \$2,919,671 |

5.00

Executive

Budget

Department 140 - Office of Administrative Hearings



Historical Appropriations Information

| Total Other Funds Appropriations | | | | | | | |
|---|-------------|-------------|-------------|---------------------|---|--|--|
| | 2009-11 | 2011-13 | 2013-15 | 2015-17 Adjusted | 2017-19 Dalrymple Executive Budget | | |
| Total other funds appropriations | \$1,498,712 | \$1,827,199 | \$2,818,896 | \$2,965,651 | \$2,954,315 | | |
| Increase (decrease) from previous biennium | N/A | \$328,487 | \$991,697 | \$146,755 | (\$11,336) | | |
| Percentage increase (decrease) from previous biennium | N/A | 21.9% | 54.3% | 5.2% | (0.4%) | | |
| Cumulative percentage increase (decrease) from 2009-11 biennium | N/A | 21.9% | 88.1% | 97.9% | 97.1% | | |

Major Increases (Decreases) in Total Other Funds Appropriations

2011-13 Biennium

| 1. Added funding for increased professional services due to increased caseload | \$239,300 |
|---|------------|
| 2. Added funding for rent increase | \$17,600 |
| 2013-15 Biennium | |
| 1. Added funding for increased professional fees due to increased caseload | \$900,006 |
| 2015-17 Biennium | |
| 1. Added funding for increased salaries and wages | \$38,110 |
| 2. Added funding for Information Technology Department desktop support services | \$17,600 |
| 2017-19 Biennium (Dalrymple and Burgum Executive Budget Recommendations) | |
| 1. The Burgum budget reduced special fund appropriations by 1 percent | (\$29,543) |